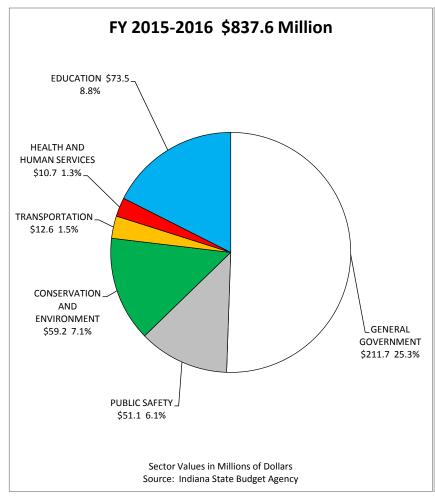
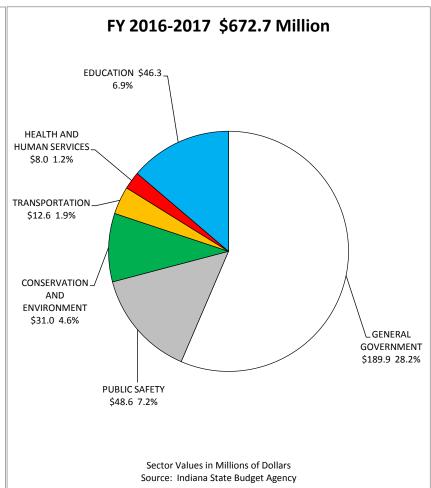
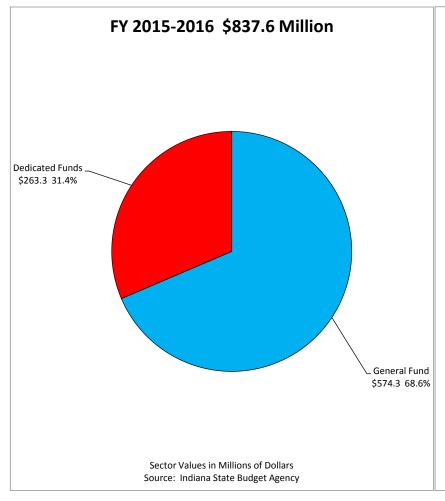


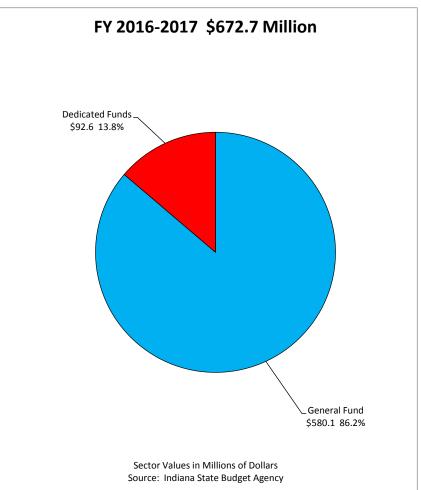
CONSTRUCTION APPROPRIATIONS BY SUB-DIVISION SHARE 2015-2017 BIENNIUM \$1,510.3 Million





CONSTRUCTION APPROPRIATIONS BY FUND TYPE 2015-2017 BIENNIUM \$1,510.3 Million





	State Agency	Appropriations		
Fund	Appropriation Name	FY 2015-2016	FY 2016-2017	
CONSTRU	CTION			
GENERAL	GOVERNMENT			
State Budg	et Agency			
	State Budget Agency			
	Gen-1000-19607-2015 GF - Gen Gov Construct	0	4,000,000	
C2600-057	State Budget Agency - Leases			
	Gen-1000-19614-2015 GF - Leases Construct	139,179,010	138,779,437	
State Budge	et Agency Totals			
	General Fund	139,179,010	142,779,437	
Departmen	t of Administration			
C0610-061	Department of Administration			
	Gen-1000-19607-2015 GF - Gen Gov Construct	15,346,936	12,095,158	
	Ded-3260-70323-State Police Building Commission Fund	2,000,000	2,000,000	
	Ded-5630-56303-State Bicentennial Capital Account	29,500,000	0	
	Total	46,846,936	14,095,158	
C0640-061	Department of Administration - Leases			
	Gen-1000-19614-2015 GF - Leases Construct	0	10,934,000	
	Ded-6330-30403-Tobacco Master Settlement Agreement Fund	12,352,942	12,299,491	
,	Total	12,352,942	23,233,491	
Department	of Administration Totals			
	General Fund	15,346,936	23,029,158	
	Dedicated Funds	43,852,942	14,299,491	
	Total	59,199,878	37,328,649	
Indiana Sta	te Fair			
C8780-878	Indiana State Fair			
	Gen-1000-19607-2015 GF - Gen Gov Construct	2,000,000	2,000,000	
Secretary of	of State			
C0400-040	Secretary of State			
	Gen-1000-19607-2015 GF - Gen Gov Construct	5,100,000	1,500,000	
	Ded-1000-56403-Securities Division Enforcement Account (IC 2	1,250,000	1,250,000	
	Total	6,350,000	2,750,000	

	State Agency	Appropriations		
Fund	Appropriation Name	FY 2015-2016	FY 2016-2017	
Indiana Off	ice of Technology			
	Indiana Office of Technology			
	Gen-1000-19607-2015 GF - Gen Gov Construct	5,000,000	5,000,000	
GENERAL	GOVERNMENT TOTALS			
	General Fund	166,625,946	174,308,595	
	Dedicated Funds	45,102,942	15,549,491	
	Total	211,728,888	189,858,086	
PUBLIC SA	FETY			
Adjutant Ge	eneral			
C1100-110	Adjutant General			
	Gen-1000-19608-2015 GF - Public Safety Constr	2,062,500	2,062,501	
State Police	9			
C1000-100	Indiana State Police			
	Ded-3260-70323-State Police Building Commission Fund	1,629,499	1,133,499	
Forensic La	ab			
C1010-100	Forensic Lab			
	Gen-1000-19608-2015 GF - Public Safety Constr	1,293,720	1,293,720	
Law Enforce	ement Training Board			
C1030-103	Law Enforcement Training Board			
	Ded-3290-70413-Law Enforcement Academy Building Fund	488,039	248,039	
Departmen	t of Correction			
C6980-061	Department of Administration - Correction Leases			
	Gen-1000-19614-2015 GF - Leases Construct	29,094,051	28,473,513	
C6150-615	Department of Correction			
	Gen-1000-19609-2015 GF - DOC Construction	50,000	50,000	
	Ded-3800-70505-Postwar Construction Fund	0	450,000	
	Total	50,000	500,000	
C6200-620	State Prison			
	Gen-1000-19609-2015 GF - DOC Construction	550,000	550,000	
	Ded-3800-70505-Postwar Construction Fund	85,000	397,000	
	Total	635,000	947,000	

	State Agency Ap		ns
Fund	Appropriation Name	FY 2015-2016	FY 2016-2017
C6300-630	Pendleton Correctional Facility		
	Gen-1000-19609-2015 GF - DOC Construction	650,000	650,000
	Ded-3800-70505-Postwar Construction Fund	0	771,558
	Total	650,000	1,421,558
C6350-635	Correctional Industrial Facility		
	Gen-1000-19609-2015 GF - DOC Construction	300,000	300,000
	Ded-3800-70505-Postwar Construction Fund	0	150,000
	Total	300,000	450,000
C6400-640	Women's Prison		
	Gen-1000-19609-2015 GF - DOC Construction	180,000	180,000
	Ded-3800-70505-Postwar Construction Fund	675,000	700,000
	Total	855,000	880,000
C6500-650	Putnamville Correctional Facility		
	Gen-1000-19609-2015 GF - DOC Construction	400,000	400,000
	Ded-3800-70505-Postwar Construction Fund	1,683,000	92,500
	Total	2,083,000	492,500
C6650-665	Wabash Valley Correctional Facility		
	Gen-1000-19609-2015 GF - DOC Construction	263,677	263,677
	Ded-3800-70505-Postwar Construction Fund	745,805	696,442
	Total	1,009,482	960,119
C6600-660	Indianapolis Re-Entry Education Facility		
	Gen-1000-19609-2015 GF - DOC Construction	180,000	180,000
	Ded-3800-70505-Postwar Construction Fund	0	150,000
	Total	180,000	330,000
C6750-675	Branchville Correctional Facility		
	Gen-1000-19609-2015 GF - DOC Construction	180,000	180,000
	Ded-3800-70505-Postwar Construction Fund	760,000	0
•	Total	940,000	180,000
C6800-680	Westville Correctional Facility		
	Gen-1000-19609-2015 GF - DOC Construction	520,000	520,000
	Ded-3800-70505-Postwar Construction Fund	1,770,000	2,458,463
	Total	2,290,000	2,978,463
C6850-685	Rockville Correctional Facility		
	Gen-1000-19609-2015 GF - DOC Construction	250,000	250,000
	Ded-3800-70505-Postwar Construction Fund	1,113,720	2,313,720
	Total	1,363,720	2,563,720

	State Agency		Appropriations		
Fund	Appropriation Name	FY 2015-2016	FY 2016-2017		
C6900-690	Plainfield Correctional Facility				
	Gen-1000-19609-2015 GF - DOC Construction	475,000	475,000		
	Ded-3800-70505-Postwar Construction Fund	1,987,000	550,000		
	Total	2,462,000	1,025,000		
C6950-695	Reception and Diagnostic Center				
	Gen-1000-19609-2015 GF - DOC Construction	105,000	105,000		
	Ded-3800-70505-Postwar Construction Fund	0	200,000		
	Total	105,000	305,000		
C6180-618	Miami Correctional Facility				
	Gen-1000-19609-2015 GF - DOC Construction	450,000	450,000		
	Ded-3800-70505-Postwar Construction Fund	1,073,560	0		
	Total	1,523,560	450,000		
C6450-645	New Castle Correctional Facility				
	Gen-1000-19609-2015 GF - DOC Construction	50,000	50,000		
C6140-614	Chain O' Lakes Correctional Facility				
	Gen-1000-19609-2015 GF - DOC Construction	45,000	45,000		
C6970-697	Edinburgh Correctional Facility				
	Gen-1000-19609-2015 GF - DOC Construction	40,000	40,000		
C6670-667	Madison Correctional Facility				
	Gen-1000-19609-2015 GF - DOC Construction	157,500	157,500		
	Ded-3800-70505-Postwar Construction Fund	200,000	0		
	Total	357,500	157,500		
C6070-607	Henryville Correctional Facility				
	Gen-1000-19609-2015 GF - DOC Construction	25,000	25,000		
C6550-655	Pendleton Juvenile Correctional Facility				
	Gen-1000-19609-2015 GF - DOC Construction	150,000	150,000		
	Ded-3800-70505-Postwar Construction Fund	1,096,128	1,096,128		
	Total	1,246,128	1,246,128		
C6610-661	Camp Summit Correctional Facility				
	Gen-1000-19609-2015 GF - DOC Construction	40,000	40,000		
C6720-672	Madison Juvenile Correctional Facility				
	Gen-1000-19609-2015 GF - DOC Construction	217,500	217,500		
C6160-616	North Central Juvenile Correctional Facility				
	Gen-1000-19609-2015 GF - DOC Construction	60,000	60,000		
Department	of Correction Totals				
	General Fund	34,432,728	33,812,190		
	Dedicated Funds	11,189,213	10,025,811		
	Total	45,621,941	43,838,001		

State Agency	Appropriatio	ns
Fund Appropriation Name	FY 2015-2016	FY 2016-2017
DUDLIC CAFFTY TOTAL C		
PUBLIC SAFETY TOTALS General Fund	37,788,948	37,168,411
Dedicated Funds Total	13,306,751 51,095,699	11,407,349 48,575,760
CONSERVATION AND ENVIRONMENT		
Department of Natural Resources		
C3000-300 Department of Natural Resources - General Administration		
Gen-1000-19610-2015 GF - Cons & Envir Constr	1,181,125	1,181,125
C3020-300 Fish and Wildlife		
Gen-1000-19610-2015 GF - Cons & Envir Constr	1,998,379	1,998,379
C3090-300 Forestry	, ,	, ,
Gen-1000-19610-2015 GF - Cons & Envir Constr	2,103,500	2,103,500
C3160-300 Nature Preserves	,,	,,
Gen-1000-19610-2015 GF - Cons & Envir Constr	672,357	672,357
C3070-300 Outdoor Recreation	,,,,,,	,,,,,
Gen-1000-19610-2015 GF - Cons & Envir Constr	130,000	130,000
C3030-300 State Parks and Reservoir Management		
Gen-1000-19610-2015 GF - Cons & Envir Constr	9,619,506	9,619,506
Ded-3980-42103-Cigarette Tax Fund	1,800,000	1,800,000
Ded-5630-56303-State Bicentennial Capital Account	24,000,000	0
Total	35,419,506	11,419,506
C3060-300 Division of Water		
Gen-1000-19610-2015 GF - Cons & Envir Constr	10,114,250	10,114,250
C3010-300 Enforcement		
Gen-1000-19610-2015 GF - Cons & Envir Constr	789,000	789,000
C3290-300 Entomology		
Gen-1000-19610-2015 GF - Cons & Envir Constr	137,500	137,500
Department of Natural Resources Totals		
General Fund	26,745,617	26,745,617
Dedicated Funds	25,800,000	1,800,000
Total	52,545,617	28,545,617
Other Natural Resources		
C3150-315 War Memorials Commission		
Gen-1000-19610-2015 GF - Cons & Envir Constr	2,067,000	1,067,000
C3220-322 Kankakee River Basin Commission		
Ded-3880-30303-Build Indiana Fund	300,000	300,000

	State Agency	Appropriations		
Fund	Appropriation Name	FY 2015-2016	FY 2016-2017	
C0303-303	Indiana State Museum and Historic Sites Corporation			
	Gen-1000-19610-2015 GF - Cons & Envir Constr	4,247,197	1,084,570	
Other Natur	al Resources Totals			
	General Fund	6,314,197	2,151,570	
	Dedicated Funds	300,000	300,000	
	Total	6,614,197	2,451,570	
CONSERV	ATION AND ENVIRONMENT TOTALS			
	General Fund	33,059,814	28,897,187	
	Dedicated Funds	26,100,000	2,100,000	
	Total	59,159,814	30,997,187	
TRANSPO	RTATION			
Departmen	t of Transportation			
C8000-800	Department of Transportation - Buildings and Grounds			
	Ded-4000-30503-State Highway Fund	10,620,000	10,620,000	
Airport Dev	elopment			
C8020-800	Airport Development			
	Ded-3880-30303-Build Indiana Fund	2,000,000	2,000,000	
	RTATION TOTALS			
	Dedicated Funds	12,620,000	12,620,000	
HEALTH AI	ND HUMAN SERVICES			
Family and	Social Services Administration			
C4150-415	Evansville Psychiatric Children's Center			
	Gen-1000-19611-2015 GF - HHS Construct	33,000	33,000	
	Ded-3800-70506-Postwar Construction Fund	206,168	93,300	
	Total	239,168	126,300	
C4250-425	Evansville State Hospital			
	Gen-1000-19611-2015 GF - HHS Construct	391,962	391,962	
	Ded-3800-70506-Postwar Construction Fund	250,000	428,400	
	Total	641,962	820,362	
C4300-430	Madison State Hospital			
	Gen-1000-19611-2015 GF - HHS Construct	464,104	464,104	
	Ded-3800-70506-Postwar Construction Fund	280,000	406,400	
	Total	744,104	870,504	

	State Agency	Appropriations	
Fund	Appropriation Name	FY 2015-2016	FY 2016-2017
C4350-435	Logansport State Hospital		
	Gen-1000-19611-2015 GF - HHS Construct	431,572	431,572
	Ded-3800-70506-Postwar Construction Fund	736,750	95,000
	Total	1,168,322	526,572
C4400-440	Richmond State Hospital		
	Gen-1000-19611-2015 GF - HHS Construct	550,000	550,000
	Ded-3800-70506-Postwar Construction Fund	1,084,600	85,000
	Total	1,634,600	635,000
C4500-450	Larue Carter Memorial Hospital		
	Gen-1000-19611-2015 GF - HHS Construct	916,559	916,559
	Ded-3800-70506-Postwar Construction Fund	615,000	1,050,000
	Total	1,531,559	1,966,559
Family and	Social Services Administration Totals		
	General Fund	2,787,197	2,787,197
	Dedicated Funds	3,172,518	2,158,100
	Total	5,959,715	4,945,297
Public Heal	ith		
Special Ins	titutions		
C5500-550	School for the Blind and Visually Impaired		
	Gen-1000-19612-2015 GF - Deaf & Blind Const	282,857	282,857
	Ded-3800-70507-Postwar Construction Fund	1,380,000	1,055,000
	Total	1,662,857	1,337,857
C5600-560	School for the Deaf		
	Gen-1000-19612-2015 GF - Deaf & Blind Const	282,857	282,857
	Ded-3800-70507-Postwar Construction Fund	1,817,000	575,000
	Total	2,099,857	857,857
C5700-570	Indiana Veterans' Home		
	Ded-3950-70723-Veterans' Home Building Fund	950,000	850,000
Public Heal	th Totals		
	General Fund	565,714	565,714
	Dedicated Funds	4,147,000	2,480,000
	Total	4,712,714	3,045,714

	State Agency	Appropriations		
Fund	Appropriation Name	FY 2015-2016	FY 2016-2017	
HEALTH AN	ID HUMAN SERVICES TOTALS			
	General Fund	3,352,911	3,352,911	
	Dedicated Funds	7,319,518	4,638,100	
	Total	10,672,429	7,991,011	
EDUCATIO	N			
Higher Edu	cation			
C7500-750	Indiana University - Repair and Rehabilitation			
	Gen-1000-19613-2015 GF - Education Constr	12,343,655	12,343,655	
C7501-750	Indiana University - Cash Capital Projects			
	Gen-1000-19613-2015 GF - Education Constr	6,250,000	6,250,000	
	Ded-6330-30473-Tobacco Master Settlement Agreement Fund	25,200,000	0	
	Total	31,450,000	6,250,000	
C7600-760	Purdue University - Repair and Rehabilitation			
	Gen-1000-19613-2015 GF - Education Constr	10,567,440	10,567,440	
C7601-760	Purdue University - Cash Capital Projects			
	Gen-1000-19613-2015 GF - Education Constr	7,450,000	7,450,000	
C7700-770	Indiana State University - Repair and Rehabilitation			
	Gen-1000-19613-2015 GF - Education Constr	1,383,082	1,383,082	
C7750-775	University of Southern Indiana - Repair and Rehabilitation			
	Gen-1000-19613-2015 GF - Education Constr	998,750	998,750	
C7800-780	Ball State University - Repair and Rehabilitation			
	Gen-1000-19613-2015 GF - Education Constr	2,647,493	2,647,493	
C7900-790	Vincennes University - Repair and Rehabilitation			
	Gen-1000-19613-2015 GF - Education Constr	882,547	882,547	
C7901-790	Vincennes University - Cash Capital Projects			
	Gen-1000-19613-2015 GF - Education Constr	750,000	750,000	
	Ded-6310-51003-Mine Subsidence Insurance Fund (IC 27-7-9-	2,000,000	0	
	Total	2,750,000	750,000	
C7100-710	Ivy Tech Community College - Repair and Rehabilitation			
	Gen-1000-19613-2015 GF - Education Constr	3,047,198	3,047,198	
Higher Educ	cation Totals			
	General Fund	46,320,165	46,320,165	
	Dedicated Funds	27,200,000	0	
	Total	73,520,165	46,320,165	

State Agency		Appropriations		
Fund	Appropriation Name	FY 2015-2016	FY 2016-2017	
EDUCATION TO	DTALS			
Ge	eneral Fund	46,320,165	46,320,165	
De	edicated Funds	27,200,000	0	
1	Fotal State	73,520,165	46,320,165	
CONSTRUCTIO	ON AND REHABILITATION TOTALS			
Ge	eneral Fund	287,147,784	290,047,269	
De	edicated Funds	131,649,211	46,314,940	
1	Total Total	418,796,995	336,362,209	

Version: Passed

State Agency		Appropriations		
Fund	Appropriation Name	FY 2015-2016	FY 2016-2017	
(This page inter	ntionally left blank.)			

<u>Fund</u>		FY 2015-2016	FY 2016-2017	Biennial Appropriation
2015 GF - Gen Gov Construct	GF	27,446,936	24,595,158	52,042,094
2015 GF - Public Safety Constr	GF	3,356,220	3,356,221	6,712,441
2015 GF - DOC Construction	GF	5,338,677	5,338,677	10,677,354
2015 GF - Cons & Envir Constr	GF	33,059,814	28,897,187	61,957,001
2015 GF - HHS Construct	GF	2,787,197	2,787,197	5,574,394
2015 GF - Deaf & Blind Const	GF	565,714	565,714	1,131,428
2015 GF - Education Constr	GF	46,320,165	46,320,165	92,640,330
2015 GF - Leases Construct	GF	168,273,061	178,186,950	346,460,011
Total General Fund		287,147,784	290,047,269	577,195,053
2015 Build IN Fund Construct	BIF	2,300,000	2,300,000	4,600,000
2015 Regional Health Care Construction	RHF	12,352,942	12,299,491	24,652,433
2015 Tobacco Settlement Construction	TMSF	25,200,000	-	25,200,000
2015 St Hwy Fnd Construct	SHF	10,620,000	10,620,000	21,240,000
2015 Cig Tax Fund Construct	CTF	1,800,000	1,800,000	3,600,000
Mine Subsidence Insurance Fund	MSIF	2,000,000	-	2,000,000
State Bicentennial Capital Account	SBCA	53,500,000	-	53,500,000
Securities Division Enforcement Account (IC 23-19-6-1)	SDEA	1,250,000	1,250,000	2,500,000
2015 St Pol Bldg Fnd Constr	SPF	3,629,499	3,133,499	6,762,998
2015 Law Enforce Train Constr	LETF	488,039	248,039	736,078
2015 PW - DOC Construction	PWCF	11,189,213	10,025,811	21,215,024
2015 PW - HHS Construction	PWCF	3,172,518	2,158,100	5,330,618
2015 PW - Deaf & Blind Constr	PWCF	3,197,000	1,630,000	4,827,000
2015 Vets Home Construct	VHG	950,000	850,000	1,800,000
Total Dedicated Funds		131,649,211	46,314,940	177,964,151
GRAND TOTAL		418,796,995	336,362,209	755,159,204

Agency/Facility	Fund	FY 2015-2016	FY 2016-2017	Biennial Appropriation
Department of Administration	GF	4,344,167	4,344,167	8,688,334
Indiana State Police	SPF	633,499	633,499	1,266,998
Law Enforcement Training Board	LETF	173,039	173,039	346,078
Adjutant General	GF	328,687	328,687	657,374
Henryville Correctional Facility	GF	25,000	25,000	50,000
Chain O' Lakes Correctional Facility	GF	45,000	45,000	90,000
Department of Correction	GF	50,000	50,000	100,000
North Central Juvenile Correctional Facility	GF	60,000	60,000	120,000
Miami Correctional Facility	GF	450,000	450,000	900,000
State Prison	GF	550,000	550,000	1,100,000
Pendleton Correctional Facility	GF	650,000	650,000	1,300,000
Correctional Industrial Facility	GF	300,000	300,000	600,000
Women's Prison	GF	180,000	180,000	360,000
New Castle Correctional Facility	GF	50,000	50,000	100,000
Putnamville Correctional Facility	GF	400,000	400,000	800,000
Pendleton Juvenile Correctional Facility	GF	150,000	150,000	300,000
Indianapolis Re-Entry Education Facility	GF	180,000	180,000	360,000
Camp Summit Correctional Facility	GF	40,000	40,000	80,000
Wabash Valley Correctional Facility	GF	263,677	263,677	527,354
Madison Correctional Facility	GF	157,500	157,500	315,000
Madison Juvenile Correctional Facility	GF	217,500	217,500	435,000
Branchville Correctional Facility	GF	180,000	180,000	360,000
Westville Correctional Facility	GF	520,000	520,000	1,040,000
Rockville Correctional Facility	GF	250,000	250,000	500,000
Plainfield Correctional Facility	GF	475,000	475,000	950,000
Reception and Diagnostic Center	GF	105,000	105,000	210,000
Edinburgh Correctional Facility	GF	40,000	40,000	80,000
Department of Natural Resources - General Administration	GF	150,000	150,000	300,000
Enforcement	GF	294,000	294,000	588,000
Fish and Wildlife	GF	1,550,004	1,550,004	3,100,008
State Parks and Reservoir Management	GF	1,582,675	1,582,675	3,165,350
State Parks and Reservoir Management	CTF	1,800,000	1,800,000	3,600,000
Division of Water	GF	80,000	80,000	160,000
Outdoor Recreation	GF	30,000	30,000	60,000
Forestry	GF	1,425,000	1,425,000	2,850,000
Nature Preserves	GF	317,775	317,775	635,550
Indiana State Museum and Historic Sites Corporation	GF	1,197,197	1,076,570	2,273,767
War Memorials Commission	GF	617,000	617,000	1,234,000
Department of Transportation - Buildings and Grounds	SHF	2,555,000	1,895,000	4,450,000
Evansville Psychiatric Children's Center	GF	33,000	33,000	66,000
Evansville State Hospital	GF	391,962	391,962	783,924
Madison State Hospital	GF	464,104	464,104	928,208
Logansport State Hospital	GF	431,572	431,572	863,144
Richmond State Hospital	GF	550,000	550,000	1,100,000
Larue Carter Memorial Hospital	GF	916,559	916,559	1,833,118
School for the Blind and Visually Impaired	GF	282,857	282,857	565,714
School for the Deaf	GF	282,857	282,857 282,857	565,714 565,714
Indiana Veterans' Home	VHG	750,000	750,000	1,500,000
Total	VIIG	26,519,631	25,739,004	52,258,635
i otal		20,313,031	20,733,004	52,250,055

	Type	on Name Project Title	Fund	FY 2015-2016	FY 2016-2017	Biennial Appropriation
057	AL GOVERNI	•				- ' ' '
	State Budge					
057	Project	Indiana Motorsports Commission	GF	-	4,000,000	4,000,00
	State Budge	et Agency - Leases				
	Lease	Airport Facilities Leases	GF	20,305,894	19,830,394	40,136,28
	Lease	Aviation Technology Center	GF	1,146,016	1,139,616	2,285,63
	Lease	Convention Center Lease Rental	GF	24,128,265	24,339,813	48,468,07
	Lease	Stadium Lease Rental	GF	83,335,647	83,208,376	166,544,02
	Lease	State Fair Lease Rental	GF	4,263,188	4,261,238	8,524,42
	Lease	Northwest Indiana Regional Development Auth.	GF	6,000,000	6,000,000	12,000,00
-	Lease	Northwest Indiana Regional Development Auth.	Total	139,179,010	138,779,437	277,958,44
061	Department	of Administration				
	PM	Preventive Maintenance	GF	4,344,167	4,344,167	8,688,33
	R&R	Mod. to Robert D Orr Plaza and Senate Ave.	GF	4,300,000	-	4,300,00
	R&R	Security Doors - Various Locations	GF	873,000	345,000	1,218,00
	R&R	JCI Controllers - State House	GF	073,000	97,256	97,25
				-		
	R&R	Masonry Restoration - State House	GF	-	1,800,000	1,800,00
	R&R	Repair West Stairway - State House	GF	-	136,400	136,40
	R&R	Concrete & Sidewalk Work - North Parking Lot	GF	200,000	-	200,00
	R&R	Lower Level Floor Repairs - State House	GF	161,250	166,087	327,33
	R&R	R&R Projects - Governor's Residence	GF	95,700	4,000	99,70
	R&R	R&R Projects - State House	GF	257,075	153,200	410,27
	R&R	R&R projects – IGCN/IGCS	GF	45,800	27,500	73,30
	R&R	Recoat Roof - State Library	GF	-	110,000	110,00
	R&R	Landing, Steps, ADA Ramp - State Library	GF	170,000	-	170,00
	R&R	R&R projects - State Library	GF	25,000	55,200	80,20
	R&R	R&R projects - McCarty Street Warehouse	GF	35,000	60,000	95,00
	R&R	R&R projects - 30th Street Warehouse	GF	185,180	141,584	326,76
		· ·			•	
	R&R	General R&R - Parking Garages	GF	1,347,324	1,347,324	2,694,64
	R&R	General R&R - Indiana Government Center North	GF	2,013,720	2,013,720	4,027,44
	R&R	General R&R - Indiana Government Center South	GF	1,293,720	1,293,720	2,587,44
	Project	Bicentennial Plaza	SBCA	2,000,000	-	2,000,00
	Project	Education Center for Bicentennial Legacy project	SBCA	2,500,000	-	2,500,00
	Project	State Archives New Facility	SBCA	25,000,000	-	25,000,00
	Project	State Police Fleet	SPF	2,000,000	2,000,000	4,000,00
	•		GF	15,346,936	12,095,158	27,442,09
			SBCA	29,500,000	-	29,500,00
			SPF	2,000,000	2,000,000	4,000,00
			Total	46,846,936	14,095,158	60,942,09
061	Department	of Administration - Leases				
00.	Lease	Evansville State Hospital Capital Lease	RHF	3,879,381	3,830,130	7,709,51
	Lease	Southeast Regional Treatment Facility Capital Lease	RHF	5,406,945	5,401,445	10,808,39
	Lease	Logansport State Hospital Capital Lease	RHF	3,066,616	3,067,916	6,134,53
		-		3,000,010		
	Lease	LaRue Carter Hospital Capital Lease	GF	-	10,934,000	10,934,00
			GF	-	10,934,000	10,934,00
			RHF Total	12,352,942 12,352,942	12,299,491 23,233,491	24,652,43 35,586,43
070				, ,	, ,	, ,
878	Indiana Stat R&R	е ғаіг General R & R	GF	2,000,000	2,000,000	4,000,00
				, ,	, ,	, ,
040	Secretary of Project	State Business One Stop	GF	5,100,000	1,500,000	6,600,00
	Project	Business One Stop	SDEA	1,250,000	1,250,000	2,500,00
	1 10,000	business one dieb	Total	6,350,000	2,750,000	9,100,00
	Indiana Offic	ce of Technology				
067	Project	Operational Technology Enhancements	GF	5,000,000	5,000,000	10,000,00
067						
		MENT TOTAL	05	100 005 040	474 000 505	040 004 5
		MENT TOTAL	GF	166,625,946	174,308,595	
		MENT TOTAL	SBCA	29,500,000	-	29,500,00
		MENT TOTAL	SBCA SPF	29,500,000 2,000,000	2,000,000	340,934,54 29,500,00 4,000,00
		MENT TOTAL	SBCA SPF RHF	29,500,000 2,000,000 12,352,942	- 2,000,000 12,299,491	29,500,00 4,000,00 24,652,43
		MENT TOTAL	SBCA SPF	29,500,000 2,000,000	2,000,000	29,500,00

Agn	Appropriation Type	on Name Project Title	Fund	FY 2015-2016	FY 2016-2017	Biennial Appropriation
BLIC S	SAFETY					
110	Adjutant Ge	eneral				
	PM	Preventive Maintenance	GF	328,687	328,687	657,3
	R&R	Martinsville Roof Replacement	GF	159,500	-	159,50
	R&R	Shelbyville Armory Roof Replacement	GF	330,000	-	330,00
	R&R	Elkhart Armory Roof Replacement	GF	135,500	-	135,50
	R&R	Upgrade Female Restrooms/Showers	GF	125,000	125,000	250,00
	R&R	Monticello Armory Roof Replacement	GF	119,243	· -	119,24
	R&R	Winchester Armory Roof Replacement	GF	149,818	_	149,8
	R&R	Michigan City Armory Boiler Replacement	GF	-	137,588	137,58
	R&R	Greenfield Armory Steam Tunnel Pipe Replace.	GF	_	82,553	82,5
	R&R	Crawfordsville Armory Flat Roof Replacement	GF	_	102,732	102,7
	R&R	· · · · · · · · · · · · · · · · · · ·	GF	-		
		Washington Motor Vehicle Storage Building Roof		-	102,732	102,7
	R&R	Connersville Motor Vehicle Storage Building Roof	GF	-	91,725	91,7
	R&R	North Vernon Motor Vehicle Storage Building Roof	GF	-	107,013	107,0
	R&R	Greenfield Motor Vehicle Storage Building Roof	GF	-	91,725	91,7
	R&R	Winchester Motor Vehicle Storage Building Roof	GF	-	152,875	152,8
	R&R	Miscellaneous Roof Repairs	GF	267,500	267,500	535,0
	R&R	Miscellaneous Boiler/HVAC Repairs	GF	100,000	115,371	215,3
	R&R	Miscellaneous Electrical Repairs	GF	118,000	118,000	236,0
	R&R	Misc. Door/Overhead Door Replacement/Repair	GF	90,000	90,000	180,0
	R&R	Miscellaneous Window Replacement/Repair	GF	90,000	90,000	180,0
	R&R	Miscellaneous Plumbing Repairs	GF	49,252	59,000	108,2
	rtart	Miccollanoodo Francising Ropano	Total	2,062,500	2,062,501	4,125,0
100	Indiana Sta	te Police Preventive Maintenance	SPF	633,499	633,499	1,266,9
	R&R	HVAC Rehabilitation – Various Districts	SPF	500,000	500,000	
					500,000	1,000,0
	R&R	Parking Lot Resurfacing – Various Districts	SPF	266,000	-	266,0
	R&R	Fuel Dispensing Units – Various Districts	SPF	100,000	-	100,0
	R&R	AC Condenser Replacement - District 52	SPF Total	130,000 1,629,499	1,133,499	130,0 2,762,9
			Total	1,023,433	1,100,400	2,702,5
103		ement Training Board				
	PM	Preventive Maintenance	LETF	173,039	173,039	346,0
	R&R	Toxicology Lab Remodel	LETF	40,000	-	40,0
	R&R	Dorm Room Maintenance/Upgrade	LETF	100,000	-	100,0
	R&R	Repair/Rebuild Dam	LETF	100,000	-	100,0
	R&R	Carpet Project/Dorm Halls, Lounges & Admin. Offices	LETF	75,000	-	75,0
	R&R	Learning Resources Center Conversion	LETF	-	75,000	75,0
			Total	488,039	248,039	736,0
061	Department	t of Administration - Correction Leases				
001	Lease	Wabash Valley Correctional Fac. Capital Lease	GF	15,641,705	15,020,355	30,662,0
		·	GF			
	Lease	New Castle Correctional Fac. Capital Lease	Gr Total	13,452,346 29,094,051	13,453,158 28,473,513	26,905,5 57,567,5
				_0,001,001	20, 11 0,0 10	0.,00.,0
615	•	t of Correction	OF.	50,000	50,000	100.0
	PM	Preventive Maintenance	GF	50,000	50,000	100,0
	R&R	STOP Replace School Windows	PWCF	<u> </u>	450,000	450,0
			Total	50,000	500,000	550,0
620	State Prisor	า				
	PM	Preventive Maintenance	GF	550,000	550,000	1,100,0
	R&R	Restoration of NSB Roof	PWCF	85,000	· -	85,0
	R&R	Replacement of High Voltage Transformers	PWCF	-	90,000	90,0
	R&R	Replacement of Fire Hydrants within Perimeter	PWCF	_	87,000	87,0
	R&R	High Voltage Modernization	PWCF	_	220,000	220,0
	παπ	riigii voitage Modernization	GF	550,000	550,000	1,100,0
				85,000		
			PWCF Total	635,000	397,000 947,000	482,0 1,582,0
			i Jiai	330,000	5 17,500	1,002,0
630		Correctional Facility				
	PM	Preventive Maintenance	GF	650,000	650,000	1,300,0
	R&R	Renovation of Recreation Bldg.	PWCF	-	525,000	525,0
_	R&R	Replacement of Fire Alarm Systems	PWCF		246,558	246,5
		<u> </u>	GF	650,000	650,000	1,300,0
			PWCF	-	771,558	771,5
			Total	650,000	1,421,558	2,071,5
00-	0	11.1.2001 = 200				
635	Correctiona PM	I Industrial Facility Preventive Maintenance	GF	300,000	300,000	600,0
				300,000		
	R&R	Replace Chiller	PWCF	-	150,000 450,000	150,0 750,0
			Total	300,000	750 000	750.0

Main Private Privat	Appro Typ	opriation Name pe Project Title	Fund	FY 2015-2016	FY 2016-2017	Biennial Appropriation
PM	Wome	en's Prison				
R&R Replacement of Recreation Roof	PM	M Preventive Maintenance	GF	180,000	180,000	360,00
Base	R&	RR Restoration of Exterior Masonry Chapel	PWCF	675,000	-	675,00
PWCF 675.000 700.00	R&	RR Replacement of Recreation Roof		-		700,00
			_			360,00
Putnam/lile Preventive Maintenance Face Fa				•		1,375,00
PM			Total	855,000	880,000	1,735,00
RRR Replace Flat Roots on Housing Units RRR Replacement of Housing Unit Windows PWCF 75,000 - 92,500 - 92		· · · · · · · · · · · · · · · · · · ·	CE	400,000	400,000	800,00
R&R Replace Windows in Administration Building					400,000	933,00
R&R Replace Windows in Administration Building		i G			_	750,00
GF 400,000 400,000 701al 2,083,000 32,500 701al 2,083,000 492,500 701al 7,083,677 263,677		'		-	92 500	92,50
Mathematical Part Mathematical Pacifity PM Preventive Maintenance PWCF PMCF PMC		y		400,000		800,00
March Proventive Maintenance GF 263,677 263,67			PWCF	1,683,000		1,775,50
PM			Total	2,083,000	492,500	2,575,50
R&R Pre Construction Design Fee PWCF 745,805 66.42 R&R Infrastructure Upgrades PWCF 263,677 283,677 283,677 283,677 283,677 745,805 686,442 7010 1,009,482 960,119 960,119 7145,805 960,119 </td <td>Waba</td> <td>ash Valley Correctional Facility</td> <td></td> <td></td> <td></td> <td></td>	Waba	ash Valley Correctional Facility				
R&R Infrastructure Upgrades	PM	M Preventive Maintenance	GF	263,677	263,677	527,35
GF	R&	R Pre Construction Design Fee	PWCF	745,805	-	745,80
PWCF 745,805 696,442 701 7	R&	R Infrastructure Upgrades		-		696,44
Total 1,009,482 960,119						527,35
PM				•		1,442,24 1,969,60
PM			i otai	1,000,102	333,113	1,000,00
R&R Replace Roof on Powerhouse PWCF - 150,000 675 Branchville Correctional Facility - 180,000 330,000 675 Branchville Correctional Facility PM Preventive Maintenance GF 180,000 180,000 680 Westville Correctional Facility PM Preventive Maintenance GF 520,000 520,000 R&R Replace Roof on WCU Bldg PWCF 1,770,000 520,000 R&R Replace Roof on WCU Bldg PWCF - 658,463 R&R Replace Roof on Housing Units PWCF - 658,463 R&R Replace Roof on Housing Units PWCF - 1,600,000 R&R Replace Roof on Housing Units PWCF - 200,000 R&R Replace Roof on Housing Units PWCF - 1,600,000 R&R Replace Roof on Housing Units PWCF - 200,000 R&R Replace Roof Roof Roof Roof Roof Roof Roof Roo		·	GF	180,000	180,000	360,000
Parch Preventive Maintenance GF 180,000 180,000 R&R Infrastructure Upgrades PWCF 760,000 -	R&	RR Replace Roof on Powerhouse	PWCF	-		150,000
PM		·	Total	180,000	330,000	510,000
R&R Infrastructure Upgrades PWCF 760,000 1 680 Westville Correctional Facility Freventive Maintenance GF 520,000 520,000 R&R Replace Roof on WCU Bldg PWCF 1,770,000 - - R&R Replacement of Security Control Electronics PWCF - 685,463 - - 1,600,000 - - - 685,463 - - 1,600,000 - - - - - 680,000 -<	Branc	chville Correctional Facility				
Total 940,000 180,00				•	180,000	360,00
Nestville Correctional Facility	R&	R Infrastructure Upgrades		•	190,000	760,000 1,120,000
PM			Total	940,000	100,000	1,120,000
R&R Replace Roof on WCU Bldg PWCF 1,770,000 - R&R Replacement of Security Control Electronics PWCF - 658,463 R&R Replace Roof on Housing Units PWCF - 1600,000 R&R Master Plan Evaluation PWCF - 200,000 200,000 R&R Master Plan Evaluation PWCF 1,770,000 2,458,463 Total 2,290,000 2,2458,463 Total 2,290,000 2,298,463 Total 2,290,000 2,978,463 R&R General R&R PWCF 1,170,000 2,2458,463 Total 2,290,000 2,978,463 R&R General R&R PWCF 1,113,720 1,113,720 R&R Infrastructure Upgrades PWCF 1,113,720 2,313,720 PWCF 1,113,720 2,313,720 Total 1,363,720 2,563,720 PWCF 1,113,720 2,313,720 Total 1,363,720 2,563,720 PWCF 1,113,720 2,313,720 Total 1,363,720 2,563,720 PWCF 1,987,000 - 2,563,720 P		•	GF	520,000	520 000	1,040,000
R&R Replace Roof on Housing Units PWCF - 1,600,000 R&R Master Plan Evaluation PWCF - 200,000 R&R Master Plan Evaluation PWCF - 200,000 GF 520,000 520,000 PWCF 1,770,000 2,458,463 Total 2,290,000 2,978,463 Total 2,290,000 2,978,463 R&R General R & R PWCF 1,113,720 1,113,720 R&R General R & R PWCF 1,113,720 1,113,720 R&R General R & R PWCF 1,113,720 1,113,720 R&R General R & R PWCF 1,113,720 2,313,720 R&R Infrastructure Upgrades PWCF 1,113,720 2,313,720 Total 1,363,720 2,563,720 PWCF 1,113,720 2,313,720 Total 1,363,720 2,563,720 R&R Replace Roof On Education Complex PWCF 1,987,000 475,000 R&R Replace Roof On Education Complex PWCF 1,987,000 50,000 R&R Replace Security Door Controls on Seg Unit PWCF - 350,000 R&R Replace Security Door Controls on Seg Unit PWCF - 350,000 R&R Replace Menton of Powerhouse Roof PWCF 1,987,000 550,000 R&R Replace Menton of Powerhouse Roof PWCF 1,987,000 550,000 R&R Replace Unit of Powerhouse Roof PWCF 1,987,000 550,000 R&R Replace Unit of Powerhouse Roof PWCF 1,987,000 550,000 R&R Replace Unit of Powerhouse Roof PWCF 1,987,000 550,000 R&R Replace Unit of Powerhouse Roof PWCF 1,987,000 550,000 Total 105,000 305,000 R&R Replace Locking Devices in Stairwells PWCF - 200,000 R&R Replace Locking Devices in Stairwells PWCF - 200,000 R&R Replace Unit of Reception Stairwells PWCF - 200,000 R&R Replace Locking Devices in Stairwells PWCF - 200,000 R&R Replace Unit of Reception Stairwells PWCF - 200,000 R&R Replace Unit of Reception Stairwells PWCF - 200,000 R&R Replace Unit of Reception Stairwells PWCF - 200,000 R&R Replace Unit of Reception Stairwells PWCF - 200,000 R&R Replace Unit of Reception Stairwells PWCF - 200,000 R&R Replace Unit					-	1,770,00
R&R Replace Roof on Housing Units R&R PWCF PWCF - 1,600,000 PWCF 1,600,000 S20,000 PWCF - 200,000 S20,000 PWCF 1,770,000 PWCF 520,000 S20,000 PWCF 1,770,000 PWCF 1,770,000 PWCF 2,458,463 PWCF 1,770,000 PWCF 2,458,463 PWCF 1,770,000 PWCF 2,458,463 PWCF 1,113,720 PWCF 2,500,000 PWCF 2,500,000 PWCF 2,500,000 PWCF 2,500,000 PWCF 1,113,720 PWCF <		·		-	658.463	658,46
R&R Master Plan Evaluation PWCF - 200,000 520,000 520,000 70 70 70 70 70 70 70		•		-		1,600,00
PWCF 1,770,000 2,459,463 Total 2,290,000 2,978,463 Total 2,290,000 2,978,463 PWCF 1,000 2,978,463 PWCF 1,113,720 1,113,720 1,113,720 PWCF 1,113,720 1,113,720 PWCF 1,113,720 1,200,000 PWCF 1,113,720 1,200,000 PWCF 1,113,720 2,313,720 PWCF 1,987,000 1,025,000 PWC	R&	•	PWCF	-		200,00
Rockville Correctional Facility PM Preventive Maintenance GF 250,000 250,000 R&R General R & R PWCF 1,113,720 1,113,720 1,200,000 R&R Infrastructure Upgrades PWCF - 1,200,000 250,000 PWCF - 1,200,000 250,000 PWCF - 1,113,720 2,313,720 PWCF 1,113,720 2,563,720 PWCF 1,113,720 2,563,720 PWCF 1,987,000 - 1,000 PWCF 1,987,000 - 1,000 PWCF 1,987,000 - 1,000 PWCF 1,987,000 475,000 PWCF 1,987,000 475,000 PWCF 1,987,000 550,000 PWCF 1,987,000 105,000 PWCF			GF	520,000	520,000	1,040,00
Rockville Correctional Facility						4,228,46 5,268,46
PM			Total	2,290,000	2,970,403	3,200,40
R&R General R & R PWCF 1,113,720 1,113,720 1,113,720 1,200,000 R&R Infrastructure Upgrades PWCF - 1,200,000 GF 250,000 250,000 PWCF 1,113,720 2,313,720 Total 1,363,720 2,563,720 PM Preventive Maintenance GF 475,000 475,000 R&R Replace Roof On Education Complex PWCF 1,987,000 - 1,000,000 R&R Replace Security Door Controls on Seg Unit PWCF - 200,000 R&R Replacement of Powerhouse Roof PWCF 1,987,000 475,000 R&R Replacement of Powerhouse Roof PWCF 1,987,000 475,000 PWCF 1,987,000 475,000 PWCF 1,987,000 550,000 Total 2,462,000 1,025,000 R&R Replace Locking Devices in Stairwells PWCF - 200,000 R&R Replace Locking Devices in Stairwells PWCF - 200,000 R&R Replace Locking Devices in Stairwells PWCF - 200,000 Total 105,000 305,000 Total 105,000 305,000 R&R Replace Locking Devices in Stairwells PWCF - 200,000 R&R Replace Locking Devices in Stairwells PWCF - 200,000 R&R Replace Locking Devices in Stairwells PWCF - 200,000 R&R Replace Locking Devices in Stairwells PWCF - 200,000 R&R Replace Locking Devices in Stairwells PWCF - 200,000 R&R Replace Locking Devices in Stairwells PWCF - 200,000 R&R Replace Locking Devices in Stairwells PWCF - 200,000 R&R Replace Locking Devices in Stairwells PWCF - 200,000 R&R Replace Locking Devices in Stairwells PWCF - 200,000 R&R Replace Locking Devices in Stairwells PWCF - 200,000 R&R Replace Locking Devices in Stairwells PWCF - 200,000 R&R Replace Locking Devices in Stairwells PWCF - 200,000 R&R Replace Locking Devices in Stairwells PWCF - 200,000 R&R Replace Locking Devices in Stairwells Replace Locking Devices in Stairwell		· · · · · · · · · · · · · · · · · · ·	GE	250 000	250 000	500,000
R&R Infrastructure Upgrades PWCF - 1,200,000 GF 250,000 250,000 PWCF 1,113,720 2,313,720 Total 1,363,720 2,563,720 FWCF 1,113,720 2,563,720 FWCF 1,113,720 2,563,720 FWCF 1,113,720 2,563,720 FWCF 1,363,720 2,563,720 FWCF 1,987,000 475,000 R&R Replace Roof On Education Complex PWCF 1,987,000 - 1,025,000 R&R Replace Security Door Controls on Seg Unit PWCF - 2,000,000 R&R Replacement of Powerhouse Roof PWCF 1,987,000 475,000 FWCF 1,987,000 475,000 FWCF 1,987,000 475,000 FWCF 1,987,000 1,025,000 FWCF 1,987,000 1,025,000						2,227,44
GF 250,000 250,000 PWCF 1,113,720 2,313,720 Total 1,363,720 2,563,720 PM Preventive Maintenance GF 475,000 475,000 PWCF 1,987,000 - 8&R Replace Roof On Education Complex PWCF 1,987,000 - 350,000 R&R Replace Security Door Controls on Seg Unit PWCF - 350,000 R&R Replacement of Powerhouse Roof PWCF - 200,000 PWCF 1,987,000 475,000 PWCF 1,987,000 550,000 Total 2,462,000 1,025,000 Total 2,462,000 1,025,000 R&R Replace Locking Devices in Stairwells PWCF - 200,000 Total 105,000 305,000 305,000 Total 105,000 305,000 305,000 Total 105,000 305,				-	· · ·	1,200,00
Total 1,363,720 2,563,720		10		250,000		500,000
Plainfield Correctional Facility PM			PWCF	1,113,720	2,313,720	3,427,44
PM Preventive Maintenance GF 475,000 475,000 R&R Replace Roof On Education Complex PWCF 1,987,000 - R&R Replace Security Door Controls on Seg Unit R&R PWCF - 350,000 R&R Replacement of Powerhouse Roof PWCF - 200,000 GF 475,000 475,000 PWCF 1,987,000 550,000 PWCF 1,987,000 550,000 Total 2,462,000 1,025,000 695 Reception and Diagnostic Center PM GF 105,000 105,000 R&R Replace Locking Devices in Stairwells PWCF - 200,000 Total 105,000 305,000 305,000			Total	1,363,720	2,563,720	3,927,440
R&R Replace Roof On Education Complex PWCF 1,987,000 - R&R Replace Security Door Controls on Seg Unit R&R PWCF - 350,000 R&R Replacement of Powerhouse Roof PWCF - 200,000 GF 475,000 475,000 PWCF 1,987,000 550,000 PWCF 1,987,000 550,000 Total 2,462,000 1,025,000 695 Reception and Diagnostic Center PM PM Preventive Maintenance GF 105,000 105,000 R&R Replace Locking Devices in Stairwells PWCF - 200,000 Total 105,000 305,000 618 Miami Correctional Facility PM Preventive Maintenance GF 450,000 450,000		· · · · · · · · · · · · · · · · · · ·				
R&R Replace Security Door Controls on Seg Unit R&R PWCF - 350,000 R&R Replacement of Powerhouse Roof PWCF - 200,000 GF 475,000 475,000 PWCF 1,987,000 550,000 Total 2,462,000 1,025,000 Reception and Diagnostic Center GF 105,000 105,000 R&R Replace Locking Devices in Stairwells PWCF - 200,000 Total 105,000 305,000					475,000	950,00
R&R Replacement of Powerhouse Roof PWCF - 200,000 GF 475,000 475,000 PWCF 1,987,000 550,000 Total 2,462,000 1,025,000 695 Reception and Diagnostic Center GF 105,000 105,000 R&R Replace Locking Devices in Stairwells PWCF - 200,000 Total 105,000 305,000 618 Miami Correctional Facility GF 450,000 450,000		· · · · · · · · · · · · · · · · · · ·		1,987,000	-	1,987,000
GF 475,000 475,000 PWCF 1,987,000 550,000 Total 2,462,000 1,025,000		, ,		-		350,00
PWCF 1,987,000 550,000	R&	Replacement of Powernouse Roof		475.000		200,000
Reception and Diagnostic Center PM Preventive Maintenance GF 105,000 105,000 105,000 R&R Replace Locking Devices in Stairwells PWCF - 200,000 Total 105,000 305,000 305,000						950,000 2,537,000
PM Preventive Maintenance GF 105,000 105,000 R&R Replace Locking Devices in Stairwells PWCF - 200,000 Total 105,000 305,000 618 Miami Correctional Facility GF 450,000 450,000						3,487,000
PM Preventive Maintenance GF 105,000 105,000 R&R Replace Locking Devices in Stairwells PWCF - 200,000 Total 105,000 305,000 618 Miami Correctional Facility GF 450,000 450,000	Recer	ntion and Diagnostic Center				
R&R Replace Locking Devices in Stairwells PWCF - 200,000 Total 105,000 305,000 618 Miami Correctional Facility F 450,000 450,000			GF	105.000	105.000	210,00
Total 105,000 305,000 618 Miami Correctional Facility PM Preventive Maintenance GF 450,000 450,000				-		200,000
PM Preventive Maintenance GF 450,000 450,000		· · ·		105,000		410,000
	Miami	i Correctional Facility				
R&R Pre Construction Design Fee PWCF 1.073.560					450,000	900,00
· · · · · · · · · · · · · · · · · · ·	R&	RR Pre Construction Design Fee	PWCF	1,073,560		1,073,560
Total 1,523,560 450,000			Total	1,523,560	450,000	1,973,560
645 New Castle Correctional Facility		·				
PM Preventive Maintenance GF 50,000 50,000	PM	M Preventive Maintenance	GF	50,000	50,000	100,00

Agn	Appropriation	on Name Project Title	Fund	FY 2015-2016	FY 2016-2017	Biennial Appropriation
		•				
614	Chain O' La PM	kes Correctional Facility Preventive Maintenance	GF	45,000	45,000	90,000
697	Edinburgh (Correctional Facility				
	PM	Preventive Maintenance	GF	40,000	40,000	80,000
667	Madison Co	prrectional Facility				
	PM	Preventive Maintenance	GF	157,500	157,500	315,00
-	R&R	Replacement of Water Main from Well Field	PWCF Total	200,000 357,500	157,500	200,000 515,000
				221,222	,	2,2,3
607	•	Correctional Facility				
	PM	Preventive Maintenance	GF	25,000	25,000	50,000
655		Juvenile Correctional Facility				
	PM	Preventive Maintenance	GF	150,000	150,000	300,00
	R&R	General R & R	PWCF	1,096,128	1,096,128	2,192,256
			Total	1,246,128	1,246,128	2,492,256
661	•	mit Correctional Facility				
	PM	Preventive Maintenance	GF	40,000	40,000	80,000
672	Madison Ju	venile Correctional Facility				
· -	PM	Preventive Maintenance	GF	217,500	217,500	435,000
040	New Medical Control					
616	North Centr	ral Juvenile Correctional Facility Preventive Maintenance	GF	60,000	60,000	120,000
	1 141	1 Tovortavo Maritoriarios	O.	00,000	00,000	120,000
100	Forensic La		0-		4 000 -00	0 -0- 444
	R&R	General R & R	GF	1,293,720	1,293,720	2,587,440
BLIC :	SAFETY TO	TAL				
			GF	37,788,948	37,168,411	74,957,359
			SPF	1,629,499	1,133,499	2,762,998
			LETF	488,039	248,039	736,078
			PWCF Total	11,189,213 51,095,699	10,025,811 48,575,760	21,215,024 99,671,459
		ID ENVIRONMENT t of Natural Resources - General Administration				
300	PM	Preventive Maintenance	GF	150,000	150,000	300,000
	R&R	Administration General R&R	GF	603,500	603,500	1,207,000
	R&R	Administration General R&R	GF	427,625	427,625	855,250
			Total	1,181,125	1,181,125	2,362,250
300	Fish and W	ildlife				
	PM	Preventive Maintenance	GF	1,550,004	1,550,004	3,100,008
	R&R	Fish and Wildlife	GF	448,375	448,375	896,750
			Total	1,998,379	1,998,379	3,996,758
300	Forestry					
000	PM	Preventive Maintenance	GF	1,425,000	1,425,000	2,850,000
	R&R	Forestry	GF	678,500	678,500	1,357,000
			Total	2,103,500	2,103,500	4,207,000
300	Nature Pres	serves				
	PM	Preventive Maintenance	GF	317,775	317,775	635,55
	R&R	Nature Preserves	GF	354,582	354,582	709,16
			Total	672,357	672,357	1,344,714
300	Outdoor Re	creation				
	PM	Preventive Maintenance	GF	30,000	30,000	60,000
	Project	Interlake Boat Launch	GF	100,000	100,000	200,000
			Total	130,000	130,000	260,00

Agn	Appropriation			F)/ 0045 0040	E)/ 0040 0047	Biennial
	Туре	Project Title	Fund	FY 2015-2016	FY 2016-2017	Appropriation
300		and Reservoir Management				
	PM	Preventive Maintenance	GF	1,582,675	1,582,675	3,165,35
	PM	Preventive Maintenance	CTF	1,800,000	1,800,000	3,600,00
	R&R	Water and Wastewater	GF	700,000	700,000	1,400,00
	R&R	Campgrounds and Cabins	GF	925,317	925,317	1,850,63
	R&R	General Rehabilitation	GF	2,150,000	2,150,000	4,300,00
	R&R	Inns and Concessions	GF	866,000	866,000	1,732,00
	R&R	Beach and Pools Rehab	GF	150,000	150,000	300,00
	R&R	Lake and River Rehabilitation	GF	125,000	125,000	250,00
	R&R	Trail Rehabilitation	GF	175,000	175,000	350,00
	R&R	Charlestown, Whitewater, New Harmonie Bond	GF	420,514	420,514	841,02
	Project	Bicentennial Inn at Potato Creek	SBCA	24,000,000	-	24,000,00
	Project	Nature Center Education	GF	525,000	525,000	1,050,00
	Project	Wyandotte Caves Facility Upgrades	GF	850,000	850,000	1,700,00
	Project	Whitewater Memorial Park/Brookville Lake Facility	GF	1,150,000	1,150,000	2,300,00
	•	·	GF	9,619,506	9,619,506	19,239,01
			CTF	1,800,000	1,800,000	3,600,00
			SBCA	24,000,000	-	24,000,0
			Total	35,419,506	11,419,506	46,839,0
300	Division of \	Water				
300	PM	Preventive Maintenance	GF	80,000	80,000	160,00
	R&R	Crosley, Fawn River and Augusta Lake Dams	GF	1,250,500	1,250,500	2,501,0
	R&R	DFIRMS, Winona, Tippecanoe and Pike Lake	GF	783,750	783,750	1,567,5
	Project	Great Lakes Protection Fund	GF	8,000,000	8,000,000	16,000,0
	1 TOJOGE	Great Lakes Frotection Fund	Total	10,114,250	10,114,250	20,228,5
300	Enforcement PM	t Preventive Maintenance	GF	204.000	204 000	588,00
	R&R		GF	294,000	294,000	
	Κακ	Law Enforcement	Total	495,000 789,000	495,000 789,000	990,0 1,578,0
300	Entomology		CE	127 500	127 500	275.00
	R&R	Invasive Eradication	GF	137,500	137,500	275,00
315		ials Commission				
	PM	Preventive Maintenance	GF	617,000	617,000	1,234,0
	R&R	Roof Replacement	GF	1,000,000	-	1,000,0
	R&R	Door Restoration	GF	350,000	350,000	700,0
	Project	Civil War Battle Flags Restoration	GF	100,000	100,000	200,0
			Total	2,067,000	1,067,000	3,134,0
322	Kankakee F	River Basin Commission				
	R&R	Kankakee River Levee Repairs and Obstruction Removal	BIF	300,000	300,000	600,0
202	Indiana Stat	o Museum and Historia Sitas Corneration				
303		e Museum and Historic Sites Corporation	05	000 004	044.744	000.0
	PM	Preventive Maintenance - State Museum	GF	336,221	344,744	680,9
	PM	Preventive Maintenance - Historic Sites	GF	860,976	731,826	1,592,8
	R&R	Water	GF	400,000	-	400,0
	R&R	Exterior Construction	GF	50,000	8,000	58,0
	R&R	General R&R	GF	600,000	-	600,0
	Project	Bicentennial Match	GF Total	2,000,000 4,247,197	1,084,570	2,000,0 5,331,7
				, .,	,,	- , 1 - 1
SER	VATION AN	D ENVIRONMENT TOTAL	<u></u>	22.050.044	00 007 407	64.057.0
			GF	33,059,814	28,897,187	61,957,0
			BIF	300,000	300,000	600,0
			CTF	1,800,000	1,800,000	3,600,00
			SBCA	24,000,000	_	24,000,00
			Total	59,159,814	30,997,187	90,157,00

	Appropriation Type	on Name Project Title	Fund	FY 2015-2016	FY 2016-2017	Biennial Appropriation
	• •	•				
	ORTATION Department	t of Transportation - Buildings and Grounds				
800	PM	Preventive Maintenance	SHF	2,555,000	1,895,000	4,450,0
	Project	Construction of the Plymouth Subdistrict Building	SHF	4,800,000	1,095,000	4,430,0
	Project	Construction of the Plymouth Subdistrict Salt Building	SHF	1,600,000	_	1,600,0
	Project	Construction of the New Haven Unit Salt Building	SHF	1,200,000	-	1,200,0
	Project	Shelbyville Unit Free Standing Unit/Salt Building	SHF	240,000	_	240,0
	Project	Architectural/Engineering - Petersburg Unit/Salt Building	SHF	225,000	-	225,0
	Project	Construction of the New Haven Unit Building	SHF		2,200,000	2,200,0
	Project	Construction of the Petersburg Unit Building	SHF	-	2,200,000	2,200,0
	Project	Construction of the Petersburg Unit Salt Building	SHF	-	1,200,000	1,200,0
	Project	Construction of the Kokomo Unit Salt Building	SHF	-	1,250,000	1,250,0
	Project	Re-roof Materials and Test Building	SHF	-	1,400,000	1,400,0
	Project	Architectural/Engineering - Crawfordsville Subdistrict	SHF	-	475,000	475,0
			Total	10,620,000	10,620,000	21,240,0
800	Airport Dev	•	5.15			4 000 0
	Project	Airport Development	BIF	2,000,000	2,000,000	4,000,0
ANSPO	ORTATION	TOTAL	DIE	0.000.000	0.000.000	4 000 0
			BIF SHF	2,000,000 10,620,000	2,000,000 10,620,000	4,000,0 21,240,0
			Total	12,620,000	12,620,000	25,240,0
ΔI TH /	AND HUM <i>t</i>	AN SERVICES				
		Psychiatric Children's Center				
	PM	Preventive Maintenance	GF	33,000	33,000	66,0
	R&R	Generator Replacement	PWCF	120,000	· -	120,0
	R&R	Water Mains	PWCF	56,000	-	56,0
	R&R	Telephone Lines	PWCF	30,168	-	30,1
	R&R	Sidewalk Drainage	PWCF	-	18,300	18,3
	R&R	CCTV/Security	PWCF	-	75,000	75,0
			GF	33,000	33,000	66,0
			PWCF Total	206,168	93,300	299,4
			TOtal	239,168	126,300	365,4
425		State Hospital				
	PM	Preventive Maintenance	GF	391,962	391,962	783,9
	R&R	AT Building Roof Replacement	PWCF	200,000	-	200,0
	R&R	Drainage Survey and Repair	PWCF		- 148,400	200,0 198,4
	R&R R&R	Drainage Survey and Repair Warehouse Doors	PWCF PWCF	200,000	7,000	200,0 198,4 7,0
	R&R R&R R&R	Drainage Survey and Repair Warehouse Doors Phone Switch	PWCF PWCF PWCF	200,000	7,000 200,000	200,0 198,4 7,0 200,0
	R&R R&R	Drainage Survey and Repair Warehouse Doors	PWCF PWCF PWCF	200,000 50,000 - - -	7,000 200,000 73,000	200,0 198,4 7,0 200,0 73,0
	R&R R&R R&R	Drainage Survey and Repair Warehouse Doors Phone Switch	PWCF PWCF PWCF PWCF	200,000 50,000 - - - 391,962	7,000 200,000 73,000 391,962	200,0 198,4 7,0 200,0 73,0 783,9
	R&R R&R R&R	Drainage Survey and Repair Warehouse Doors Phone Switch	PWCF PWCF PWCF PWCF GF PWCF	200,000 50,000 - - - 391,962 250,000	7,000 200,000 73,000 391,962 428,400	200,0 198,4 7,0 200,0 73,0 783,9 678,4
	R&R R&R R&R	Drainage Survey and Repair Warehouse Doors Phone Switch	PWCF PWCF PWCF PWCF	200,000 50,000 - - - 391,962	7,000 200,000 73,000 391,962	200,0
430	R&R R&R R&R R&R	Drainage Survey and Repair Warehouse Doors Phone Switch Warehouse Resurface	PWCF PWCF PWCF PWCF GF PWCF Total	200,000 50,000 - - - 391,962 250,000 641,962	7,000 200,000 73,000 391,962 428,400 820,362	200,0 198,4 7,0 200,0 73,0 783,9 678,4 1,462,3
430	R&R R&R R&R R&R Madison St	Drainage Survey and Repair Warehouse Doors Phone Switch Warehouse Resurface ate Hospital Preventive Maintenance	PWCF PWCF PWCF GF PWCF Total	200,000 50,000 - - - 391,962 250,000	7,000 200,000 73,000 391,962 428,400 820,362	200,0 198,4 7,0 200,0 73,0 783,9 678,4 1,462,3
430	R&R R&R R&R R&R Madison St PM R&R	Drainage Survey and Repair Warehouse Doors Phone Switch Warehouse Resurface ate Hospital Preventive Maintenance Security Camera Expansion	PWCF PWCF PWCF GF PWCF Total	200,000 50,000 - - - 391,962 250,000 641,962 464,104 -	7,000 200,000 73,000 391,962 428,400 820,362	200,0 198,4 7,0 200,0 73,0 783,9 678,4 1,462,3
430	R&R R&R R&R R&R Madison St PM R&R R&R	Drainage Survey and Repair Warehouse Doors Phone Switch Warehouse Resurface ate Hospital Preventive Maintenance Security Camera Expansion Anti-Ligature Project	PWCF PWCF PWCF GF PWCF Total GF PWCF	200,000 50,000 - - - 391,962 250,000 641,962 464,104 - 80,000	7,000 200,000 73,000 391,962 428,400 820,362	200,0 198,4 7,0 200,0 73,0 783,9 678,4 1,462,3 928,2 406,4 80,0
430	R&R R&R R&R R&R Madison St PM R&R	Drainage Survey and Repair Warehouse Doors Phone Switch Warehouse Resurface ate Hospital Preventive Maintenance Security Camera Expansion	PWCF PWCF PWCF GF PWCF Total GF PWCF PWCF	200,000 50,000 - - - 391,962 250,000 641,962 464,104 - 80,000 200,000	7,000 200,000 73,000 391,962 428,400 820,362 464,104 406,400	200,0 198,4 7,0 200,0 73,0 783,9 678,4 1,462,3 928,2 406,4 80,0 200,0
430	R&R R&R R&R R&R Madison St PM R&R R&R	Drainage Survey and Repair Warehouse Doors Phone Switch Warehouse Resurface ate Hospital Preventive Maintenance Security Camera Expansion Anti-Ligature Project	PWCF PWCF PWCF GF PWCF Total GF PWCF PWCF PWCF	200,000 50,000 - - - 391,962 250,000 641,962 464,104 - 80,000 200,000 464,104	7,000 200,000 73,000 391,962 428,400 820,362 464,104 406,400 - - 464,104	200,0 198,4 7,0 200,0 73,0 783,9 678,4 1,462,3 928,2 406,4 80,0 200,0 928,2
430	R&R R&R R&R R&R Madison St PM R&R R&R	Drainage Survey and Repair Warehouse Doors Phone Switch Warehouse Resurface ate Hospital Preventive Maintenance Security Camera Expansion Anti-Ligature Project	PWCF PWCF PWCF GF PWCF Total GF PWCF PWCF	200,000 50,000 - - - 391,962 250,000 641,962 464,104 - 80,000 200,000	7,000 200,000 73,000 391,962 428,400 820,362 464,104 406,400	200,0 198,4 7,0 200,0 73,0 783,9 678,4
	R&R R&R R&R R&R Madison St PM R&R R&R R&R	Drainage Survey and Repair Warehouse Doors Phone Switch Warehouse Resurface ate Hospital Preventive Maintenance Security Camera Expansion Anti-Ligature Project Water Main Replacement	PWCF PWCF PWCF GF PWCF Total GF PWCF PWCF PWCF	200,000 50,000 - - - 391,962 250,000 641,962 464,104 - 80,000 200,000 464,104 280,000	7,000 200,000 73,000 391,962 428,400 820,362 464,104 406,400 - - 464,104 406,400	200,0 198,4 7,0 200,0 73,0 783,9 678,4 1,462,3 928,2 406,4 80,0 200,0 928,2 686,4
	R&R R&R R&R R&R Madison St PM R&R R&R R&R	Drainage Survey and Repair Warehouse Doors Phone Switch Warehouse Resurface ate Hospital Preventive Maintenance Security Camera Expansion Anti-Ligature Project Water Main Replacement	PWCF PWCF PWCF Total GF PWCF PWCF PWCF PWCF PWCF Total	200,000 50,000 - - - 391,962 250,000 641,962 464,104 - 80,000 200,000 464,104 280,000 744,104	7,000 200,000 73,000 391,962 428,400 820,362 464,104 406,400 - - 464,104 406,400 870,504	200,0 198,4 7,0 200,0 73,0 783,9 678,4 1,462,3 928,2 406,4 80,0 200,0 928,2 686,4 1,614,6
	R&R R&R R&R R&R Madison St PM R&R R&R R&R	Drainage Survey and Repair Warehouse Doors Phone Switch Warehouse Resurface ate Hospital Preventive Maintenance Security Camera Expansion Anti-Ligature Project Water Main Replacement State Hospital Preventive Maintenance	PWCF PWCF PWCF GF PWCF Total GF PWCF PWCF PWCF Total GF	200,000 50,000 - - - 391,962 250,000 641,962 464,104 - 80,000 200,000 464,104 280,000 744,104	7,000 200,000 73,000 391,962 428,400 820,362 464,104 406,400 - - 464,104 406,400	200,0 198,4 7,0 200,0 73,0 783,9 678,4 1,462,3 928,2 406,4 80,0 200,0 928,2 686,4 1,614,6
	R&R R&R R&R R&R Madison St PM R&R R&R R&R R&R	Drainage Survey and Repair Warehouse Doors Phone Switch Warehouse Resurface ate Hospital Preventive Maintenance Security Camera Expansion Anti-Ligature Project Water Main Replacement State Hospital Preventive Maintenance Chiller Replacement	PWCF PWCF PWCF Total GF PWCF PWCF PWCF PWCF Total GF PWCF PWCF Total	200,000 50,000 - - - 391,962 250,000 641,962 464,104 - 80,000 200,000 464,104 280,000 744,104	7,000 200,000 73,000 391,962 428,400 820,362 464,104 406,400 - - 464,104 406,400 870,504	200,0 198,4 7,0 200,0 73,0 783,9 678,4 1,462,3 928,2 406,4 80,0 200,0 928,2 686,4 1,614,6
	R&R R&R R&R R&R R&R Madison St PM R&R R&R R&R R&R R&R	Drainage Survey and Repair Warehouse Doors Phone Switch Warehouse Resurface ate Hospital Preventive Maintenance Security Camera Expansion Anti-Ligature Project Water Main Replacement State Hospital Preventive Maintenance Chiller Replacement Steam Condensate Return Replacement	PWCF PWCF PWCF Total GF PWCF PWCF PWCF PWCF Total GF PWCF PWCF PWCF Total	200,000 50,000 - - 391,962 250,000 641,962 464,104 - 80,000 200,000 464,104 280,000 744,104 431,572 680,000 -	7,000 200,000 73,000 391,962 428,400 820,362 464,104 406,400 - - 464,104 406,400 870,504	200,0 198,4 7,0 200,0 73,0 783,9 678,4 1,462,3 928,2 406,4 80,0 200,0 928,2 686,4 1,614,6
	R&R R&R R&R R&R R&R Madison St PM R&R R&R R&R R&R R&R R&R	Drainage Survey and Repair Warehouse Doors Phone Switch Warehouse Resurface ate Hospital Preventive Maintenance Security Camera Expansion Anti-Ligature Project Water Main Replacement State Hospital Preventive Maintenance Chiller Replacement Steam Condensate Return Replacement Hot Water Line Replacement	PWCF PWCF PWCF Total GF PWCF PWCF PWCF Total GF PWCF PWCF PWCF Total	200,000 50,000 - - - 391,962 250,000 641,962 464,104 - 80,000 200,000 464,104 280,000 744,104	7,000 200,000 73,000 391,962 428,400 820,362 464,104 406,400 - - 464,104 406,400 870,504 431,572 - 45,000 -	200,0 198,4 7,0 200,0 73,0 783,9 678,4 1,462,3 928,2 406,4 80,0 200,0 928,2 686,4 1,614,6 863,1 680,0 45,0 29,7
	R&R R&R R&R R&R R&R Madison St PM R&R R&R R&R R&R R&R R&R	Drainage Survey and Repair Warehouse Doors Phone Switch Warehouse Resurface ate Hospital Preventive Maintenance Security Camera Expansion Anti-Ligature Project Water Main Replacement State Hospital Preventive Maintenance Chiller Replacement Steam Condensate Return Replacement Hot Water Line Replacement Steam Plant Upgrades	PWCF PWCF PWCF Total GF PWCF PWCF PWCF Total GF PWCF PWCF PWCF Total	200,000 50,000 - - 391,962 250,000 641,962 464,104 - 80,000 200,000 464,104 280,000 744,104 431,572 680,000 - 29,750 -	7,000 200,000 73,000 391,962 428,400 820,362 464,104 406,400 - - 464,104 406,400 870,504	200,0 198,4 7,0 200,0 73,0 783,9 678,4 1,462,3 928,2 406,4 80,0 200,0 928,2 686,4 1,614,6 863,1 680,0 45,0 29,7 50,0
	R&R R&R R&R R&R R&R Madison St PM R&R R&R R&R R&R R&R R&R	Drainage Survey and Repair Warehouse Doors Phone Switch Warehouse Resurface ate Hospital Preventive Maintenance Security Camera Expansion Anti-Ligature Project Water Main Replacement State Hospital Preventive Maintenance Chiller Replacement Steam Condensate Return Replacement Hot Water Line Replacement	PWCF PWCF PWCF Total GF PWCF PWCF PWCF Total GF PWCF PWCF PWCF PWCF PWCF PWCF PWCF PWC	200,000 50,000 - - - 391,962 250,000 641,962 464,104 - 80,000 200,000 464,104 280,000 744,104 431,572 680,000 - 29,750 - 27,000	7,000 200,000 73,000 391,962 428,400 820,362 464,104 406,400 - - 464,104 406,400 870,504 431,572 - 45,000 - 50,000	200,0 198,4 7,0 200,0 73,0 783,9 678,4 1,462,3 928,2 406,4 80,0 200,0 928,2 686,4 1,614,6 863,1 680,0 45,0 29,7 50,0 27,0
	R&R R&R R&R R&R R&R Madison St PM R&R R&R R&R R&R R&R R&R	Drainage Survey and Repair Warehouse Doors Phone Switch Warehouse Resurface ate Hospital Preventive Maintenance Security Camera Expansion Anti-Ligature Project Water Main Replacement State Hospital Preventive Maintenance Chiller Replacement Steam Condensate Return Replacement Hot Water Line Replacement Steam Plant Upgrades	PWCF PWCF PWCF Total GF PWCF PWCF PWCF Total GF PWCF PWCF PWCF Total	200,000 50,000 - - 391,962 250,000 641,962 464,104 - 80,000 200,000 464,104 280,000 744,104 431,572 680,000 - 29,750 -	7,000 200,000 73,000 391,962 428,400 820,362 464,104 406,400 - - 464,104 406,400 870,504 431,572 - 45,000 -	200,0 198,4 7,0 200,0 73,0 783,9 678,4 1,462,3 928,2 406,4 80,0 200,0 928,2 686,4 1,614,6 863,1 680,0 45,0 29,7 50,0

Agn	Appropriati					Biennial
	Type	Project Title	Fund	FY 2015-2016	FY 2016-2017	Appropriation
440	Richmond	State Hospital				
	PM	Preventive Maintenance	GF	550,000	550,000	1,100,000
	R&R	Roof Recovery Admin Building	PWCF	-	85,000	85,000
	R&R	Fire Sprinkler Mains-RTC and 417	PWCF	325,000	-	325,000
	R&R	HVAC Piping Rplc 2nd Floor Bldg 417	PWCF	264,600	-	264,600
	R&R	Building Demolition Smokestack	PWCF GF	495,000 550,000	550,000	495,000 1,100,000
			PWCF	1,084,600	85,000	1,169,600
			Total	1,634,600	635,000	2,269,600
450	Lawis Cart	ou Mous oriel Hoomitel				
450	PM	er Memorial Hospital Preventive Maintenance	GF	916,559	916,559	1,833,118
	R&R	Metasys HVAC Control Upgrade	PWCF	150,000	, -	150,000
	R&R	Building Dock, Building #3	PWCF	125,000	-	125,000
	R&R	Elevator Upgrade Bldg 8	PWCF	200,000	-	200,000
	R&R	Roof Repair, Bldg 33	PWCF	140,000	-	140,000
	R&R	Roof Repair and Restoration of Cupola	PWCF	-	750,000	750,000
	R&R	Front Entry Steps Renovation	PWCF	-	300,000	300,000
			GF	916,559	916,559	1,833,118
			PWCF	615,000	1,050,000	1,665,000
			Total	1,531,559	1,966,559	3,498,118
550	School for	the Blind and Visually Impaired				
	PM	Preventive Maintenance	GF	282,857	282,857	565,714
	R&R	Phase II Tuck Pointing	PWCF	750,000	750,000	1,500,000
	R&R	Activity Building Roof	PWCF	-	180,000	180,000
	R&R	Lambert Doors	PWCF	-	65,000	65,000
	R&R	Additional Security Cameras	PWCF	630,000	-	630,000
	R&R	Utility Services Assessment	PWCF GF	- 202.057	60,000	60,000
			PWCF	282,857 1,380,000	282,857 1,055,000	565,714
			Total	1,662,857	1,337,857	2,435,000 3,000,714
560	School for to PM	the Deaf Preventive Maintenance	GF	282,857	282,857	565,714
	R&R	Simpson Hall Demolition	PWCF	857,000	202,037	857,000
	R&R	Utility Services Engineering Assessment	PWCF	60,000	_	60,000
	R&R	HVAC Replacement-Willard	PWCF	900,000	_	900,000
	R&R	HVAC Replacement-CTE	PWCF	-	575,000	575,000
			GF	282,857	282,857	565,714
			PWCF	1,817,000	575,000	2,392,000
			Total	2,099,857	857,857	2,957,714
570	Indiana Ve	terans' Home				
	PM	Preventive Maintenance	VHG	750,000	750,000	1,500,000
	R&R	Cemetery Maintenance	VHG	100,000	100,000	200,000
	R&R	Lincoln Building Windows	VHG	100,000	-	100,000
			Total	950,000	850,000	1,800,000
ALTH	AND HUMA	AN SERVICES TOTAL				
			GF	3,352,911	3,352,911	6,705,822
			PWCF	6,369,518	3,788,100	10,157,618
			VHG	950,000	850,000	1,800,000
			Total	10,672,429	7,991,011	18,663,440
UCAT	ION					
	Indiana Un	iversity - Repair and Rehabilitation				
	R&R	Repair and Rehabilitation	GF	12,343,655	12,343,655	24,687,310
750	Indiana Un	iversity - Cash Capital Projects				
	Project	Evansville Multi-Institutional Health and Sciences Center	TMSF	25,200,000	_	25,200,000
	Project	Regional Campus Deferred Maintenance	GF	6,250,000	6,250,000	12,500,000
	•		Total	31,450,000	6,250,000	37,700,000
760	Purdue Uni	iversity - Repair and Rehabilitation				
700	R&R	Repair and Rehabilitation	GF	10,567,440	10,567,440	21,134,880
				, ,	, , -	, ,
760		iversity - Cash Capital Projects	0 E	4 000 000	4 000 000	0.400.000
	Project Project	Emerging Technologies Building Planning Funds	GF GF	1,200,000	1,200,000	2,400,000
	Project Project	Regional Campus Deferred Maint IPFW Regional Campus Deferred Maint Calumet	GF GF	5,000,000 625,000	5,000,000 625,000	10,000,000 1,250,000
	Project Project	Regional Campus Deferred Maint Calumet Regional Campus Deferred Maint North Central	GF GF	625,000	625,000	1,250,000
	1 10/501	Nogional Campas Dolottoa Maint Notal Celitial	Total	7,450,000	7,450,000	14,900,000
			i Jidi	,,-50,000	,,-50,000	17,500,000

Agn	Appropriation Name Type Project	Title	Fund	FY 2015-2016	FY 2016-2017	Biennial Appropriation
770		sity - Repair and Rehabilitation and Rehabilitation	GF	1,383,082	1,383,082	2,766,164
775		n Indiana - Repair and Rehabilitation and Rehabilitation	GF	998,750	998,750	1,997,500
780	-	- Repair and Rehabilitation and Rehabilitation	GF	2,647,493	2,647,493	5,294,986
790	-	- Repair and Rehabilitation and Rehabilitation	GF	882,547	882,547	1,765,094
790	Project Building	r - Cash Capital Projects g Controls Upgrade/Replacement dine Safety Training Facility	GF MSIF	750,000 2,000,000	750,000 -	1,500,000 2,000,000
-			Total	2,750,000	750,000	3,500,000
	R&R Repair	College - Repair and Rehabilitation and Rehabilitation	GF	3,047,198	3,047,198	6,094,396
EDUCAT	TON TOTAL		GF MSIF TMSF	46,320,165 2,000,000 25,200,000	46,320,165 - -	92,640,330 2,000,000 25,200,000
			Total	73,520,165	46,320,165	119,840,330
GRAND	TOTAL					
			GF BIF CTF LETF MSIF PWCF RHF SBCA	287,147,784 2,300,000 1,800,000 488,039 2,000,000 17,558,731 12,352,942 53,500,000	290,047,269 2,300,000 1,800,000 248,039 - 13,813,911 12,299,491	577,195,053 4,600,000 3,600,000 736,078 2,000,000 31,372,642 24,652,433 53,500,000
			SDEA SHF SPF TMSF VHG	1,250,000 10,620,000 3,629,499 25,200,000 950,000	1,250,000 10,620,000 3,133,499 - 850,000	2,500,000 21,240,000 6,762,998 25,200,000 1,800,000
			Total	418,796,995	336,362,209	755,159,204

Agn	Appropriation Name	Project Title	FY 2015-2016	FY 2016-2017	Biennial Appropriatio
GEN	ERAL FUND LEASES				
057	State Budget Agency - Leases	Airport Facilities Leases	20,305,894	19,830,394	40,136,2
	,	Aviation Technology Center	1,146,016	1,139,616	2,285,6
		Convention Center Lease Rental	24,128,265	24,339,813	48,468,0
		Stadium Lease Rental	83,335,647	83,208,376	166,544,0
		State Fair Lease Rental	4,263,188	4,261,238	8,524,4
		Northwest Indiana Regional Development Auth.	6,000,000	6,000,000	12,000,0
061	Department of Administration - Leases	LaRue Carter Hospital Capital Lease	-	10,934,000	10,934,0
061	Department of Administration - Correction Le	Wabash Valley Correctional Fac. Capital Lease	15,641,705	15,020,355	30,662,0
	•	New Castle Correctional Fac. Capital Lease	13,452,346	13,453,158	26,905,5
Tota	I General Fund Leases		168,273,061	178,186,950	346,460,0
GEN	ERAL FUND PREVENTIVE MAINTENANCE				
061	Department of Administration	Preventive Maintenance	4,344,167	4,344,167	8,688,3
110	Adjutant General	Preventive Maintenance	328,687	328,687	657,3
615	Department of Correction	Preventive Maintenance	50,000	50,000	100,0
620	State Prison	Preventive Maintenance	550,000	550,000	1,100,0
630	Pendleton Correctional Facility	Preventive Maintenance	650,000	650,000	1,300,0
635	Correctional Industrial Facility	Preventive Maintenance	300,000	300,000	600,0
640	Women's Prison	Preventive Maintenance	180,000	180,000	360,0
650	Putnamville Correctional Facility	Preventive Maintenance	400,000	400,000	800,0
665	Wabash Valley Correctional Facility	Preventive Maintenance	263,677	263,677	527,3
660	Indianapolis Re-Entry Education Facility	Preventive Maintenance	180,000	180,000	360,0
675	Branchville Correctional Facility	Preventive Maintenance	180,000	180,000	360,0
680	Westville Correctional Facility	Preventive Maintenance	520,000	520,000	1,040,0
685	Rockville Correctional Facility	Preventive Maintenance	250,000	250,000	500,0
690	Plainfield Correctional Facility	Preventive Maintenance	475,000	475,000	950,0
695	Reception and Diagnostic Center	Preventive Maintenance	105,000	105,000	210,0
618	Miami Correctional Facility	Preventive Maintenance	450,000	450,000	900,0
645	New Castle Correctional Facility	Preventive Maintenance	50,000	50,000	100,0
	Chain O' Lakes Correctional Facility	Preventive Maintenance	45,000	45,000	90,0
697	Edinburgh Correctional Facility	Preventive Maintenance	40,000	40,000	80,0
667	Madison Correctional Facility	Preventive Maintenance	157,500	157,500	315,0
607	Henryville Correctional Facility	Preventive Maintenance	25,000	25,000	50,0
655	Pendleton Juvenile Correctional Facility	Preventive Maintenance	150,000	150,000	300,0
661	Camp Summit Correctional Facility	Preventive Maintenance	40,000	40,000	80,0
672	Madison Juvenile Correctional Facility	Preventive Maintenance	217,500	217,500	435,0
616	North Central Juvenile Correctional Facility	Preventive Maintenance	60,000	60,000	120,0
300	Department of Natural Resources - General		150,000	150,000	300,0
300	Fish and Wildlife	Preventive Maintenance	1,550,004	1,550,004	3,100,0
300	Forestry	Preventive Maintenance	1,425,000	1,425,000	2,850,0
300	Nature Preserves	Preventive Maintenance	317,775	317,775	635,5
300	Outdoor Recreation	Preventive Maintenance	30,000	30,000	60,0
300	State Parks and Reservoir Management	Preventive Maintenance	1,582,675	1,582,675	3,165,3
300	Division of Water	Preventive Maintenance	80,000	80,000	160,0
300	Enforcement	Preventive Maintenance	294,000	294,000	588,0
300 315	War Memorials Commission	Preventive Maintenance	617,000	617,000	1,234,0
303	Indiana State Museum and Historic Sites Co		336,221	344,744	680,9
505	maiana otato museum anu i listono sites col	Preventive Maintenance - State Museum Preventive Maintenance - Historic Sites	860,976	731,826	1,592,8
415	Evansville Psychiatric Children's Center	Preventive Maintenance	33,000	33,000	1,592,6
415 425	Evansville State Hospital	Preventive Maintenance	391,962	391,962	783,9
	Madison State Hospital	Preventive Maintenance	464,104	464,104	928,2
430 435	·		•	•	
435	Logansport State Hospital	Preventive Maintenance	431,572	431,572	863,1
440 450	Richmond State Hospital	Preventive Maintenance	550,000 016,550	550,000 016,550	1,100,0
450 550	Larue Carter Memorial Hospital	Preventive Maintenance	916,559	916,559	1,833,1
550	School for the Blind and Visually Impaired	Preventive Maintenance	282,857	282,857	565,7
560	School for the Deaf	Preventive Maintenance	282,857	282,857	565,7

gn	Appropriation Name	Project Title	FY 2015-2016	FY 2016-2017	Biennial Appropriation
EΝ	ERAL FUND REPAIR AND REHABILITATION	NC			
61	Department of Administration	Mod. to Robert D Orr Plaza and Senate Ave.	4,300,000	-	4,300,0
		Security Doors - Various Locations	873,000	345,000	1,218,0
		JCI Controllers - State House	-	97,256	97,2
		Masonry Restoration - State House	-	1,800,000	1,800,0
		Repair West Stairway - State House	-	136,400	136,4
		Concrete & Sidewalk Work - North Parking Lot	200,000	-	200,0
		Lower Level Floor Repairs - State House	161,250	166,087	327,3
		R&R Projects - Governor's Residence	95,700	4,000	99,7
		R&R Projects - State House	257,075	153,200	410,2
		R&R projects – IGCN/IGCS	45,800	27,500	73,3
		Recoat Roof - State Library Landing, Steps, ADA Ramp - State Library	170,000	110,000	110,0 170,0
		R&R projects - State Library	25,000	- 55,200	80,2
		R&R projects - McCarty Street Warehouse	35,000	60,000	95,0
		R&R projects - 30th Street Warehouse	185,180	141,584	326,7
		General R&R - Parking Garages	1,347,324	1,347,324	2,694,6
		General R&R - Indiana Government Center North	2,013,720	2,013,720	4,027,4
		General R&R - Indiana Government Center North	1,293,720	1,293,720	2,587,4
'8	Indiana State Fair	General R & R	2,000,000	2,000,000	4,000,0
	Adjutant General	Martinsville Roof Replacement	159,500	2,000,000	159,5
U	Adjulant General	Shelbyville Armory Roof Replacement	330,000	_	330,0
		Elkhart Armory Roof Replacement	135,500	_	135,5
		Upgrade Female Restrooms/Showers	125,000	125,000	250,0
		Monticello Armory Roof Replacement	119,243	123,000	119,2
		Winchester Armory Roof Replacement	149,818	_	149,8
		Michigan City Armory Boiler Replacement	149,010	137,588	137,5
		Greenfield Armory Steam Tunnel Pipe Replace.	_	82,553	82,5
		Crawfordsville Armory Flat Roof Replacement	_	102,732	102,7
		Washington Motor Vehicle Storage Building Roof	_	102,732	102,7
		Connersville Motor Vehicle Storage Building Roof	_	91,725	91,7
		North Vernon Motor Vehicle Storage Building Roof	_	107,013	107,0
		Greenfield Motor Vehicle Storage Building Roof	_	91,725	91,7
		Winchester Motor Vehicle Storage Building Roof	_	152,875	152,8
		Miscellaneous Roof Repairs	267,500	267,500	535,0
		Miscellaneous Boiler/HVAC Repairs	100,000	115,371	215,3
		Miscellaneous Electrical Repairs	118,000	118,000	236,0
		Misc. Door/Overhead Door Replacement/Repair	90,000	90,000	180,0
		Miscellaneous Window Replacement/Repair	90,000	90,000	180,0
		Miscellaneous Plumbing Repairs	49,252	59,000	108,2
0	Forensic Lab	General R & R	1,293,720	1,293,720	2,587,4
	Department of Natural Resources - General		603,500	603,500	1,207,0
•	2 opanimon o mataran modelinos	Administration General R&R	427,625	427,625	855,2
0	Fish and Wildlife	Fish and Wildlife	448,375	448,375	896,7
	Forestry	Forestry	678,500	678,500	1,357,0
	Nature Preserves	Nature Preserves	354,582	354,582	709,
	State Parks and Reservoir Management	Water and Wastewater	700,000	700,000	1,400,0
	Clare Fame and Hoser on Management	Campgrounds and Cabins	925,317	925,317	1,850,6
		General Rehabilitation	2,150,000	2,150,000	4,300,0
		Inns and Concessions	866,000	866,000	1,732,0
		Beach and Pools Rehab	150,000	150,000	300,0
		Lake and River Rehabilitation	125,000	125,000	250,0
		Trail Rehabilitation	175,000	175,000	350,0
		Charlestown, Whitewater, New Harmonie Bond	420,514	420,514	841,0
0	Division of Water	Crosley, Fawn River and Augusta Lake Dams	1,250,500	1,250,500	2,501,0
		DFIRMS, Winona, Tippecanoe and Pike Lake	783,750	783,750	1,567,5
0	Enforcement	Law Enforcement	495,000	495,000	990,0
0	Entomology	Invasive Eradication	137,500	137,500	275,0
5	War Memorials Commission	Roof Replacement	1,000,000	-	1,000,0
		Door Restoration	350,000	350,000	700,0
3	Indiana State Museum and Historic Sites Co	or Water	400,000	-	400,0
		Exterior Construction	50,000	8,000	58,0
		General R&R	600,000	-	600,0
0	Indiana University - Repair and Rehabilitation		12,343,655	12,343,655	24,687,3
	Purdue University - Repair and Rehabilitation	·	10,567,440	10,567,440	21,134,8
	Indiana State University - Repair and Rehalt	·	1,383,082	1,383,082	2,766,
	University of Southern Indiana - Repair and		998,750	998,750	1,997,5
80	Ball State University - Repair and Rehabilita		2,647,493	2,647,493	5,294,9
90	Vincennes University - Repair and Rehabilit	·	882,547	882,547	1,765,0
10	Ivy Tech Community College - Repair and F		3,047,198	3,047,198	6,094,3
		epan and renabilitation	5,577,100	5,577,100	0,004

Agn Appropriation Name	Project Title	FY 2015-2016	FY 2016-2017	Biennial Appropriation				
GENERAL FUND LINE ITEM CONSTRUCTION PROJECTS								
057 State Budget Agency	Indiana Motorsports Commission	-	4,000,000	4,000,000				
040 Secretary of State	Business One Stop	5,100,000	1,500,000	6,600,000				
067 Indiana Office of Technology	Operational Technology Enhancements	5,000,000	5,000,000	10,000,000				
300 Outdoor Recreation	Interlake Boat Launch	100,000	100,000	200,000				
300 State Parks and Reservoir Management	Nature Center Education	525,000	525,000	1,050,000				
-	Wyandotte Caves Facility Upgrades	850,000	850,000	1,700,000				
	Whitewater Memorial Park/Brookville Lake Facility	1,150,000	1,150,000	2,300,000				
300 Division of Water	Great Lakes Protection Fund	8,000,000	8,000,000	16,000,000				
315 War Memorials Commission	Civil War Battle Flags Restoration	100,000	100,000	200,000				
303 Indiana State Museum and Historic Sites C	or Bicentennial Match	2,000,000	-	2,000,000				
750 Indiana University - Cash Capital Projects	Regional Campus Deferred Maintenance	6,250,000	6,250,000	12,500,000				
760 Purdue University - Cash Capital Projects	Emerging Technologies Building Planning Funds	1,200,000	1,200,000	2,400,000				
	Regional Campus Deferred Maint IPFW	5,000,000	5,000,000	10,000,000				
	Regional Campus Deferred Maint Calumet	625,000	625,000	1,250,000				
	Regional Campus Deferred Maint North Central	625,000	625,000	1,250,000				
	cts Building Controls Upgrade/Replacement	750,000	750,000	1,500,000				
Total General Fund Line Item Construction Proje	ects	37,275,000	35,675,000	72,950,000				
SUMMARY								
Total General Fund Leases		168,273,061	178,186,950	346,460,011				
Total General Fund Preventive Maintenance		20,608,093	20,487,466	41,095,559				
Total General Fund Repair and Rehabilitation		60,991,630	55,697,853	116,689,483				
Total General Fund Line Item Construction Proje	ects	37,275,000	35,675,000	72,950,000				
Grand Total		287,147,784	290,047,269	577,195,053				

Agn Appropriation Name Project Title FY 2015-2016 FY 2016-2017 Appropriation

(This page intentionally left blank.)