

VINCENNES UNIVERSITY

Presentation to the State Budget Committee

NOVEMBER 15, 2012

Vincennes University Indiana Employers' College of Choice

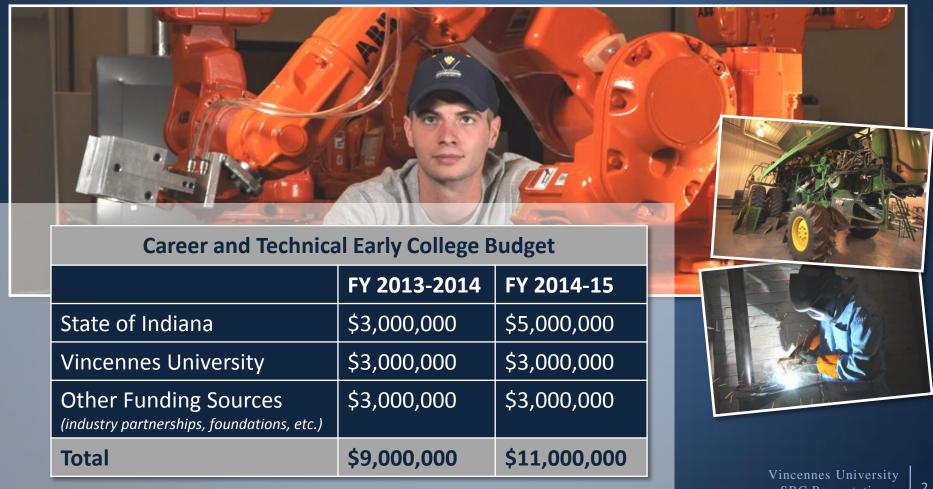




- Nationally-Acclaimed Best Practice
- Highly Integrated Career Pathway Design
- Access and Affordability for Students
- Workforce Aligned
- Keeping Indiana Employers Globally-Competitive
- Promoting Innovative Industry-led Collaboration


Quality Improvement Request Career and Technical Early Colleges

Partnerships between VU and Career and Technical Education Centers throughout Indiana Advanced CNC Manufacturing, Computer Integrated Manufacturing & Robotics, Precision Manufacturing, Product Design and Production Processes and Welding Technology



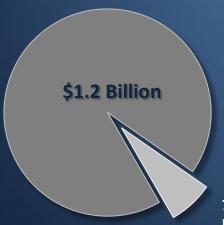
All Reallocations Are Not Created Equal

Higher Education FY 2014



6% (\$73 million) Reallocation

Higher Education FY 2015



7% (\$85 million) Reallocation



Performance Funding Contribution Revenue Mix

(State Appropriation / State Appropriation + Tuition)

Vincennes University

Purdue - West Lafayette

Indiana University – Bloomington



\$ 0.56



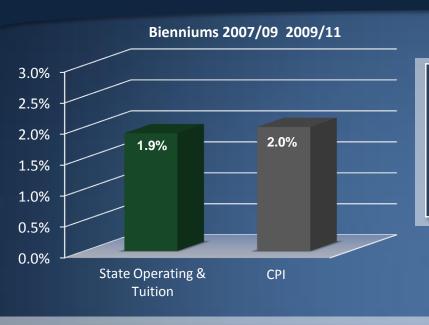
\$ 0.30



\$0.24

2013-2015 Operating Budget Request





Not Sustainable

- Operating below 2008 support levels
- Highest teaching load in the state (lowest faculty and staff salaries)
- 60% of instruction is technical, the most expensive type to delivers

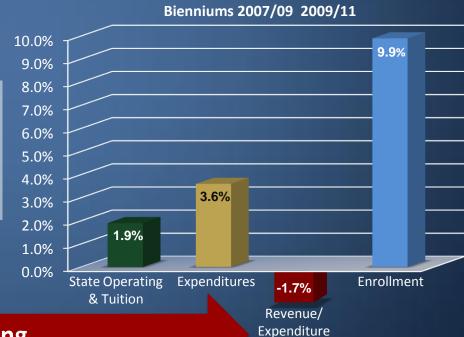
Additional Appropriation Requested

FY 2013-2014

\$746,048

FY 2014-2015

\$760,968



Even if succeeding....still losing

Vincennes University SBC Presentation

Deficit

Vincennes University Dual Credit Saving the State of Indiana and Students Significant Costs





Savings to SSACI (Students Eligible for Free and Reduced Lunch)	\$3,897,795			
Savings to Students (Students paying \$25 per credit hour)	\$2,734,515			
Total Savings	\$6,632,310			

Vincennes University Dual Credit Request

FY 2013-2014 \$1,474,650 \$1,474,650

FY 2014-2015

- Increases on-time graduation rates
- Decreases student debt loads
- Reduces demand on Indiana's SSACI program



2013-2015 Capital Budget Request

General Repair and Rehabilitation

\$ 3,260,421

Special Ro	epair and	Reha	bilitation	Projects
------------	-----------	------	------------	----------

Aviation Technology Center	\$	6,000,000
----------------------------	----	-----------

Infrastructure Upgrade

(Electrical Upgrade and Steam Line Replacement)

New Construction

Science and Mathematics Building

\$ 15,000,000

8,000,000

