

Table of Contents

Distribution of Build Indiana Fund and Riverboat Admissions and Wagering Taxes

Narrative:

Overview	3
Sources and Uses of Revenue	. 4
Historical Expenditure Detail	5

Distribution Tables:

Figure 1:	Sources and Uses: Build Indiana Fund FY 2003 12
Figure 2:	Distribution of Build Indiana Fund: FY 200313
Figure 3:	Flowchart of Riverboat Admissions Tax Distribution14
Figure 4:	Flowchart of Riverboat Wagering Tax Distribution 15
Table 1:	Distribution of Build Indiana Fund by Expenditure Category: FY 2003 and Cumulative FY 1989 through FY 200316
Table 2:	Distribution of Build Indiana Fund: FY 2003 and Cumulative FY 1989 through FY 200317
Table 3:	Distribution of Riverboat Admissions and Wagering Tax: FY 2003 and Cumulative FY 1996 through FY 2003
Table 4:	Distribution of Riverboat Admissions Tax to Local and State Units: FY 2003 and Cumulative FY 1996 through FY 2003
Table 5:	Distribution of Riverboat Wagering Tax to Local Units: FY 2003 and Cumulative FY 1996 through FY 2003

Distribution of Build Indiana Fund

Overview

This report presents total state distributions of lottery and gaming revenues by county for the fiscal year ending June 30, 2003, as well as cumulative state distributions since the General Assembly first enacted the law governing the use and distribution of lottery and gaming revenues in 1989. In 1995 the General Assembly created the Lottery and Gaming Surplus Account within the existing Build Indiana Fund, which was established by the 1989 Lottery Act. P.L. 25-1995 required that revenues from the Hoosier Lottery (after retirement and pension distributions), the riverboat gaming wagering tax, the horse racing pari-mutuel wagering tax, and from charity gaming taxes and license fees be deposited in the Lottery and Gaming Surplus Account. P.L. 25-1995 also set forth the uses of the Lottery and Gaming Surplus Account revenues and provided for distribution priorities should the revenue from the various gaming sources fall short of appropriations. P.L. 186-2002 eliminated statutory references to the Lottery and Gaming Surplus Account and the State and Local Project Account and replaced them with references to the Build Indiana Fund.

Through P.L. 186-2002 and P.L 192-2002(ss) the General Assembly made certain changes in the appropriations, transfers, and distributions of lottery and gaming revenues. P.L. 186-2002 changed the definition of eligible recipients and required recipients to follow certain guidelines in order to receive state and local project grants. P.L. 192-2002 (ss) provided that after sufficient funds are distributed to the Indiana Gaming Commission for administrative costs, \$33.0 million of riverboat wagering taxes collected in a state fiscal year is set aside for revenue sharing among local units that do not have riverboats. Population within the county shall determine the distribution of the revenue sharing money within the counties to the cities, towns, and counties. After the set aside for revenue sharing, 25% of the remaining riverboat wagering tax revenue up to FY 2002 amounts is distributed as required by IC 4-33-13-5 to the local units in which a riverboat is operating. The remainder of the wagering tax revenue is deposited in the Property Tax Replacement Fund.

Figure 1 illustrates the sources of revenue and the "hierarchy" of distributions within the Build Indiana Fund. As *Figure1* shows, after \$60.0 million of surplus lottery revenue is transferred from the Lottery Administrative Trust Fund to the Pension Relief Fund and the Teachers' Retirement Fund, the remaining surplus lottery revenue is transferred to the Build Indiana Fund. In addition, the Build Indiana Fund receives interest income, horse racing parimutuel wagering tax revenue (except for \$150,000 which is first transferred to the Veterinary School Research Account and administrative expenses), and charity gaming excise tax and license fee revenue. Finally, the fund receives a statutory transfer from the riverboat wagering tax revenue remitted to the Property Tax Replacement Fund. The transfer amount is such that the total lottery and gaming revenue deposited in the Build Indiana Fund may not exceed \$ 250.0 million in a fiscal year. Interest revenue deposited in the fund does not count against the \$ 250.0 million cap.

The highest priority distribution is for motor vehicle excise tax replacement. IC 4-30-17-3.5 as amended by P.L.186-2002 requires a transfer from the Build Indiana Fund to the Motor Vehicle Excise Tax Replacement Account that is then allocated to the counties based on each counties share of motor vehicle registrations. P.L. 260-1997 guaranteed that if funds in the Build Indiana Fund were insufficient to make the distributions to the Motor Vehicle Excise Tax Replacement Account, the General Fund would make up the shortfall. Any surplus remaining in the Build Indiana Fund after the distributions to the Motor Vehicle Excise Tax Replacement Account may be distributed for State and Local Capital Projects and other appropriations specified by the General Assembly.

Sources and Uses of Revenue for FY 2003

In FY 2003, Lottery and Gaming revenues totaling \$250.9 million were transferred to the Build Indiana Fund from the following sources:

Hoosier Lottery	\$108.7 million
Riverboat Gaming	\$136.2 million
Horse Racing	\$1.6 million
Charity Gaming	\$3.5 million
Interest	\$0.9 million

- * \$30.0 million of lottery revenues are transferred to the Teachers' Retirement Fund and another \$30.0 million are transferred to the Local Police & Fire Pension Relief Fund prior to the required transfers to the Build Indiana Fund. Therefore, lottery revenues for FY 2003 actually total \$168.7 million.
- ** In FY 2003 \$136.2 million of riverboat wagering tax revenues were transferred to the Build Indiana Fund leaving \$294.7 million in the Property Tax Replacement Fund.

From 1989 through June 30, 2003, lottery and gaming revenue totaling \$4.191 billion were transferred to the State from the following sources:

\$2.271 billion
\$1.745 billion
\$18.9 million
\$41.2 million
\$115.2 million

* Riverboat gaming tax revenues include \$294.7 million deposited in the Property Tax Replacement Fund in FY 2003 and \$33.0 million deposited in the General Fund as required by P.L 224-2003.

In April 2002 the State Board of Finance, as part of the Governor's Deficit Management Plan transferred \$247.3 million from the Build Indiana Fund to address the state's General Fund shortfall. Since the resources in the Build Indiana Fund were transferred, state and local projects not yet approved by the budget committee are considered frozen until there are sufficient resources to pay for the projects. There were no approvals for any State or Local Projects under Build Indiana Fund in FY 2003.

In FY 2003, the Budget Agency transferred \$136.2 million from the Property Tax Replacement Fund to the Build Indiana Fund to meet the \$250.0 million cap. In addition a transfer of \$131.8 million was made in June 2003 (to meet obligations of motor vehicle excise tax replacement). Funds remaining in the Build Indiana Fund after the priority distribution of motor vehicle excise tax replacement were enough to cover only projects approved in previous years.

Of the total \$4.326 billion in lottery and gaming revenues and transfers received since 1989, \$4.305 billion (including \$294.7 million of riverboat wagering tax revenue deposited in Property Tax Replacement Fund, and as required by P.L 224-2003, \$33 million deposited in the state General Fund) has been distributed as described in this report. The balance \$21 million has been committed and will be distributed on an ongoing basis in accordance with the applicable law.

Table1 summarizes the distribution of funds from the Build Indiana Fund for all purposes for FY 2003 and shows cumulative distributions since FY 1989. *Table 2* details certain FY 2003 distributions on county-by-county basis and shows cumulative distributions since FY 1989. *Figure 2* provides a breakdown of categorical FY 2003 distributions on a percentage basis. *Table 3, 4 and 5* provide the detail of state and local distributions of the riverboat admissions and wagering taxes.

Historical Expenditure Detail

1. Excise Tax Relief: The 1990 Lottery Act amendments reduced automobile excise taxes, effective January 1, 1991. The 1991 Budget Act, however, suspended the excise tax replacement program effective December 31, 1991, after being in effect for one year. The replacement mechanism was instead used to calculate the amount that would be used for tuition support (See Note 2 below). Four years later, P.L. 25-1995 reduced automobile excise taxes by a maximum of 50% over six years. Funding to replace most, but not all, of the lost revenue was appropriated from the Lottery and Gaming Surplus Account.

In 1996, P.L. 26-1996 accelerated the automobile excise tax rate reduction, thereby implementing the entire rate cut (50% maximum) in CY 1996. The revenue required to fund this acceleration was appropriated from the State General Fund.

In 1997, P.L. 260-1997 increased the amount of funding from the Lottery and Gaming Surplus Account to replace most, but not all, of the revenue lost due to the rate reduction implemented in CY 1996. The total amount of funding from this account equals: \$139.5 million for CY 1996, \$155 million for CY 1997, \$180 million for CY 1998, \$206 million for CY 1999, \$233 million for CY 2000, and \$236.2 million for CY 2001 and each year thereafter. P.L. 186-2002 eliminated the Lottery and Gaming Surplus Account within the Build Indiana Fund and required the \$236.2 million for each calendar year to continue from the Build Indiana Fund.

2. Tuition Support: The 1991 Budget Act suspended the excise tax relief program enacted in 1990 and instead dedicated the same amount of Hoosier Lottery profits that would have been utilized for excise tax relief to provide financial support for local schools. The 1991 Budget Act provided that these funds would be used to provide supplemental grants to each school corporation in the State in CY 1992 and CY 1993. The 1993 Budget Act provided these funds would be distributed as a part of the regular tuition support distribution in CY 1994 and CY 1995. The use of lottery revenue for tuition support was discontinued on June 30, 1995. For purposes of the county-by-county detail in *Table 2*, if a school corporation serves residents in more than one county, the amount of tuition support is shown only for the county of budget review.

3. Teachers' Retirement Fund: The 1989 Lottery Act provided for annual appropriation of Hoosier Lottery Profits to help offset the unfunded liability in the Indiana Teachers' Retirement Fund. The 1991 and 1993 Budget Acts redirected these appropriations to pay current teacher pensions in fiscal years 1992 through 1995. Beginning in FY 1996 the state deposits a portion of lottery revenue into the Pension Stabilization Fund. The Pension Stabilization Fund is designed to reduce future state teacher pension expenditures. Because teacher pension payments are an obligation of the state and not local school corporations, it is not possible to allocate these lottery revenues by county. However, residents of each county benefit from this distribution. Current law requires a quarterly transfer from lottery profits to the Pension Stabilization Fund of \$7.5 million, resulting in a \$30.0 million transfer each fiscal year. The transfer occurs before surplus lottery profits are transferred to the Build Indiana Fund.

4. Police and Fire Pensions: The 1989 Lottery Act provided that annually \$ 10.0 million of Hoosier lottery profits would be used to offset the police and fire pension liabilities of cities and towns in Indiana. P.L. 273-1999 increased the transfer to police and fire pensions to \$30.0 million annually of Hoosier Lottery profits. The funds are distributed to individual communities each year in accordance with actuarial principles. Because police and fire pension payments are the responsibility of cities and towns, it is possible to calculate the benefit to each community of these distributions. The amount of police and fire pension relief, if any, shown in *Table 2* is the amount distributed from the Pension Relief Fund to the police and fire retirement accounts of communities in each county listed through June 30, 2003. As with the transfer to the Teachers' Retirement Fund, the transfer occurs before surplus lottery profits are transferred to the Build Indiana Fund.

5. Economic Development Grants: The 1990 Lottery Act amendments established the Job Creation and Economic Development (JCED) Account within the Build Indiana Fund for the purpose of supporting certain major economic development projects. A total of \$30.0 million of Hoosier Lottery profits was transferred to the JCED Account for this purpose, all of which has been distributed or obligated. The amount of economic development grants, if any, shown in *Table 2* is the amount of Hoosier Lottery profits committed by the state with respect to a specific project from the JCED Account and reviewed by the State Budget Committee.

6. Local Projects: The 1989 Lottery Act established the Build Indiana Fund, and the 1989 Budget Act appropriated \$ 86.2 million from the Build Indiana Fund for specific capital and construction projects. In 1990, the State and Local Projects Account was established within the Build Indiana Fund and an additional \$5.7 million was appropriated from this account for additional capital and construction projects. Further capital and construction project appropriation were made in 1991 (\$99.5 million), 1995 (\$46.3 million), 1997 (\$57.7 million), 1999 (\$99 million), and 2001 (\$87.6 million). In addition to being appropriated, funding of state and local capital projects must be approved by the State Budget Committee. The amount of Build Indiana Fund Local projects shown on *Table 2* represents amounts that have been previously approved and were disbursed in FY 2003. There were no new approvals of Build Indiana Fund projects in FY 2003. P.L. 186-2002 eliminated the State and Local Projects Account within the Build Indiana Fund and required the distribution for the approved project to be made from the Build Indiana Fund.

7. Indiana Technology Fund: P.L 340-1995 created the Indiana Technology Fund and appropriated \$20.0 million in FY 1996 and \$20.0 million in FY 1997 from the Build Indiana Fund Lottery and Gaming Surplus Account to the Indiana Technology Fund. These funds helped schools and local libraries connect to the Internet and expand their technology capabilities. P.L. 260-1997(ss) appropriated \$44.0 million for the 1997-1999 biennium, P.L. 273-1999 appropriated \$76.0 million for the 1999-2001 biennium, and P.L. 291-2001 appropriated \$52.5 million for the 2001-2003 biennium. The 2001-2003 appropriation provided for the following:

- \$6.0 million to the State Library and historical board for library technology projects including the INSPIRE project;
- \$4.0 million to the Intelenet Commission to provide school corporations with Internet connections and related equipment;
- \$40.0 million for technology plan grants for school corporations;
- \$2.5 million to teach school children about technical scientific instruments.

In April of 2002, the State Board of Finance transferred \$47.5 million of the \$52.5 million appropriation to the General Fund as part of the Governor's Deficit Management Plan. Actual distributions to the local entities in FY 2003 are reflected in *Table 1 and Table 2*. Disbursements to schools and school corporations are shown based on the county in which the school or school corporation's central office is located.

8. 21st Century Research and Technology Fund: P.L. 273-1999 and

P.L. 190-1999 established the Indiana 21st Century Research and Technology Fund, which provides grants and loans to support economic development. These projects include increasing the capacity of Indiana institutions of higher education, Indiana businesses, and Indiana nonprofit corporations to compete successfully for federal and private research funding. They also are intended to stimulate the transfer of research and technology into marketable products and to assist in diversifying Indiana's economy by focusing investment in biomedical research and biotechnology, information technology, and other high technology industry. The General Assembly appropriated \$50 million for the 1999-2001 biennium and \$50 million for the 2001-2003 biennium.

During FY 2002 the Budget Committee completed the approval for \$50 Million appropriated for 1999-2001 biennium. In FY 2002 administrative cost up to \$700,000 were approved and distributed for the 2001 appropriation. In total the 21st Century Research and Technology Fund has received disbursement amounting to \$49.4 million during FY1999- FY2002. In April of 2002, the 2001-2003 appropriation of \$49.3 million was transferred, by the State Board of Finance, to the General Fund as part of the Governor's Deficit Management Plan. Subsequently, P.L 192-2002 cancelled the FY 2001-2003 appropriation and instead appropriated \$15 million for FY 2003 and \$15 million for FY 2004 from the General Fund.

9. Digital Television Conversion for Indiana Public Television Stations: P.L. 272-1999 established a \$20 million appropriation for the 2000-2001 biennium to provide digital conversion grants to public television stations. \$4 million of the appropriation was transferred to the General Fund under 2002 Governor's Deficit Management Plan. In FY 2003, \$9.4 million was distributed as Digital Television Conversion Grant to Indiana Public Television Stations.

10. Indiana University-Proton Therapy: P.L. 273-1999 appropriated \$10.0 million for the 2000-2002 biennium for Indiana University's Proton Therapy Center. The Center provides precise radiation treatment for certain cancers.

11. Local Road and Street Account Distribution: P.L. 340-1996 appropriated \$30.0 million in FY 1996 and FY 1997 from the Lottery and Gaming Surplus Account for local roads and streets. It provided for the distribution of the appropriation in the same manner as the regular Motor Vehicle Highway Fund distribution to the Local Road and Street Account.

12. Purdue University - Nanotechnology: P.L. 291-2001 appropriated \$5.0 million for the 2001-2003 biennium for construction of the Purdue University Nanotechnology building. In April of 2002, the \$5.0 million appropriation was transferred, by the State Board of Finance, to the General Fund as part of the Governor's Deficit Management Plan.

13. Higher Education Technology: P.L. 291-2001 appropriated \$58.0 million for the 2001-2003 biennium for higher education technology projects. In April of 2002, \$29.0 million of this appropriation was transferred, by the State Board of Finance, to the General Fund as part of the Governor's Deficit Management Plan. P.L. 178-2002 specified that the remaining \$29.0 million be used in FY 2003 to offset a \$29.0 million reduction in university operating appropriations.

14. Property Tax Replacement Fund Transfers: P.L. 291-2001 specified that \$200.0 million be transferred from the Lottery and Gaming Surplus Account to the Property Tax Replacement Fund during FY 2002. In FY 2003 another \$175.0 million was transferred from Lottery and Gaming Surplus Account to the Property Tax Replacement Fund. The fund also receives excess revenue from riverboat wagering taxes. In FY 2003, \$294.7 million was deposited in the Property Tax Replacement Fund from the riverboat wagering tax revenue.

15. Unallocated Portions of Approved Funds: Certain category funds are approved by the Budget Committee prior to their allocation to specific projects or are not attributed to certain counties. In order to show these funds (that are "irrevocable committed"), several categories reflect funds that have been approved by the Budget Committee, but which have not yet been allocated to specific projects or counties. These unallocated amounts are shown among the "amounts not yet allocated" at the end of *Table2*.

Riverboat Admissions and Wagering Tax Distributions

Table 3 summarizes the total riverboat admissions and wagering tax distributions for FY 2003 and the cumulative amount since FY 1996. *Table 4 and 5* present these distributions as received by specific state and local units.

Table 4 shows the distribution of riverboat admissions tax to local units in FY 2003 and cumulative from FY 1996. The \$3 tax is paid by the organization that holds an owner's license for riverboat gambling operations and the tax is paid on admissions to the riverboat. The tax is collected by the Department of Revenue and deposited in the state General Fund. The admission tax monies are distributed quarterly as follows.

- 1. For riverboats in Dearborn, Harrison, La Porte, Ohio, Switzerland and Vanderburgh Counties:
 - \$1.00 to the "home dock" city or county in which boat is docked
 - \$1.00 to the county in which boat is docked
 - \$0.10 to the county convention and visitor bureau or promotion fund
 - \$0.15 to the State Fair Commission
 - \$0.10 to the Division of Mental Health and Addiction
 - \$0.65 to the Indiana Horse Racing Commission
- 2. For riverboats in Lake County:
 - \$1.00 to the "home dock" city or county in which boat is docked
 - \$1.00 to the county in which boat is docked
 - \$0.09 to the county convention and visitor bureau or promotion fund (capped at 90% of FY 2002 level)
 - \$0.10 to the N.W Indiana Law Enforcement Training Center (capped at 10% of the FY2002 level provided to the Convention Bureau)
 - \$0.15 to the State Fair Commission
 - \$0.10 to the Division of Mental Health and Addiction
 - \$0.65 to the Indiana Horse Racing Commission

P.L. 192-2002(ss) capped the above distributions at FY 2002 levels. Any shortfall in distributions has to be met through distributions from riverboat wagering tax revenues deposited in the Property Tax Replacement Fund.

- 3. In counties contiguous to Patoka Lake:
 - \$1.00 distributed equally among the counties contiguous to the lake
 - \$1.00 to the Patoka Lake Development Account
 - \$0.40 to the resource conservation and development program for Patoka Lake
 - \$0.50 to the General Fund
 - \$0.10 to the Division of Mental Health and Addiction

P.L. 192-2002(ss) did not change distribution in the counties contiguous to Patoka Lake.

Table 5 displays the riverboat wagering tax distributions to local units in FY 2003 and on a cumulative basis since FY 1996. The tax is paid by an organization that holds an owner's license for riverboat gambling operations. Beginning July 1, 2002 the tax is paid on (1) 22.5% of adjusted gross receipts if the riverboat does not implement flexible scheduling; or (2) the riverboat is subject to graduated tax rates presented in the table below if the riverboat implements flexible scheduling.

Taxable AGR Increment	Tax Rate on AGR
Earned July 1 to June 30	Increment
\$25M and under	15%
Over \$25M up to \$50M	20%
Over \$50M up to \$75M	25%
Over \$75M up to \$150M	30%
Over \$ 150M	35%

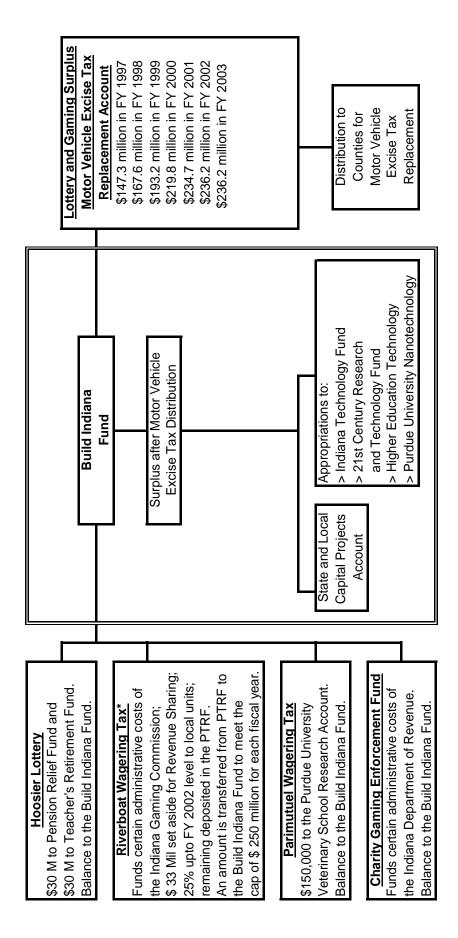
P.L. 192-2002(ss) requires the Department of Revenue to deposit the riverboat wagering tax revenue into the state Gaming Fund. The funds are first appropriated to the Indiana Gaming Commission for administrative expenses. The first \$33.0 million of the remaining tax revenue is set aside for local revenue sharing. Revenue sharing money is distributed on a per capita basis to local units in counties that do not contain a riverboat casino. After the set aside of revenue sharing, 25% of the tax remitted by a riverboat is distributed as follows:

- 1. In counties contiguous to Lake Michigan and counties along the Ohio River in which the riverboat is docked in the largest city in the county, funds are distributed to the city designated as the home dock.
- 2. In counties along the Ohio River in which the riverboat is not docked in the largest city in the county, the funds are distributed to the county in which the boat is docked.
- 3. In the counties contiguous to Patoka Lake, the funds are distributed in equal shares to each of these counties.

P.L. 192-2002 (ss) amended the existing riverboat admission and wagering tax structure and established a new system of revenue distribution that requires the amount that exceeds a city or county's FY 2002 distribution to be deposited in the Property Tax Replacement Fund.

Statutory References: The 1989 Lottery Act is P.L. 341-1989(ss), signed May 9, 1989. The 1989 Budget Act is P.L. 357-1989(ss), signed May 9, 1989. The 1990 Lottery Amendments are P.L. 33-1990, signed March 20, 1990. The 1990 Budget Amendments are P.L. 185-1990, signed March 20, 1990. The 1991 Budget Act is P.L. 240-1991 (ss2), signed June 14, 1991. The 1993 Budget Act is P.L. 277-1993(ss), passed over veto June 30, 1993, and is supplemented by P.L. 278-1993(ss), signed June 30, 1993. P.L. 25-1995, signed May 1, 1995. P.L. 26-1996, signed February 22, 1996. The 1999 Budget Act is P.L. 273-1999, signed May 13, 1999. The 2001 Budget Act is P.L. 291-2001, which passed into law without the Governor's signature. The 2002 special session deficit management and tax-restructuring act is P.L. 192-2002 (ss), which was signed July 1, 2002. The 2003 Budget Act is P.L 224-2003, signed May 8, 2003.

Figure 1 BUILD INDIANA FUND Sources and Uses for FY 2003



* Please refer to Figure 3 & 4 for Riverboat Admissions Tax and Riverboat Wagering Tax distribution details.

Figure 2 Distribution of Build Indiana Fund Fiscal Year 2003

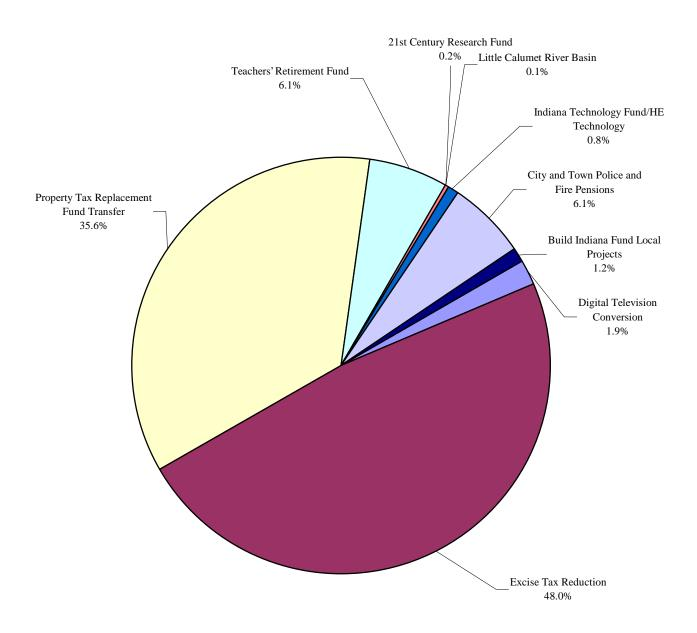
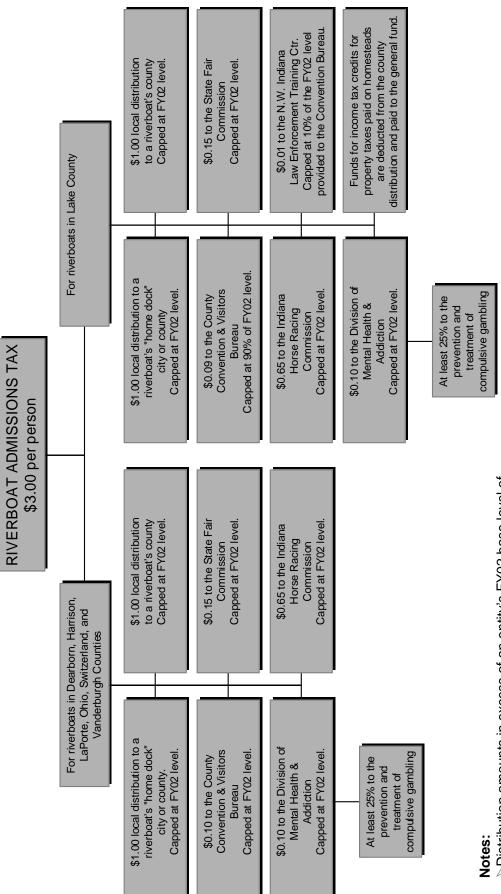
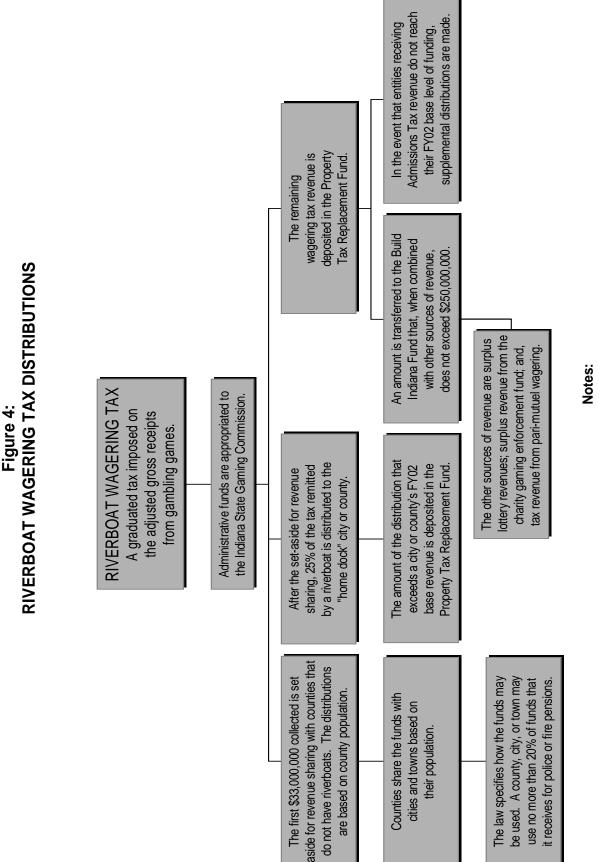


Figure 3: RIVERBOAT ADMISSIONS TAX DISTRIBUTIONS



- Distribution amounts in excess of an entity's FY02 base level of funding are paid to the property tax replacement fund.
 - This chart does not show the distributions established for a Patoka Lake riverboat.



This chart does not show the distributions established for a Patoka Lake riverboat.

15

Table 1Distribution ofBuild Indiana FundFiscal Year 2003and Cumulative: FY 1989 through FY 2003by Expenditure/Distribution Category

	Fiscal Year 2003	Cumulative Total Fiscal Years 1989 - 2003
State Totals by Expenditure/Distribution Category		
Excise Tax Reduction	236,212,440	1,579,935,884
Supplemental Tuition Support		293,207,699
City and Town Police and Fire Pensions	30,000,000	214,732,833
Job Creation and Economic Development		30,000,000
Build Indiana Fund Local Projects	5,918,856	423,698,764
Local Road and Street Account Distribution		60,000,000
Indiana Technology Fund	3,778,119	163,924,295
Teachers' Retirement Fund	30,000,000	402,600,963
21st Century Research and Techonology Fund	1,037,920	49,428,067
Digital Television Conversion for Indiana PBS Stations	9,485,524	15,992,489
Indiana University-Proton Therapy		10,000,000
Little Calumet River Basin Commission	669,413	2,334,460
Purdue University - Nanotechnology		0
Higher Education Technology	3,663	3,663
Wetlands Acquisition and Restoration		150,000
Wabash River Heritage		1,590,254
Heritage Trust		6,250,000
Indiana Department of Transportation Projects		6,156,833
Stream Pollution Control Grants		22,800,000
Board of Finance Transfer to the General Fund		247,304,622
Property Tax Replacement Fund Transfer	175,000,000	375,000,000
(Revenue Lost to the Recession of 90-91)		72,500,000
Grand Total - Build Indiana Fund Distributions	492,105,935	3,977,610,826

Table 2 Distribution of Build Indiana Fund Fiscal Year 2003 and Cumulative: FY 1989 through FY 2003 by County

Co. No.	County Name	Fiscal Year 2003	Cumulative Total Fiscal Years 1989 - 2003
1	Adams		
-	Excise Tax Reduction	956,856	6,585,312
	Supplemental Tuition Support		1,544,370
	City and Town Police and Fire Pensions	56,048	330,660
	Build Indiana Fund Local Projects		2,012,831
	Local Road and Street Account Distribution		299,509
	Indiana Technology Fund	66,646	969,140
	Total	1,079,550	11,741,822
2	Allen		
	Excise Tax Reduction	12,805,252	87,375,554
	Supplemental Tuition Support		13,905,752
	City and Town Police and Fire Pensions	2,208,035	12,436,103
	Build Indiana Fund Local Projects	383,752	17,584,926
	Local Road and Street Account Distribution		3,484,576
	Indiana Technology Fund	37,780	5,183,477
	Total	15,434,819	139,970,388
<u>3</u>	Bartholomew		
	Excise Tax Reduction	2,917,926	19,699,092
	Supplemental Tuition Support		3,277,832
	City and Town Police and Fire Pensions	338,461	1,984,093
	Job Creation and Economic Development		2,266,66
	Build Indiana Fund Local Projects		7,324,74
	Local Road and Street Account Distribution		755,58
	Indiana Technology Fund	25,753	1,454,515
	Total	3,282,140	36,762,523
<u>4</u>	Benton		
_	Excise Tax Reduction	333,054	2,370,818
	Supplemental Tuition Support		606,985
	City and Town Police and Fire Pensions		, (
	Build Indiana Fund Local Projects		924,850
	Local Road and Street Account Distribution		96,453
		36,220	410,421
	Indiana Technology Fund	30,220	410.421

<u>5</u>	Blackford		
-	Excise Tax Reduction	441,273	3,086,689
	Supplemental Tuition Support		812,813
	City and Town Police and Fire Pensions	26,910	211,288
	Build Indiana Fund Local Projects		1,998,850
	Local Road and Street Account Distribution		148,169
	Indiana Technology Fund	16,302	351,159
	Total	484,485	6,608,968
<u>6</u>	Boone		
-	Excise Tax Reduction	2,466,091	15,598,198
	Supplemental Tuition Support		2,161,371
	City and Town Police and Fire Pensions	50,081	323,315
	Build Indiana Fund Local Projects		2,778,109
	Local Road and Street Account Distribution		459,104
	Indiana Technology Fund	54,845	1,252,935
	Total	2,571,017	22,573,032
<u>7</u>	Brown		
	Excise Tax Reduction	624,909	4,087,638
	Supplemental Tuition Support		740,722
	City and Town Police and Fire Pensions		0
	Build Indiana Fund Local Projects	25,000	1,159,004
	Local Road and Street Account Distribution		156,800
	Indiana Technology Fund	16,545	433,338
	Total	666,454	6,577,502
0			
<u>8</u>	<u>Carroll</u>	700.050	5 521 070
	Excise Tax Reduction	799,050	5,531,879
	Supplemental Tuition Support	4.000	868,712
	City and Town Police and Fire Pensions	4,889	29,721
	Build Indiana Fund Local Projects		702,161
	Local Road and Street Account Distribution	02.079	197,670
	Indiana Technology Fund	23,078	518,890
	Total	827,017	7,849,033
<u>9</u>	Cass		
-	Excise Tax Reduction	1,413,291	9,755,059
	Supplemental Tuition Support	1,415,271	2,260,380
	City and Town Police and Fire Pensions	212,043	1,343,897
	Build Indiana Fund Local Projects	5,515	3,281,398
	Local Road and Street Account Distribution	5,515	396,142
	Indiana Technology Fund	35,518	960,304
	Wabash River Heritage	55,510	211,402
	Total	1,666,367	18,208,582
	1 1141	1,000,307	10,200,302

<u>10</u>	Clark		
	Excise Tax Reduction	3,650,478	23,948,719
	Supplemental Tuition Support		4,914,248
	City and Town Police and Fire Pensions	335,343	1,895,505
	Build Indiana Fund Local Projects	205,451	9,372,335
	Local Road and Street Account Distribution		949,229
	Indiana Technology Fund	47,766	1,863,773
	Total	4,239,038	42,943,809
<u>11</u>	<u>Clay</u>	007 450	(0(2 7(5
	Excise Tax Reduction	927,458	6,063,765
	Supplemental Tuition Support	43,373	1,515,188 302,373
	City and Town Police and Fire Pensions Build Indiana Fund Local Projects	45,575	1,637,778
	Local Road and Street Account Distribution		256,535
	Indiana Technology Fund	15,472	699,119
	Total	986,303	10,474,758
		700,505	10,171,750
<u>12</u>	<u>Clinton</u>		
	Excise Tax Reduction	1,181,811	8,244,051
	Supplemental Tuition Support		1,993,146
	City and Town Police and Fire Pensions	206,955	1,160,161
	Build Indiana Fund Local Projects		1,730,231
	Local Road and Street Account Distribution		325,726
	Indiana Technology Fund	49,701	1,035,219
	Total	1,438,467	14,488,534
13	Crawford		
<u>10</u>	Excise Tax Reduction	296,413	1,910,386
	Supplemental Tuition Support	2,0,110	617,386
	City and Town Police and Fire Pensions		0
	Build Indiana Fund Local Projects	5,956	1,415,324
	Local Road and Street Account Distribution	,	100,059
	Indiana Technology Fund	11,948	533,467
	Total	314,317	4,576,622
14			
<u>14</u>	Daviess Engine Ten Deduction	992 520	5 052 227
	Excise Tax Reduction	882,530	5,953,337
	Supplemental Tuition Support	50 000	1,350,582
	City and Town Police and Fire Pensions Build Indiana Fund Local Projects	50,098 81,004	361,803
	Build Indiana Fund Local Projects Local Road and Street Account Distribution	81,094	1,938,264 244,935
		35,062	244,935 677,226
	Indiana Technology Fund Total	1,048,784	10,526,147
	1 (141	1,040,704	10,320,147

<u>15</u>	<u>Dearborn</u>		
	Excise Tax Reduction	1,921,304	11,944,298
	Supplemental Tuition Support		2,562,385
	City and Town Police and Fire Pensions	34,050	224,886
	Build Indiana Fund Local Projects		1,422,109
	Local Road and Street Account Distribution		451,055
	Indiana Technology Fund	49,690	1,541,173
	Total	2,005,044	18,145,906
<u>16</u>	Decatur		
	Excise Tax Reduction	903,793	6,246,291
	Supplemental Tuition Support		1,414,236
	City and Town Police and Fire Pensions	51,138	354,747
	Build Indiana Fund Local Projects	47,776	2,326,311
	Local Road and Street Account Distribution		236,036
	Indiana Technology Fund	25,095	682,144
	Total	1,027,802	11,259,765
<u>17</u>	<u>De_Kalb</u>		
	Excise Tax Reduction	1,475,403	9,981,959
	Supplemental Tuition Support		2,151,930
	City and Town Police and Fire Pensions	22,351	160,498
	Build Indiana Fund Local Projects		1,744,815
	Local Road and Street Account Distribution		411,037
	Indiana Technology Fund	59,173	1,336,109
	Total	1,556,927	15,786,348
10	Delement		
<u>18</u>	Delaware	2,057,250	27.071.406
	Excise Tax Reduction	3,957,250	27,071,406
	Supplemental Tuition Support	700 680	6,006,536
	City and Town Police and Fire Pensions	700,680	4,019,579
	Build Indiana Fund Local Projects Local Road and Street Account Distribution	76,882	6,053,696 1,188,054
		72 200	
	Indiana Technology Fund Total	<u>72,200</u> 4,807,012	2,455,650 46,794,921
	10(2)	4,007,012	40,794,921
19	Dubois		
	Excise Tax Reduction	1,699,315	11,286,426
	Supplemental Tuition Support	, -,	1,955,731
	City and Town Police and Fire Pensions	30,009	167,603
	Build Indiana Fund Local Projects	43,292	6,293,236
	Local Road and Street Account Distribution		368,240
	Indiana Technology Fund	55,304	1,076,990
	Total	1,827,919	21,148,225
		-,,	,,0

<u>20</u>	Elkhart		
	Excise Tax Reduction	6,152,541	42,425,214
	Supplemental Tuition Support	- 7 - 7-	7,963,125
	City and Town Police and Fire Pensions	775,237	4,568,038
	Build Indiana Fund Local Projects		8,694,986
	Local Road and Street Account Distribution		1,747,760
	Indiana Technology Fund	111,815	4,068,689
	Total	7,039,593	69,467,812
01	F 4		
<u>21</u>	<u>Fayette</u> Excise Tax Reduction	816 160	6 278 140
	Supplemental Tuition Support	846,460	6,278,140 1,546,130
	City and Town Police and Fire Pensions	304,472	1,410,543
	Build Indiana Fund Local Projects	10,597	2,410,136
	Local Road and Street Account Distribution	10,357	270,661
	Indiana Technology Fund	20,318	545,094
	Total	1,181,846	12,460,703
<u>22</u>	Floyd		
	Excise Tax Reduction	2,788,412	18,829,990
	Supplemental Tuition Support		3,413,799
	City and Town Police and Fire Pensions	560,263	2,848,741
	Build Indiana Fund Local Projects	362,245	4,141,661
	Local Road and Street Account Distribution		704,153
	Indiana Technology Fund	27,245	1,273,312
	Total	3,738,165	31,211,656
23	Fountain		
_	Excise Tax Reduction	605,770	4,223,618
	Supplemental Tuition Support		1,035,238
	City and Town Police and Fire Pensions	12,793	50,507
	Build Indiana Fund Local Projects	5,235	1,145,353
	Local Road and Street Account Distribution		174,038
	Indiana Technology Fund	23,436	480,868
	Total	647,234	7,109,622
24	Franklin		
<u> </u>	Excise Tax Reduction	809,140	5,147,745
	Supplemental Tuition Support	000,110	988,045
	City and Town Police and Fire Pensions		0
	Build Indiana Fund Local Projects		1,330,000
	Local Road and Street Account Distribution		205,143
	Indiana Technology Fund	14,674	519,351
	Total	823,814	8,190,284

<u>25</u>	Fulton		
	Excise Tax Reduction	738,622	5,127,049
	Supplemental Tuition Support		857,778
	City and Town Police and Fire Pensions	15,122	78,157
	Build Indiana Fund Local Projects		1,377,539
	Local Road and Street Account Distribution		201,599
	Indiana Technology Fund	27,454	577,572
	Total	781,198	8,219,694
26	Gibson		
<u>26</u>	Excise Tax Reduction	1,315,061	8,385,691
	Supplemental Tuition Support	1,515,001	1,588,280
	City and Town Police and Fire Pensions	54,827	287,828
	Build Indiana Fund Local Projects	105,000	2,437,421
	Local Road and Street Account Distribution	100,000	314,453
	Indiana Technology Fund	56,531	782,173
	Total	1,531,419	13,795,846
<u>27</u>	<u>Grant</u>		
	Excise Tax Reduction	2,419,299	18,001,086
	Supplemental Tuition Support		4,577,783
	City and Town Police and Fire Pensions	426,008	2,795,755
	Build Indiana Fund Local Projects		6,459,831
	Local Road and Street Account Distribution		775,967
	Indiana Technology Fund	59,294	1,736,017
	Total	2,904,601	34,346,439
<u>28</u>	Greene		
	Excise Tax Reduction	1,058,850	7,208,257
	Supplemental Tuition Support	, ,	1,961,863
	City and Town Police and Fire Pensions	34,780	194,327
	Build Indiana Fund Local Projects		1,563,302
	Local Road and Street Account Distribution		306,033
	Indiana Technology Fund	44,799	1,513,518
	Total	1,138,430	12,747,301
<u>29</u>	Hamilton		
<u> </u>	Excise Tax Reduction	12,890,398	75,146,539
	Supplemental Tuition Support	12,070,570	6,261,205
	City and Town Police and Fire Pensions	183,331	1,041,550
	Build Indiana Fund Local Projects	50,000	2,556,076
	Local Road and Street Account Distribution	20,000	1,625,835
	Indiana Technology Fund	93,600	3,703,817
	Total	13,217,329	90,335,022
		, - ,	, - ,

<u>30</u>	Hancock		
	Excise Tax Reduction	3,040,967	19,220,659
	Supplemental Tuition Support		2,809,927
	City and Town Police and Fire Pensions	46,145	239,326
	Build Indiana Fund Local Projects	117,493	2,909,377
	Local Road and Street Account Distribution		575,438
	Indiana Technology Fund	45,268	1,352,738
	Total	3,249,873	27,107,465
31	Harrison		
<u>01</u>	Excise Tax Reduction	1,397,264	8,868,885
	Supplemental Tuition Support	1,577,204	1,934,236
	Build Indiana Fund Local Projects	50,000	1,381,596
	Local Road and Street Account Distribution	50,000	345,851
	Indiana Technology Fund	37,749	1,191,728
	Total	1,485,013	13,722,296
<u>32</u>	Hendricks		
	Excise Tax Reduction	5,788,878	34,446,615
	Supplemental Tuition Support	5,700,070	4,619,002
	City and Town Police and Fire Pensions	50,928	250,680
	Job Creation and Economic Development	50,720	3,930,485
	Build Indiana Fund Local Projects	89,917	3,640,282
	Local Road and Street Account Distribution	0),)17	952,947
	Indiana Technology Fund	99,767	2,401,901
	Total	6,029,489	50,241,911
		0,025,105	
<u>33</u>	Henry		
	Excise Tax Reduction	1,994,028	13,894,473
	Supplemental Tuition Support	_,,,,,	2,919,814
	City and Town Police and Fire Pensions	221,696	1,323,051
	Build Indiana Fund Local Projects	39,042	5,336,639
	Local Road and Street Account Distribution	07,012	540,849
	Indiana Technology Fund	60,405	1,363,581
	Total	2,315,171	25,378,407
<u>34</u>	Howard		
	Excise Tax Reduction	4,169,719	28,355,533
	Supplemental Tuition Support	.,, ,,	4,270,066
	City and Town Police and Fire Pensions	881,112	5,249,724
	Job Creation and Economic Development		1,800,000
	Build Indiana Fund Local Projects	32,110	4,338,583
	Local Road and Street Account Distribution	52,110	915,100
	Indiana Technology Fund	51,145	1,867,076
	Total	5,134,087	46,796,083
	A V 1114	5,154,007	10,770,005

<u>35</u>	Huntington		
_	Excise Tax Reduction	1,359,766	9,312,750
	Supplemental Tuition Support		2,100,520
	City and Town Police and Fire Pensions	231,256	1,373,401
	Build Indiana Fund Local Projects	80,251	2,159,987
	Local Road and Street Account Distribution		373,281
	Indiana Technology Fund	39,029	885,437
	Total	1,710,302	16,205,376
<u>36</u>	Jackson	1 402 054	0.077.505
	Excise Tax Reduction	1,483,954	9,867,535
	Supplemental Tuition Support	100 795	2,021,485
	City and Town Police and Fire Pensions	109,785	650,602
	Build Indiana Fund Local Projects		2,331,097
	Local Road and Street Account Distribution	12 790	397,801
	Indiana Technology Fund Total	43,789 1,637,528	1,152,337
	10(21	1,037,328	16,420,857
<u>37</u>	Jasper_		
<u>51</u>	Excise Tax Reduction	1,238,966	8,077,452
	Supplemental Tuition Support	1,230,700	1,166,268
	City and Town Police and Fire Pensions		2,830
	Build Indiana Fund Local Projects		2,558,949
	Local Road and Street Account Distribution		287,833
	Indiana Technology Fund	23,672	784,297
	Total	1,262,638	12,877,629
<u>38</u>	Jay		
	Excise Tax Reduction	618,643	4,241,165
	Supplemental Tuition Support		1,310,482
	City and Town Police and Fire Pensions	31,464	205,720
	Build Indiana Fund Local Projects		3,337,620
	Local Road and Street Account Distribution		221,516
	Indiana Technology Fund	20,187	592,427
	Total	670,294	9,908,930
39	Jefferson		
<u> 37</u>	Excise Tax Reduction	1,059,858	7,112,161
	Supplemental Tuition Support	1,057,050	1,548,854
	City and Town Police and Fire Pensions	45,605	250,724
	Build Indiana Fund Local Projects	50,000	1,426,048
	Local Road and Street Account Distribution	50,000	290,948
	Indiana Technology Fund	19,787	847,465
	Total	1,175,249	11,476,199
			,,.,.,,,,,,,,,,,,,,,,,,,,,,,,,,,,,

<u>40</u>	Jennings		
	Excise Tax Reduction	824,904	5,428,624
	Supplemental Tuition Support		1,448,874
	City and Town Police and Fire Pensions	16,685	101,517
	Build Indiana Fund Local Projects		1,668,570
	Local Road and Street Account Distribution		237,856
	Indiana Technology Fund	16,008	1,058,474
	Total	857,598	9,943,916
<u>41</u>	Johnson		
	Excise Tax Reduction	5,632,748	35,149,030
	Supplemental Tuition Support		5,282,940
	City and Town Police and Fire Pensions	94,251	472,378
	Build Indiana Fund Local Projects	183,053	5,655,070
	Local Road and Street Account Distribution		1,075,057
	Indiana Technology Fund	85,302	2,470,934
	Total	5,995,354	50,105,409
<u>42</u>	Knox	1 202 0 41	
	Excise Tax Reduction	1,282,041	8,757,263
	Supplemental Tuition Support	100.076	2,024,017
	City and Town Police and Fire Pensions	120,976	843,978
	Build Indiana Fund Local Projects	85,130	2,018,755
	Local Road and Street Account Distribution	21.059	371,615
	Indiana Technology Fund	31,958	1,183,417
	Wabash River Heritage	1.520.100	268,994
	Total	1,520,106	15,468,040
43	Kosciusko		
<u></u>	Excise Tax Reduction	2,706,482	18,468,589
	Supplemental Tuition Support	2,700,402	3,491,066
	City and Town Police and Fire Pensions	67,507	381,805
	Build Indiana Fund Local Projects	116,777	9,773,504
	Local Road and Street Account Distribution	110,777	742,974
	Indiana Technology Fund	56,815	2,093,188
	Total	2,947,580	34,951,125
			i
<u>44</u>	Lagrange		
	Excise Tax Reduction	890,208	6,044,558
	Supplemental Tuition Support		1,256,041
	City and Town Police and Fire Pensions		0
	Build Indiana Fund Local Projects	35,000	7,352,372
	Local Road and Street Account Distribution		240,204
	Indiana Technology Fund	28,350	674,650
	Total	953,558	15,567,825

45	Lake		
	Excise Tax Reduction	17,329,773	115,115,833
	Supplemental Tuition Support	, ,	29,080,529
	City and Town Police and Fire Pensions	4,674,975	28,249,866
	Build Indiana Fund Local Projects	342,546	36,340,759
	Local Road and Street Account Distribution		4,694,735
	Indiana Technology Fund	173,407	15,359,393
	Total	22,520,701	228,841,115
<u>46</u>	La_Porte		
	Excise Tax Reduction	4,137,355	28,765,675
	Supplemental Tuition Support		5,737,825
	City and Town Police and Fire Pensions	651,288	4,026,060
	Build Indiana Fund Local Projects	91,452	13,576,449
	Local Road and Street Account Distribution		1,165,245
	Indiana Technology Fund	53,708	2,338,257
	Total	4,933,803	55,609,511
<u>47</u>	Lawrence		
	Excise Tax Reduction	1,707,608	11,415,529
	Supplemental Tuition Support		2,448,566
	City and Town Police and Fire Pensions	147,172	1,040,403
	Build Indiana Fund Local Projects	97,500	2,141,709
	Local Road and Street Account Distribution		437,640
	Indiana Technology Fund	30,398	1,747,939
	Total	1,982,678	19,231,786
48	Madison		
-10	Excise Tax Reduction	5,423,839	38,029,368
	Supplemental Tuition Support	0,120,000	7,182,410
	City and Town Police and Fire Pensions	1,128,660	6,451,481
	Build Indiana Fund Local Projects	54,283	6,949,173
	Local Road and Street Account Distribution	0.,200	1,400,432
	Indiana Technology Fund	63,840	3,207,678
	Total	6,670,621	63,220,541
<u>49</u>	Marion		
	Excise Tax Reduction	33,820,210	233,664,277
	Supplemental Tuition Support		36,075,483
	City and Town Police and Fire Pensions	7,208,247	39,555,075
	Job Creation and Economic Development		20,200,000
	Build Indiana Fund Local Projects	1,171,040	43,686,298
	Local Road and Street Account Distribution		9,015,621
	Indiana Technology Fund	148,442	13,389,848
	Total	42,347,939	395,586,602

<u>50</u>	Marshall		
<u></u>	Excise Tax Reduction	1,621,205	10,907,908
	Supplemental Tuition Support	, - ,	2,728,044
	City and Town Police and Fire Pensions	38,452	246,253
	Build Indiana Fund Local Projects		3,605,357
	Local Road and Street Account Distribution		437,700
	Indiana Technology Fund	63,720	1,073,509
	Total	1,723,377	18,998,771
51	Martin		
<u></u>	Excise Tax Reduction	324,184	2,254,247
	Supplemental Tuition Support	021,101	667,838
	City and Town Police and Fire Pensions	10,676	61,238
	Build Indiana Fund Local Projects	-)	1,435,910
	Local Road and Street Account Distribution		99,810
	Indiana Technology Fund	23,648	530,538
	Total	358,507	5,049,580
<u>52</u>	<u>Miami</u>	1 200 000	
	Excise Tax Reduction	1,299,989	8,852,278
	Supplemental Tuition Support	174.265	2,341,833
	City and Town Police and Fire Pensions	174,265	996,821
	Build Indiana Fund Local Projects Local Road and Street Account Distribution		1,171,780
		26 195	352,708
	Indiana Technology Fund Total	<u> </u>	1,475,670 15,191,090
	10(4)	1,510,459	15,191,090
<u>53</u>	Monroe		
	Excise Tax Reduction	3,696,126	24,419,298
	Supplemental Tuition Support		3,711,526
	City and Town Police and Fire Pensions	379,201	2,275,094
	Build Indiana Fund Local Projects	16,429	5,362,695
	Local Road and Street Account Distribution	00 0 <i>7 7</i>	1,006,252
	Indiana Technology Fund	23,355	1,514,087
	Total	4,115,111	38,288,952
54	Montgomery		
	Excise Tax Reduction	1,291,888	8,944,757
	Supplemental Tuition Support		1,765,798
	City and Town Police and Fire Pensions	134,901	837,262
	Build Indiana Fund Local Projects	17,500	2,499,023
	Local Road and Street Account Distribution		359,012
	Indiana Technology Fund	43,328	946,112
	Total	1,487,617	15,351,964

<u>55</u>	Morgan		
	Excise Tax Reduction	2,835,982	18,294,163
	Supplemental Tuition Support		3,493,479
	City and Town Police and Fire Pensions	55,673	375,255
	Build Indiana Fund Local Projects		2,618,383
	Local Road and Street Account Distribution		630,692
	Indiana Technology Fund	35,910	1,614,107
	Total	2,927,565	27,026,079
<u>56</u>	Newton		
	Excise Tax Reduction	559,435	3,805,455
	Supplemental Tuition Support		878,432
	City and Town Police and Fire Pensions		0
	Build Indiana Fund Local Projects		2,492,988
	Local Road and Street Account Distribution		150,822
	Indiana Technology Fund	29,027	559,285
	Total	588,461	7,886,981
<u>57</u>	Noble		
	Excise Tax Reduction	1,478,702	10,207,430
	Supplemental Tuition Support		2,324,521
	City and Town Police and Fire Pensions	21,641	159,120
	Build Indiana Fund Local Projects		3,366,326
	Local Road and Street Account Distribution		410,072
	Indiana Technology Fund	40,782	1,134,753
	Total	1,541,124	17,602,221
-0			
<u>58</u>	<u>Ohio</u>	010.004	1 200 021
	Excise Tax Reduction	212,824	1,389,931
	Supplemental Tuition Support		345,335
	City and Town Police and Fire Pensions		0
	Build Indiana Fund Local Projects		325,067
	Local Road and Street Account Distribution	10.505	54,612
	Indiana Technology Fund	18,525	299,915
	Total	231,350	2,414,861
59	Orange		
	Excise Tax Reduction	628,093	4,099,467
	Supplemental Tuition Support	,	1,105,941
	City and Town Police and Fire Pensions		0
	Build Indiana Fund Local Projects		1,059,944
	Local Road and Street Account Distribution		173,183
	Indiana Technology Fund	36,553	779,449
	Total	664,646	7,217,984
	4 VIII		7,217,704

<u>60</u>	Owen		
<u></u>	Excise Tax Reduction	658,030	4,330,938
	Supplemental Tuition Support		1,012,737
	City and Town Police and Fire Pensions		0
	Build Indiana Fund Local Projects	20,268	1,138,709
	Local Road and Street Account Distribution		186,703
	Indiana Technology Fund	15,513	758,392
	Total	693,811	7,427,479
61	Parke		
<u> </u>	Excise Tax Reduction	570,719	3,822,119
	Supplemental Tuition Support		823,801
	City and Town Police and Fire Pensions		0
	Build Indiana Fund Local Projects	47,298	789,788
	Local Road and Street Account Distribution		147,344
	Indiana Technology Fund	29,462	645,528
	Total	647,478	6,228,579
<u>62</u>	Perry		
02	Excise Tax Reduction	623,650	4,110,222
	Supplemental Tuition Support	025,050	1,181,805
	City and Town Police and Fire Pensions	13,779	80,250
	Build Indiana Fund Local Projects	- ,	3,009,321
	Local Road and Street Account Distribution		172,988
	Indiana Technology Fund	32,547	779,193
	Total	669,977	9,333,780
<u>63</u>	Pike		
05	Excise Tax Reduction	427,815	2,897,953
	Supplemental Tuition Support	127,015	505,836
	City and Town Police and Fire Pensions	1,579	13,153
	Build Indiana Fund Local Projects	7	1,446,943
	Local Road and Street Account Distribution		122,469
	Indiana Technology Fund	12,488	317,137
	Total	441,882	5,303,491
64	Porter_		
04	Excise Tax Reduction	6,724,291	44,434,483
	Supplemental Tuition Support	0,7 = 1,27 1	7,357,227
	City and Town Police and Fire Pensions	303,095	1,656,503
	Build Indiana Fund Local Projects	182,408	14,500,451
	Local Road and Street Account Distribution	,	1,461,558
	Indiana Technology Fund	76,305	3,215,399
	Total	7,286,099	72,625,621

Excise Tax Reduction $1,126,626$ $7,357,521$ Supplemental Tuition Support $1,078,029$ City and Town Police and Fire Pensions $28,462$ Local Road and Street Account Distribution $255,932$ Indiana Technology Fund 37914 Total $1,219,931$ Excise Tax Reduction $480,139$ Supplemental Tuition Support $728,182$ City and Town Police and Fire Pensions 0 Build Indiana Fund Local Projects $765,154$ Local Road and Street Account Distribution $131,620$ Indiana Technology Fund $728,182$ City and Town Police and Fire Pensions 0 Build Indiana Fund Local Projects $765,154$ Local Road and Street Account Distribution $131,620$ Indiana Technology Fund $28,010$ 480,139 $3,324,669$ Supplemental Tuition Support $1,262,205$ Supplemental Tuition Support $1,906,393$ City and Town Police and Fire Pensions $33,404$ 234,120 $508,148$ Build Indiana Fund Local Projects $4,700$ Local Road and Street Account Distribution $301,888$ Indiana Technology Fund $1,350,496$ Local Road and Street Account Distribution $133,604$ Local Road and Street Account Distribution $1,300,528$ Total $1,280,496$ Supplemental Tuition Support $1,683,226$ City and Town Police and Fire Pensions $166,549$ Build Indiana Fund Local Projects $183,320$ Local Road and Street Account Distribution $1,221,$	<u>65</u>	Posey		
Supplemental Tuition Support $1,078,029$ City and Town Police and Fire Pensions $28,462$ $199,207$ Build Indiana Fund Local Projects $26,929$ $3,836,183$ Local Road and Street Account Distribution $37,914$ $753,931$ Total $1,219,931$ $13,480,803$ 66Pulaski $80,139$ $3,381,122$ Supplemental Tuition Support $728,182$ $728,182$ City and Town Police and Fire Pensions 0 0 Build Indiana Fund Local Projects $765,154$ Local Road and Street Account Distribution $131,620$ Indiana Technology Fund $28,010$ $493,287$ Total $28,010$ $493,287$ Total $28,010$ $493,287$ Total $28,010$ $493,287$ Total $5,499,364$ $5,499,364$ 67Putnam $1,262,205$ $8,324,669$ Supplemental Tuition Support $1,906,393$ $1,906,393$ City and Town Police and Fire Pensions $33,404$ $234,120$ Build Indiana Find Local Projects $4,700$ $1,008,802$ Local Road and Street Account Distribution $1,350,496$ $12,806,400$ Build Indiana Find Local ProjectsIndiana Technology Fund $1,668,326$ City and Town Police and Fire Pensions $166,549$ Build Indiama Find Local Fire Pensions $166,549$ Build Indiana Find Local Fire Pensions $166,549$ Build Indiana Find Local Fire Pensions $166,549$ Build Indiama Find Local Fire Pensions $166,549$	00		1.126.626	7,357,521
City and Town Police and Fire Pensions $28,462$ $199,207$ Build Indiana Fund Local Projects $26,929$ $3.836,183$ Local Road and Street Account Distribution $255,932$ Indiana Technology Fund $37,914$ $753,931$ Total $1,219,931$ $13,480,803$ 66Pulaski $80,139$ $3,381,122$ Supplemental Tuition Support $728,182$ $765,154$ Local Road and Street Account Distribution $131,620$ $131,620$ Indiana Technology Fund $28,010$ $493,287$ Total $508,148$ $5,499,364$ 67Putnam $1,262,205$ $8,324,669$ Supplemental Tuition Support $1,262,205$ $8,324,669$ Local Road and Street Account Distribution $1,262,205$ $8,224,669$ Supplemental Tuition Support $1,262,205$ $8,24,400$ Indiana Technology Fund $1,262$		Supplemental Tuition Support	, , , - , -	
Build Indiana Fund Local Projects $26,929$ $3,836,183$ Local Road and Street Account Distribution $255,932$ $255,932$ Indiana Technology Fund $1,219,931$ $1,3480,803$ 66 Pulaski $480,139$ $3,381,122$ Supplemental Tuition Support $728,182$ 0 City and Town Police and Fire Pensions 0 Build Indiana Fund Local Projects $765,154$ Local Road and Street Account Distribution $131,620$ Indiana Technology Fund $28,010$ $493,287$ Total $508,148$ $5,499,364$ 67 Putnam $1,262,205$ $8,324,669$ Supplemental Tuition Support $1,906,393$ $1,906,393$ City and Town Police and Fire Pensions $33,404$ $234,120$ Build Indiana Fund Local Projects $4,700$ $1,008,802$ Local Road and Street Account Distribution $30,187$ $1,030,528$ Indiana Technology Fund $5,640,372$ $166,549$ $455,015$ Build Indiana Fund Local Projects $183,320$ $2,652,001$ Local Road and Street Account Distribution $284,140$ $1,241,403$ $11,248,094$ 69Randolph $838,459$ $5,640,372$ Generation $838,759$ $5,640,372$ $83,075$ $847,640$ Total $1,224,1403$ $11,548,094$ $244,403$ Indiana Technology Fund $53,075$ $847,640$ $728,140$ Indiana Technology Fund $53,075$ $847,640$ Duild Indiana Fund Local Projects $1,578,663$ $7,294$ $41,5$		••• •••	28,462	
Indiana Technology Fund37,914753,931Total1,219,93113,480,80366Pulaski1Excise Tax Reduction480,1393,381,122Supplemental Tuition Support728,182City and Town Police and Fire Pensions0Build Indiana Fund Local Projects765,154Local Road and Street Account Distribution131,620Indiana Technology Fund28,010480,139493,287Total508,14854,99,364508,14867PutnamExcise Tax Reduction1,262,2058,324,669Supplemental Tuition Support1,262,2058,3404234,120Build Indiana Fund Local Projects4,700Local Road and Street Account Distribution301,888Indiana Technology Fund50,187Total1,350,49612,806,40013,50,49668RandolphExcise Tax Reduction838,4595,640,372Supplemental Tuition Support1,0101,250,49612,806,40013,307568RandolphExcise Tax Reduction28,14010,008,0371,668,326City and Town Police and Fire Pensions166,54910,012,0156,739,04650,017284,140Indiana Technology Fund53,075847,6401,241,40311,548,0941,241,40369RipleyExcise Tax Reduction1,020,3156,739,046Supplemental Tuition Support <th></th> <th></th> <th>26,929</th> <th>3,836,183</th>			26,929	3,836,183
Total $1,219,931$ $13,480,803$ 66Pulaski $1,219,931$ $13,480,803$ 67Excise Tax Reduction $480,139$ $3,381,122$ Supplemental Tuition Support 0 0 Build Indiana Fund Local Projects $765,154$ Local Road and Street Account Distribution $131,620$ Indiana Technology Fund $28,010$ $493,287$ Total $508,148$ $5,499,364$ 67Putnam $1,262,205$ $8,324,669$ Supplemental Tuition Support $1,906,393$ $23,404$ City and Town Police and Fire Pensions $33,404$ $234,120$ Build Indiana Fund Local Projects $4,700$ $1,008,802$ Local Road and Street Account Distribution $301,888$ $1,350,496$ Indiana Technology Fund $50,187$ $1,030,528$ Total $5,0187$ $1,030,528$ Total $1,2806,400$ $28,010$ 68Randolph $838,459$ $5,640,372$ Supplemental Tuition Support $1665,549$ $455,015$ Build Indiana Technology Fund $53,075$ $847,640$ Total $1,241,403$ $11,548,094$ 69Ripey $262,201$ $1,578,663$ City and Town Police and Fire Pensions $1,020,315$ $6,739,046$ Supplemental Tuition Support $1,578,663$ $1,578,663$ City and Town Police and Fire Pensions $7,294$ $41,518$ Build Indiana Technology Fund $1,578,663$ $1,578,663$ City and Town Police and Fire Pensions $7,294$ $41,518$ <th></th> <th>Local Road and Street Account Distribution</th> <th></th> <th>255,932</th>		Local Road and Street Account Distribution		255,932
66 Pulaski Excise Tax Reduction 480,139 3,381,122 Supplemental Tuition Support 0 Build Indiana Fund Local Projects 765,154 Local Road and Street Account Distribution 131,620 Indiana Technology Fund 28,010 493,287 70tal 67 Putnam Excise Tax Reduction 1,262,205 Supplemental Tuition Support 1,906,393 City and Town Police and Fire Pensions 33,404 Build Indiana Fund Local Projects 4,700 Local Road and Street Account Distribution 301,888 Indiana Technology Fund 50,1187 1,030,528 10,030,528 Total 50,187 1,030,528 1,030,528 Total 1,350,496 12,806,400 10,88,259 68 Randolph Excise Tax Reduction 838,459 Supplemental Tuition Support 1,668,326 City and Town Police and Fire Pensions 166,549 Build Indiana Technology Fund 23,075 Supplemental Tuition Support 1,668,326 City and Town		Indiana Technology Fund	37,914	753,931
Excise Tax Reduction $480,139$ $3,381,122$ Supplemental Tuition Support728,182City and Town Police and Fire Pensions0Build Indiana Fund Local Projects765,154Local Road and Street Account Distribution131,620Indiana Technology Fund28,010Excise Tax Reduction1,262,205Supplemental Tuition Support1,906,393City and Town Police and Fire Pensions33,404234,120Build Indiana Fund Local ProjectsLocal Road and Street Account Distribution301,888Indiana Technology Fund50,187Total1,262,205Build Indiana Fund Local Projects4,700Local Road and Street Account Distribution301,888Indiana Technology Fund50,187Total1,350,496Excise Tax Reduction838,459Supplemental Tuition Support1,668,326City and Town Police and Fire Pensions166,549Build Indiana Fund Local Projects183,320Local Road and Street Account Distribution284,140Indiana Technology Fund23,075Build Indiana Fund Local Projects183,320Local Road and Street Account Distribution284,140Indiana Technology Fund1,241,403Total1,241,403 69 RipleyExcise Tax Reduction1,020,315Supplemental Tuition Support1,578,663City and Town Police and Fire Pensions7,294Al,518Builid Indiana Fund Local ProjectsLocal Road and Street Account D		Total	1,219,931	13,480,803
Excise Tax Reduction $480,139$ $3,381,122$ Supplemental Tuition Support728,182City and Town Police and Fire Pensions0Build Indiana Fund Local Projects765,154Local Road and Street Account Distribution131,620Indiana Technology Fund28,010Excise Tax Reduction1,262,205Supplemental Tuition Support1,906,393City and Town Police and Fire Pensions33,404234,120Build Indiana Fund Local ProjectsLocal Road and Street Account Distribution301,888Indiana Technology Fund50,187Total1,262,205Build Indiana Fund Local Projects4,700Local Road and Street Account Distribution301,888Indiana Technology Fund50,187Total1,350,496Excise Tax Reduction838,459Supplemental Tuition Support1,668,326City and Town Police and Fire Pensions166,549Build Indiana Fund Local Projects183,320Local Road and Street Account Distribution284,140Indiana Technology Fund23,075Build Indiana Fund Local Projects183,320Local Road and Street Account Distribution284,140Indiana Technology Fund1,241,403Total1,241,403 69 RipleyExcise Tax Reduction1,020,315Supplemental Tuition Support1,578,663City and Town Police and Fire Pensions7,294Al,518Builid Indiana Fund Local ProjectsLocal Road and Street Account D	66	Pulaski		
Supplemental Tuition Support728,182City and Town Police and Fire Pensions0Build Indiana Fund Local Projects765,154Local Road and Street Account Distribution131,620Indiana Technology Fund28,010493,287493,287Total508,1485,499,3645,499,36467PutnamExcise Tax Reduction1,262,2058,324,669Supplemental Tuition Support1,906,3931,906,393City and Town Police and Fire Pensions33,404234,120Build Indiana Fund Local ProjectsLocal Road and Street Account Distribution301,888Indiana Technology Fund50,1871,030,5281,030,528Total1,2806,40068RandolphExcise Tax Reduction838,459Supplemental Tuition Support1,668,326City and Town Police and Fire Pensions166,549455,015Build Indiana Fund Local ProjectsLocal Road and Street Account Distribution284,140Indiana Technology Fund23,075Build Indiana Tuchnology Fund53,075Att,140311,548,094Otal69Riplew1,020,315Excise Tax Reduction1,020,315Supplemental Tuition Support1,578,663City and Town Police and Fire Pensions7,29441,518Build Indiana Fund Local Projects1,844,623Local Road and Street Account Distribution1,578,663City and Town Police and Fi	00		480,139	3.381.122
City and Town Police and Fire Pensions0Build Indiana Fund Local Projects765,154Local Road and Street Account Distribution131,620Indiana Technology Fund $28,010$ 493,287 $508,148$ Total $28,010$ 67PutnamExcise Tax Reduction1,262,2058,324,669Supplemental Tuition Support1,906,393City and Town Police and Fire Pensions33,404Build Indiana Fund Local Projects4,700Local Road and Street Account Distribution301,888Indiana Technology Fund50,187Total1,350,49668RandolphExcise Tax Reduction $838,459$ 5,640,372Supplemental Tuition SupportSupplemental Tuition Support1,668,326City and Town Police and Fire Pensions166,549455,015Build Indiana Fund Local ProjectsBuild Indiana Fund Local Projects183,320City and Town Police and Fire Pensions1,668,326City and Town Police and Fire Pensions1,020,31569RipleyExcise Tax Reduction53,075847,6401,241,40311,548,0941,51869KipleyExcise Tax Reduction1,020,31567,39,04653,07568,444,6231,244,62369Kipley80,444,46331,548,6447,57441,51881,4141,578,663City and Town Police and Fire Pensions7,29461,518Build Indiana			,	
Build Indiana Fund Local Projects765,154Local Road and Street Account Distribution131,620Indiana Technology Fund $28,010$ $493,287$ Total $508,148$ $5,499,364$ 67 PutnamExcise Tax Reduction $1,262,205$ $8,324,669$ Supplemental Tuition Support $1,906,393$ $1,906,393$ City and Town Police and Fire Pensions $33,404$ $234,120$ Build Indiana Fund Local Projects $4,700$ $1,008,802$ Local Road and Street Account Distribution $50,187$ $1,350,496$ Indiana Technology Fund $1,350,496$ $1,2806,400$ City and Town Police and Fire PensionsBuild Indiana Technology Fund $1,350,496$ Indiana Technology Fund $1,350,496$ Local Road and Street Account Distribution $166,549$ Excise Tax Reduction $838,459$ Supplemental Tuition Support $1,668,326$ City and Town Police and Fire Pensions $166,549$ Holdiana Fund Local Projects $1,241,403$ Indiana Technology Fund $53,075$ Build Indiana Fund Local Projects $1,020,315$ City and Town Police and Fire Pensions $7,294$ Alt,518Build Indiana Fund Local Projects $1,548,663$ City and Town Police and Fire Pensions $7,294$ Alt,623Local Road and Street Account Distribution $271,557$				
Indiana Technology Fund 28,010 493,287 Total 508,148 5,499,364 67 Putnam 1,262,205 8,324,669 Supplemental Tuition Support 1,906,393 1,906,393 City and Town Police and Fire Pensions 33,404 234,120 Build Indiana Fund Local Projects 4,700 1,008,802 Local Road and Street Account Distribution 301,888 Indiana Technology Fund 1,350,496 Total 50,187 1,030,528 1,350,496 12,806,400 68 Randolph 5,640,372 5,640,372 Excise Tax Reduction 838,459 5,640,372 Supplemental Tuition Support 1,668,326 1,668,326 City and Town Police and Fire Pensions 166,549 455,015 Build Indiana Fund Local Projects 183,320 2,652,601 Local Road and Street Account Distribution 284,140 1,241,403 11,548,094 69 Ripley Excise Tax Reduction 1,020,315 6,739,046 Supplemental Tuition Support 1,578,663 1,578,663 1,578,663 <th></th> <th></th> <th></th> <th>765,154</th>				765,154
Total 508,148 5,499,364 67 Putnam 1,262,205 8,324,669 Supplemental Tuition Support 1,906,393 1,906,393 City and Town Police and Fire Pensions 33,404 234,120 Build Indiana Fund Local Projects 4,700 1,008,802 Local Road and Street Account Distribution 301,888 1,030,528 Total 50,187 1,030,528 Total 50,187 1,030,528 Total 50,187 1,030,528 Total 50,187 1,030,528 Total 1,550,496 12,806,400 68 Randolph 838,459 5,640,372 Supplemental Tuition Support 1,668,326 1,668,326 City and Town Police and Fire Pensions 166,549 455,015 Build Indiana Fund Local Projects 183,320 2,652,601 Local Road and Street Account Distribution 284,140 1,241,403 11,548,094 69 Ripley 1,020,315 6,739,046 50,99,046 Supplemental Tuition Support 1,020,315		Local Road and Street Account Distribution		131,620
67 Putnam Excise Tax Reduction 1,262,205 8,324,669 Supplemental Tuition Support 1,906,393 City and Town Police and Fire Pensions 33,404 234,120 Build Indiana Fund Local Projects 4,700 1,008,802 Local Road and Street Account Distribution 301,888 Indiana Technology Fund 50,187 1,030,528 Total 50,187 1,030,528 68 Randolph 838,459 5,640,372 Supplemental Tuition Support 1,668,326 1,668,326 City and Town Police and Fire Pensions 166,549 455,015 Build Indiana Fund Local Projects 183,320 2,652,601 Local Road and Street Account Distribution 284,140 1,241,403 11,548,094 Indiana Technology Fund 53,075 847,640 1,241,403 11,548,094 69 Ripley Excise Tax Reduction 1,020,315 6,739,046 Supplemental Tuition Support 1,020,315 6,739,046 Supplemental Tuition Support 1,578,663 1,578,663 City and Town Police and Fire Pensions 7,294 41,518		Indiana Technology Fund	28,010	493,287
Excise Tax Reduction $1,262,205$ $8,324,669$ Supplemental Tuition Support $1,906,393$ City and Town Police and Fire Pensions $33,404$ $234,120$ Build Indiana Fund Local Projects $4,700$ $1,008,802$ Local Road and Street Account Distribution $301,888$ Indiana Technology Fund $50,187$ $1,030,528$ Total $50,187$ $1,030,528$ Indiana Technology Fund $50,187$ $1,030,528$ Total $1,350,496$ $12,806,400$ 68Randolph $838,459$ $5,640,372$ Supplemental Tuition Support $1,668,326$ $1,665,49$ City and Town Police and Fire Pensions $166,549$ $455,015$ Build Indiana Fund Local Projects $183,320$ $2,652,601$ Local Road and Street Account Distribution $284,140$ $11,241,403$ Indiana Technology Fund $53,075$ $847,640$ Total $1,221,403$ $11,548,094$ 69Ripley $1,020,315$ $6,739,046$ Supplemental Tuition Support $1,578,663$ $1,578,663$ City and Town Police and Fire Pensions $7,294$ $41,518$ Build Indiana Fund Local Projects $1,844,623$ $271,557$		Total	508,148	5,499,364
Excise Tax Reduction $1,262,205$ $8,324,669$ Supplemental Tuition Support $1,906,393$ City and Town Police and Fire Pensions $33,404$ $234,120$ Build Indiana Fund Local Projects $4,700$ $1,008,802$ Local Road and Street Account Distribution $301,888$ Indiana Technology Fund $50,187$ $1,030,528$ Total $50,187$ $1,030,528$ Indiana Technology Fund $50,187$ $1,030,528$ Total $1,350,496$ $12,806,400$ 68Randolph $838,459$ $5,640,372$ Supplemental Tuition Support $1,668,326$ $1,665,49$ City and Town Police and Fire Pensions $166,549$ $455,015$ Build Indiana Fund Local Projects $183,320$ $2,652,601$ Local Road and Street Account Distribution $284,140$ $11,241,403$ Indiana Technology Fund $53,075$ $847,640$ Total $1,221,403$ $11,548,094$ 69Ripley $1,020,315$ $6,739,046$ Supplemental Tuition Support $1,578,663$ $1,578,663$ City and Town Police and Fire Pensions $7,294$ $41,518$ Build Indiana Fund Local Projects $1,844,623$ $271,557$	67	Putnam		
Supplemental Tuition Support1,906,393City and Town Police and Fire Pensions33,404234,120Build Indiana Fund Local Projects4,7001,008,802Local Road and Street Account Distribution301,888Indiana Technology Fund50,1871,030,528Total1,350,49612,806,40068Randolph1,668,326Excise Tax Reduction838,4595,640,372Supplemental Tuition Support1,668,326City and Town Police and Fire Pensions166,549455,0158uild Indiana Fund Local Projects183,320Local Road and Street Account Distribution284,140Indiana Technology Fund53,075847,640Total1,241,40311,548,094Ge RipleyExcise Tax Reduction1,020,3156,739,046Supplemental Tuition Support1,578,6631,578,663City and Town Police and Fire Pensions7,29441,518Build Indiana Fund Local Projects1,920,3156,739,046Supplemental Tuition Support1,578,6631,578,663City and Town Police and Fire Pensions7,29441,518Build Indiana Fund Local Projects1,844,6231,844,623Local Road and Street Account Distribution271,557	<u>07</u>		1 262 205	8 324 669
City and Town Police and Fire Pensions $33,404$ $234,120$ Build Indiana Fund Local Projects $4,700$ $1.008,802$ Local Road and Street Account Distribution $301,888$ Indiana Technology Fund $50,187$ $1.030,528$ Total $1,350,496$ $12,806,400$ 68 RandolphExcise Tax Reduction $838,459$ $5,640,372$ Supplemental Tuition Support $1,668,326$ $1,668,326$ City and Town Police and Fire Pensions $166,549$ $455,015$ Build Indiana Fund Local Projects $183,320$ $2,652,601$ Local Road and Street Account Distribution $284,140$ $11,548,094$ Indiana Technology Fund $53,075$ $847,640$ Total $1,2241,403$ $11,548,094$ 69 RipleyExcise Tax Reduction $1,020,315$ $6,739,046$ Supplemental Tuition Support $1,578,663$ $1,578,663$ City and Town Police and Fire Pensions $7,294$ $41,518$ Build Indiana Fund Local Projects $1,844,623$ $Local Road and Street Account Distribution$ Local Road and Street Account Distribution $271,557$			1,202,205	
Build Indiana Fund Local Projects $4,700$ $1,008,802$ Local Road and Street Account Distribution $301,888$ Indiana Technology Fund $50,187$ Total $1,350,496$ Excise Tax Reduction $838,459$ Supplemental Tuition Support $1,668,326$ City and Town Police and Fire Pensions $166,549$ Build Indiana Technology Fund $2,652,601$ Local Road and Street Account Distribution $284,140$ Indiana Technology Fund $53,075$ Build Indiana Fund Local Projects $1,020,315$ G9RipleyExcise Tax Reduction $1,020,315$ Supplemental Tuition Support $1,578,663$ City and Town Police and Fire Pensions $7,294$ 41,518 $8uild$ Indiana Fund Local ProjectsLocal Road and Street Account Distribution $1,020,315$ 69RipleyExcise Tax Reduction $1,020,315$ Supplemental Tuition Support $1,578,663$ City and Town Police and Fire Pensions $7,294$ 41,518 $8uild$ Indiana Fund Local ProjectsLocal Road and Street Account Distribution $271,557$			33.404	
Local Road and Street Account Distribution $301,888$ Indiana Technology Fund $50,187$ $1,030,528$ Total $1,350,496$ $12,806,400$ 68Randolph $838,459$ $5,640,372$ Supplemental Tuition Support $1,668,326$ $166,549$ City and Town Police and Fire Pensions $166,549$ $455,015$ Build Indiana Fund Local Projects $183,320$ $2,652,601$ Local Road and Street Account Distribution $284,140$ Indiana Technology Fund $53,075$ $847,640$ Total $1,241,403$ $11,548,094$ 69Ripley $1,241,403$ $11,548,094$ Excise Tax Reduction SupportSupplemental Tuition Support $1,020,315$ $6,739,046$ Supplemental Tuition Support $1,578,663$ $1,578,663$ City and Town Police and Fire Pensions $7,294$ $41,518$ Build Indiana Fund Local Projects $1,844,623$ $1,844,623$ Local Road and Street Account Distribution $271,557$		-		
Total 1,350,496 12,806,400 68 Randolph Excise Tax Reduction 838,459 5,640,372 Supplemental Tuition Support 1,668,326 166,549 455,015 Build Indiana Fund Local Projects 183,320 2,652,601 284,140 Indiana Technology Fund 53,075 847,640 347,640 Total 1,241,403 11,548,094 1,578,663 G9 Ripley 1,020,315 6,739,046 Supplemental Tuition Support 1,578,663 1,578,663 City and Town Police and Fire Pensions 7,294 41,518 Build Indiana Fund Local Projects 1,844,623 1,844,623 Local Road and Street Account Distribution 271,557 1,578,75		U U		
Total 1,350,496 12,806,400 68 Randolph Excise Tax Reduction 838,459 5,640,372 Supplemental Tuition Support 1,668,326 166,549 455,015 Build Indiana Fund Local Projects 183,320 2,652,601 284,140 Indiana Technology Fund 53,075 847,640 347,640 Total 1,241,403 11,548,094 1,578,663 69 Ripley 1,020,315 6,739,046 Supplemental Tuition Support 1,578,663 1,578,663 City and Town Police and Fire Pensions 7,294 41,518 Build Indiana Fund Local Projects 1,844,623 1,844,623 Local Road and Street Account Distribution 271,557 1,578,75		Indiana Technology Fund	50,187	1,030,528
Excise Tax Reduction838,4595,640,372Supplemental Tuition Support1,668,326City and Town Police and Fire Pensions166,549Build Indiana Fund Local Projects183,320Local Road and Street Account Distribution284,140Indiana Technology Fund53,075Total1,241,403Excise Tax Reduction1,020,315Supplemental Tuition Support1,578,663City and Town Police and Fire Pensions7,29441,518Build Indiana Fund Local ProjectsLocal Road and Street Account Distribution271,557		Total	1,350,496	12,806,400
Excise Tax Reduction838,4595,640,372Supplemental Tuition Support1,668,326City and Town Police and Fire Pensions166,549Build Indiana Fund Local Projects183,320Local Road and Street Account Distribution284,140Indiana Technology Fund53,075Total1,241,403Excise Tax Reduction1,020,315Supplemental Tuition Support1,578,663City and Town Police and Fire Pensions7,29441,518Build Indiana Fund Local ProjectsLocal Road and Street Account Distribution271,557	68	Randolnh		
Supplemental Tuition Support $1,668,326$ City and Town Police and Fire Pensions $166,549$ $455,015$ Build Indiana Fund Local Projects $183,320$ $2,652,601$ Local Road and Street Account Distribution $284,140$ Indiana Technology Fund $53,075$ $847,640$ Total $1,241,403$ $11,548,094$ 69 RipleyExcise Tax Reduction $1,020,315$ $6,739,046$ Supplemental Tuition Support $1,578,663$ $1,578,663$ City and Town Police and Fire Pensions $7,294$ $41,518$ Build Indiana Fund Local Projects $1,844,623$ $1,844,623$ Local Road and Street Account Distribution $271,557$	00		838.459	5.640.372
City and Town Police and Fire Pensions166,549455,015Build Indiana Fund Local Projects183,3202,652,601Local Road and Street Account Distribution284,140Indiana Technology Fund53,075847,640Total1,241,40311,548,09469 RipleyExcise Tax Reduction1,020,3156,739,046Supplemental Tuition Support1,578,6631,578,663City and Town Police and Fire Pensions7,29441,518Build Indiana Fund Local Projects1,844,623271,557			000,107	
Build Indiana Fund Local Projects183,3202,652,601Local Road and Street Account Distribution284,140Indiana Technology Fund53,075847,640Total1,241,40311,548,09469 RipleyExcise Tax Reduction1,020,3156,739,046Supplemental Tuition Support1,578,6631,578,663City and Town Police and Fire Pensions7,29441,518Build Indiana Fund Local Projects1,844,623271,557			166,549	
Indiana Technology Fund 53,075 847,640 Total 11,241,403 11,548,094 69 Ripley 1,020,315 6,739,046 Supplemental Tuition Support 1,578,663 1,578,663 City and Town Police and Fire Pensions 7,294 41,518 Build Indiana Fund Local Projects 1,844,623 271,557		-		
Total1,241,40311,548,09469Ripley1,020,3156,739,046Supplemental Tuition Support1,020,3156,739,046Supplemental Tuition Support1,578,6631,578,663City and Town Police and Fire Pensions7,29441,518Build Indiana Fund Local Projects1,844,6231,844,623Local Road and Street Account Distribution271,557		Local Road and Street Account Distribution		284,140
69RipleyExcise Tax Reduction1,020,315Supplemental Tuition Support1,578,663City and Town Police and Fire Pensions7,294Build Indiana Fund Local Projects1,844,623Local Road and Street Account Distribution271,557		Indiana Technology Fund	53,075	847,640
Excise Tax Reduction1,020,3156,739,046Supplemental Tuition Support1,578,663City and Town Police and Fire Pensions7,29441,518Build Indiana Fund Local Projects1,844,623Local Road and Street Account Distribution271,557		Total	1,241,403	11,548,094
Excise Tax Reduction1,020,3156,739,046Supplemental Tuition Support1,578,663City and Town Police and Fire Pensions7,29441,518Build Indiana Fund Local Projects1,844,623Local Road and Street Account Distribution271,557	69	Rinley		
Supplemental Tuition Support1,578,663City and Town Police and Fire Pensions7,294Build Indiana Fund Local Projects1,844,623Local Road and Street Account Distribution271,557	02		1.020.315	6.739.046
City and Town Police and Fire Pensions7,29441,518Build Indiana Fund Local Projects1,844,623Local Road and Street Account Distribution271,557			1,020,010	
Build Indiana Fund Local Projects1,844,623Local Road and Street Account Distribution271,557			7,294	
Local Road and Street Account Distribution 271,557		-	7 -	
		-		
		Indiana Technology Fund	41,738	1,019,340
Total 1,069,347 11,494,747		Total	1,069,347	11,494,747

<u>70</u>	Rush		
	Excise Tax Reduction	620,176	4,356,817
	Supplemental Tuition Support		875,492
	City and Town Police and Fire Pensions	45,910	322,351
	Build Indiana Fund Local Projects	17,777	2,178,572
	Local Road and Street Account Distribution		176,896
	Indiana Technology Fund	10,502	350,629
	Total	694,364	8,260,756
71	St. Joseph		
<u>71</u>	<u>St_Joseph</u> Excise Tax Reduction	0 277 097	65 262 124
		9,277,087	65,362,134
	Supplemental Tuition Support	1 026 060	11,357,557
	City and Town Police and Fire Pensions	1,936,960	10,950,259
	Job Creation and Economic Development	244.090	1,802,848
	Build Indiana Fund Local Projects	244,980	16,197,522
	Local Road and Street Account Distribution	<i>CC</i> 409	2,752,812
	Indiana Technology Fund	66,408	3,076,760
	Total	11,525,435	111,499,892
<u>72</u>	<u>Scott</u>		
	Excise Tax Reduction	714,525	4,698,078
	Supplemental Tuition Support		1,391,995
	City and Town Police and Fire Pensions	35,231	256,228
	Build Indiana Fund Local Projects		1,609,145
	Local Road and Street Account Distribution		224,154
	Indiana Technology Fund	22,500	1,028,670
	Total	772,256	9,208,270
<u>73</u>	Shelby		
<u>15</u>	Excise Tax Reduction	1,677,898	11,358,158
	Supplemental Tuition Support	1,077,070	2,330,442
	City and Town Police and Fire Pensions	170,830	943,043
	Build Indiana Fund Local Projects	60,000	2,393,104
	Local Road and Street Account Distribution	00,000	437,052
	Indiana Technology Fund	64,763	1,122,872
	Total	1,973,491	18,584,671
	1000	1,775,471	10,504,071
<u>74</u>	<u>Spencer</u>		
	Excise Tax Reduction	794,959	5,176,085
	Supplemental Tuition Support		976,669
	City and Town Police and Fire Pensions		0
	Build Indiana Fund Local Projects	15,000	1,101,606
	Local Road and Street Account Distribution		191,145
	Indiana Technology Fund	32,208	2,507,953
	Total	842,167	9,953,458

<u>75</u>	Starke		
	Excise Tax Reduction	743,764	5,083,088
	Supplemental Tuition Support		1,470,095
	City and Town Police and Fire Pensions	7,058	42,425
	Build Indiana Fund Local Projects	266	906,622
	Local Road and Street Account Distribution		229,963
	Indiana Technology Fund	28,389	1,088,517
	Total	779,477	8,820,710
<u>76</u>	<u>Steuben</u>		
	Excise Tax Reduction	1,262,144	8,517,488
	Supplemental Tuition Support		1,783,827
	City and Town Police and Fire Pensions	27,369	111,555
	Build Indiana Fund Local Projects	54,000	2,130,945
	Local Road and Street Account Distribution		324,721
	Indiana Technology Fund	36,167	737,275
	Total	1,379,680	13,605,811
<u>77</u>	Sullivan		
	Excise Tax Reduction	696,467	4,685,422
	Supplemental Tuition Support		1,007,727
	City and Town Police and Fire Pensions	42,325	242,033
	Build Indiana Fund Local Projects		4,491,937
	Local Road and Street Account Distribution		188,783
	Indiana Technology Fund	16,615	523,141
	Total	755,407	11,139,043
<u>78</u>	<u>Switzerland</u>		
	Excise Tax Reduction	299,398	1,864,635
	Supplemental Tuition Support		507,129
	City and Town Police and Fire Pensions		0
	Build Indiana Fund Local Projects		657,500
	Local Road and Street Account Distribution		71,077
	Indiana Technology Fund	14,023	502,441
	Total	313,420	3,602,781
<u>79</u>	<u>Tippecanoe</u>	5 200 210	
	Excise Tax Reduction	5,308,218	34,826,208
	Supplemental Tuition Support	- 1 1 0 10	4,744,209
	City and Town Police and Fire Pensions	714,060	4,126,624
	Build Indiana Fund Local Projects	25,493	6,730,715
	Local Road and Street Account Distribution		1,259,151
	Indiana Technology Fund	18,832	2,036,496
	Wabash River Heritage		380,488
	Total	6,066,603	54,103,891

<u>80</u>	Tipton		
	Excise Tax Reduction	843,373	5,675,088
	Supplemental Tuition Support		942,435
	City and Town Police and Fire Pensions	36,438	218,388
	Build Indiana Fund Local Projects	24,773	826,990
	Local Road and Street Account Distribution		178,910
	Indiana Technology Fund	24,255	529,326
	Total	928,839	8,371,137
<u>81</u>	Union		
	Excise Tax Reduction	250,427	1,637,041
	Supplemental Tuition Support		476,805
	City and Town Police and Fire Pensions		0
	Build Indiana Fund Local Projects		634,969
	Local Road and Street Account Distribution		71,595
	Indiana Technology Fund	12,915	333,680
	Total	263,342	3,154,090
<u>82</u>	Vanderburgh		
	Excise Tax Reduction	6,759,159	45,398,836
	Supplemental Tuition Support		6,736,476
	City and Town Police and Fire Pensions	1,466,857	8,978,040
	Build Indiana Fund Local Projects	260,000	14,145,557
	Local Road and Street Account Distribution	•• •••	1,753,660
	Indiana Technology Fund	22,999	2,504,850
	Total	8,509,015	79,517,419
83	Vermillion		
00	Excise Tax Reduction	591,034	4,043,880
	Supplemental Tuition Support	571,054	821,648
	City and Town Police and Fire Pensions	19,635	119,318
	Build Indiana Fund Local Projects	50,000	2,328,287
	Local Road and Street Account Distribution	20,000	172,774
	Indiana Technology Fund	33,103	580,228
	Total	693,772	8,066,135
			-,,
<u>84</u>	Vigo		
	Excise Tax Reduction	3,409,103	23,693,740
	Supplemental Tuition Support		5,189,654
	City and Town Police and Fire Pensions	664,735	4,269,790
	Build Indiana Fund Local Projects	225,000	5,896,251
	Local Road and Street Account Distribution		1,037,591
	Indiana Technology Fund	16,615	1,831,072
	Wabash River Heritage		300,000
	Total	4,315,453	42,218,098

<u>85</u>	Wabash		
	Excise Tax Reduction	1,198,984	8,467,958
	Supplemental Tuition Support		2,093,298
	City and Town Police and Fire Pensions	180,687	1,067,116
	Build Indiana Fund Local Projects		901,500
	Local Road and Street Account Distribution		352,648
	Indiana Technology Fund	39,533	1,004,091
	Wabash River Heritage		160,759
	Total	1,419,203	14,047,369
<u>86</u>	Warren		
	Excise Tax Reduction	338,389	2,264,679
	Supplemental Tuition Support		393,816
	City and Town Police and Fire Pensions		0
	Build Indiana Fund Local Projects	66,437	1,091,276
	Local Road and Street Account Distribution		84,747
	Indiana Technology Fund	19,620	292,006
	Wabash River Heritage		222,458
	Total	424,446	4,348,982
87	Warrick		
_	Excise Tax Reduction	2,425,047	15,225,221
	Supplemental Tuition Support		2,332,781
	City and Town Police and Fire Pensions	40,024	224,703
	Build Indiana Fund Local Projects		2,422,312
	Local Road and Street Account Distribution		506,942
	Indiana Technology Fund	26,460	1,185,688
	Total	2,491,531	21,897,647
88	Washington		
	Excise Tax Reduction	865,349	5,625,705
	Supplemental Tuition Support		1,495,951
	City and Town Police and Fire Pensions	22,962	151,916
	Build Indiana Fund Local Projects	17,165	1,440,876
	Local Road and Street Account Distribution		244,659
	Indiana Technology Fund	28,240	929,193
	Total	933,716	9,888,300
<u>89</u>	Wayne		
07	Excise Tax Reduction	2,140,517	14,695,406
	Supplemental Tuition Support	2,140,317	4,069,959
	City and Town Police and Fire Pensions	660,746	4,069,939 3,285,620
	-		
	Build Indiana Fund Local Projects Local Road and Street Account Distribution	275,839	9,449,053 749,923
		57 015	
	Indiana Technology Fund Total	<u> </u>	2,040,368 34,290,328
	Total	3,134,340	54,290,528

<u>90</u> Wells		
Excise Tax Reduction	974,589	6,595,316
Supplemental Tuition Support		1,605,390
City and Town Police and Fire Pensions	31,314	152,297
Build Indiana Fund Local Projects	39,884	2,716,074
Local Road and Street Account Distribution		279,153
Indiana Technology Fund	34,808	742,389
Wabash River Heritage		42,104
Total	1,080,595	12,132,723
91 White		
Excise Tax Reduction	941,082	6,570,696
Supplemental Tuition Support		1,520,307
City and Town Police and Fire Pensions	32,528	171,198
Build Indiana Fund Local Projects		1,509,660
Local Road and Street Account Distribution		262,157
Indiana Technology Fund	47,906	940,893
Total	1,021,516	10,974,911
<u>92</u> Whitley		
Excise Tax Reduction	1,214,854	8,150,087
Supplemental Tuition Support		2,298,835
City and Town Police and Fire Pensions	30,311	212,391
Build Indiana Fund Local Projects		4,062,612
Local Road and Street Account Distribution		304,925
Indiana Technology Fund	33,460	1,009,208
Total	1,278,625	16,038,058
State Subtotal - Distributions to Counties	275,909,415	2,681,893,135

	Fiscal Year 2003	Fiscal Years 1989 - 2003
Distributions not yet allocated to specific counties		
Teachers' Retirement Fund	30,000,000	402,600,963
Build Indiana Fund Local Projects		20,545,613
Local Police Fire not Specifically Allocated		42,006,413
Indiana Technology Fund		22,640,533
Higher Education Technology	3,663	3,663
Wetlands Acquisition and Restoration		150,000
21st Century Research and Techonology Fund	1,037,920	49,428,067
Digital Television Conversion for Indiana PBS Stations	9,485,524	15,992,489
Little Calumet River Basin Commission	669,413	2,334,460
Indiana University-Proton Therapy		10,000,000
Other Unallocated Funds		
Wabash River Heritage		4,035
Heritage Trust		6,250,000
Indiana Department of Transportation Projects		6,156,833
Stream Pollution Control Grants		22,800,000
Board of Finance Transfer to the General Fund		247,304,622
Property Tax Replacement Fund Transfer	175,000,000	375,000,000
State General Fund - Recession of 90-91		
(Revenue Lost to the Recession of 90-91)		72,500,000
Total	216,196,520	1,295,717,691
Grand Total - Build Indiana Fund Distributions	492,105,935	3,977,610,826

Table 3Distribution of Riverboat Admissions Tax and Wagering TaxFiscal Year 2003and Cumulative: FY 1996 through FY 2003

	Fiscal Year 2003	Cumulative Total Fiscal Years 1996-2003
Rivberboat Admissions Tax		
Distribution to State/Local Units	\$94,511,836	\$687,388,526
Riverboat Wagering Tax		
Distribution to Property Tax Replacement Fund	\$294,677,558	\$294,677,558
Local Revenue Sharing *	\$33,000,000	\$33,000,000
Distribution to Lottery and Gaming Surplus Account	\$136,209,071	\$1,417,025,174
Distribution to Local Units	\$95,046,642	\$521,993,114
Grand Total	\$653,445,107	\$2,954,084,372

* P.L 224-2003 required the \$ 33 million set aside for local revenue sharing for FY 2003 to be deposited in the state General Fund.

Table 4Distribution of Riverboat Admissions Tax to Local and State UnitsFiscal Year 2003and Cumulative: FY 1996 through FY 2003

-	Fiscal Year 2003	Cumulative Total Fiscal Years 1996-2003
Dearborn County	4,928,370	\$39,059,942
Dearborn County Convention and Visitor's Bureau	492,833	\$3,905,959
East Chicago	4,522,337	\$31,075,754
Evansville	1,752,167	\$15,151,645
Gary	4,482,070	\$42,561,191
Hammond	4,334,603	\$35,939,859
Harrison County	9,124,898	\$41,663,511
Harrison County Convention and Visitor's Bureau	456,241	\$2,083,157
Indiana Horse Racing Commission	20,477,690	\$148,929,613
Lake County	13,339,010	\$109,576,803
Lake County Convention and Visitor's Bureau	1,200,512	\$10,824,204
LaPorte County	3,052,403	\$20,122,124
LaPorte County Convention's and Visitor's Bureau	305,238	\$2,012,195
Lawrenceburg	4,928,370	\$39,059,942
Mental Health, Division of	3,150,363	\$22,912,955
Michigan City	3,052,403	\$20,122,124
North West Indiana Law Enforcement Training Center	133,377	\$133,377
Ohio County	1,871,344	\$19,097,060
Ohio County Convention and Visitor's Bureau	187,133	\$1,909,688
Rising Sun	1,871,344	\$19,097,060
State Fair Commission	4,725,592	\$34,369,776
Switzerland County	3,996,341	\$10,584,568
Switzerland County Convention & Vistitor's Bureau	199,815	\$529,223
Vanderburgh County	1,752,167	\$15,151,645
Vanderburgh County Convention and Visitor's Bureau	175,215	\$1,515,151
Grand Total	\$94,511,836	\$687,388,525

Table 5Distribution of Riverboat Wagering Tax to Local UnitsFiscal Year 2003and Cumulative: FY 1996 through FY 2003

	Etaal Voor	Cumulative Total
	Fiscal Year 2003	Fiscal Years 1996-2003
East Chicago	13,549,654	\$69,452,140
Evansville	4,760,340	\$37,370,264
Gary	12,269,626	\$84,036,311
Hammond	13,749,023	\$82,145,706
Harrison County	11,767,667	\$45,491,312
Lawrenceburg	17,686,963	\$94,611,941
Michigan City	9,556,783	\$48,570,220
Rising Sun	6,595,316	\$47,460,142
Switzerland County	5,111,269	\$12,855,077
Grand Total	\$95,046,641	\$521,993,114

*This table represents the distribution of 25% of revenues generated by the Riverboat Wagering Tax. The first \$ 33 M is set aside for local revenue sharing and the remaining tax revenue is deposited in the Property Tax Replacement Fund. An amount is transferred from the Property Tax Replecement Fund to the Build Indiana Fund to meet the cap of \$250 M for each fiscal year.