DISTRIBUTION OF BUILD INDIANA FUND AND LOTTERY AND GAMING REVENUES

Fiscal Year Ending June 30, 2013

Prepared by the Indiana State Budget Agency

Table of Contents Distribution of Build Indiana Fund And Lottery and Gaming Revenues

Narrative:

Executive Summary	. 3
Introduction	4
Historical Expenditure Detail	8

Figures:

Figure 1:	Sources and Uses: Build Indiana Fund (FY 2013) 15
Figure 2a:	Disposition of Lottery and Gaming Revenues (FY 2013) 16
Figure 2b:	Disposition of Lottery and Gaming Revenues (Cumulative) 17
Figure 3:	Flowchart of Riverboat Admissions Tax Distribution 19
Figure 4:	Flowchart of Riverboat Wagering Tax Distribution
Figure 5:	Flowchart of Orange County Casino Tax Distribution
Figure 6:	Flowchart of Slot Machine Wagering Tax from Racetracks 22
Figure 7:	Flowchart of Distribution of 15% AGR to Horse Racing Industry 23
Figure 8:	Chart of Gaming Revenues by Tax Type 24
Figure 9a:	Chart of Distribution of All Gaming Revenues
Figure 9b:	Chart of Distribution of Hoosier Lottery Profits
Figure 9c:	Chart of Distribution of Riverboat Wagering Tax Revenues
Figure 9d:	Chart of Distribution of Riverboat Admissions Tax Revenues
Figure 9e:	Chart of Distribution of Racino Wagering Tax Revenues
Figure10:	Chart of Distribution from Build Indiana Fund

Tables:

Table 1:	Distribution of Build Indiana Fund by Expenditure Category: FY 2013 and Cumulative FY 1989 through FY 2013
Table 2:	Distribution of Build Indiana Fund: FY 2013 and Cumulative FY 1989 through FY 2013
Table 3:	Distribution of Admissions and Wagering Tax: FY 2013 and Cumulative FY 1996 through FY 2013
Table 4:	Distribution of Riverboat Admissions Tax to Local and State Units: FY 2013 and Cumulative FY 1996 through FY 2013
Table 5:	Distribution of Riverboat Wagering Tax to Local Units: FY 2013 and Cumulative FY 1996 through FY 2013
Table 6:	FY 2013 Distribution of Riverboat Wagering Tax Revenue Sharing

Distribution of Build Indiana Fund and Lottery and Gaming Revenues

Executive Summary

This executive summary and the following report were prepared by the Indiana State Budget Agency. The report examines the sources and uses of revenues from lottery and gaming (L&G) operations in Indiana. Lottery, riverboats, racinos, and charity gaming are the primary sources of lottery and gaming revenues in Indiana. Along with the Hoosier Lottery, Indiana has eleven riverboats, two racinos (horse track with a casino), and more than 3,000 charity gaming licensees.

The Hoosier Lottery started operations on October 13, 1989, after a majority of Indiana citizens voted favorably on a 1988 voter referendum. Since its inception, the Hoosier Lottery has contributed \$4,335.7 million in profits towards state and local distributions¹.

P.L. 24-1992 allowed qualified not-for-profit organizations to conduct charity gaming events in Indiana. These gaming events include bingo, charity game nights, door prizes, festival events, raffles, and the sale of pull tabs, punchboards, and tip boards. Organizations must be licensed and registered for each type of charity gaming event they want to conduct. Charity gaming taxes have contributed \$107.9 million in revenues towards state and local distributions.

In 1993, the Indiana General Assembly allowed riverboat gaming in Indiana. The first riverboat license was issued on December 5, 1995, to Aztar Indiana Gaming Corporation. Since then, ten additional riverboats have started operating in Indiana. Riverboat wagering and admissions taxes have contributed \$10,656.2 million in revenues to state and local funds.

On September 1, 1994, the first pari-mutuel wagering in the state's history was conducted at Hoosier Park in Anderson. On December 6, 2002, Indiana Downs in Shelbyville became the state's second pari-mutuel track. In 2007, the Indiana General Assembly approved slot machine wagering at the state's two pari-mutuel racetracks (racinos). Pari-mutuel taxes and slot machine wagering taxes have contributed \$904.9 million to state and local funds.

The two racinos also paid \$250 million each in license fees. When accounting for the revenues and distributions, except where it is specifically mentioned, this report excludes the license fees and payments under local development agreements by the riverboats and racinos.

In the 2013 legislative session, SEA 528 added a new tax credit for Indiana's casinos and racinos. Each licensee was allowed to deduct up to \$2,500,000 from their adjusted gross revenue for expenditure on promotional material during FY 2013. As part of their marketing, Indiana casinos and racinos send vouchers to patrons that are worth a fixed dollar amount that can be used exclusively for gaming at the casino or racino. Previously, these vouchers were counted as part of the licensee's revenue but under SEA 528, casinos and racinos could reduce their taxable AGR by the value of the vouchers distributed during FY 2013 up to a maximum \$2,500,000 per licensee. All thirteen of Indiana's licensees took the maximum possible deduction in FY 2013.

Revenue data for FY 2013 shows that riverboats contributed 62.8% of the revenues from L&G sources for that fiscal year. The riverboats account for 66.1% of cumulative contributions since 1989 from all L&G sources. In FY 2013, the Hoosier Lottery contributed 21.7% of total revenues from L&G sources. The lottery's cumulative share is 26.9%. The lottery's cumulative share is higher than its current share because Hoosier Lottery started operations in 1989, almost seven years before any Indiana casino. In FY 2013, racinos contributed 15.0% of total revenues from L&G sources. Since horse track casinos have been in operation for only three years, the

¹ This figure includes \$1.8 million appropriated in FY 2004 for the Help Americans Vote Fund

cumulative contributions by the racinos are lower at 5.6%. Charitable gaming contributed 0.5% in FY 2013 and 0.7% of cumulative L&G revenues. Interest generated from the Build Indiana Fund since FY 1990 accounts for 0.7% of the total historical L&G revenues.

The State General Fund, Build Indiana Fund, local units, Teachers' Retirement Fund, Police/Fire Pension Relief Fund and other state funds receive distributions from the L&G revenues collected by the state. The State General Fund received 42.2% of FY 2013 revenues and 31.1% of the cumulative revenues since 1989. The Build Indiana Fund received 24.2% of FY 2013 revenues and 35.6% of cumulative revenues. Local units received 22.4% of FY 2013 revenues and 23.7% of cumulative revenues. The Teachers' Retirement Fund and Police/Fire Pension Relief Fund received 5.8% of FY 2013 revenues and 7.6% of cumulative revenues. Other state funds received 4.8% of FY 2013 revenues and 4.4% of cumulative revenues. Additionally, less than 1% of the total revenues were spent by state agencies towards administrative costs related to L&G.

Introduction

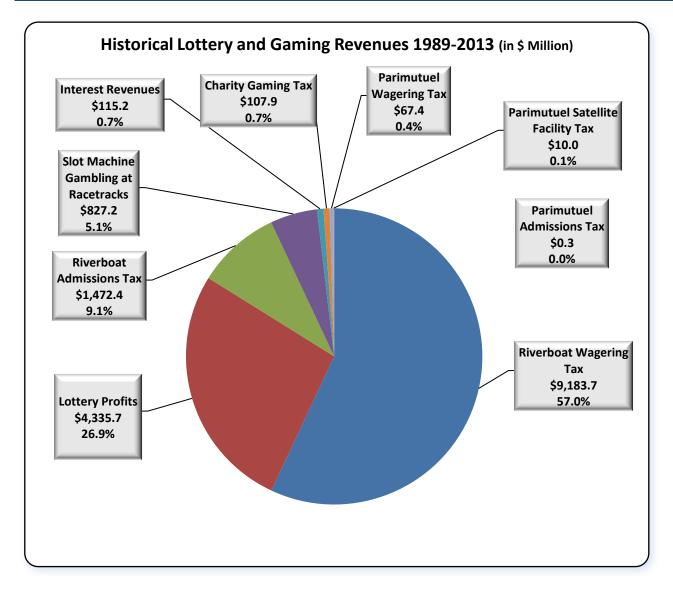
This report presents total state distributions of lottery and gaming revenues. It also presents the distribution of Build Indiana Fund revenues by county for the fiscal year ending June 30, 2013, as well as cumulative state distributions since the General Assembly first enacted the law governing the use and distribution of lottery revenues in 1989. In 1995, the General Assembly created the Lottery and Gaming Surplus Account and State and Local Capital Projects Account within the existing Build Indiana Fund. The Build Indiana Fund was established by the 1989 Lottery Act. P.L. 25-1995, required that revenue from the Hoosier Lottery (after retirement and pension distributions), the riverboat gaming wagering tax, the horse racing pari-mutuel wagering tax, and charity gaming taxes and license fees be deposited in the Lottery and Gaming Surplus Account. P.L. 25-1995 also set forth the uses of the Lottery and Gaming Surplus Account revenues and provided for distribution priorities should the revenue from the various gaming sources fall short of appropriations. P.L. 186-2002 eliminated statutory references to the Lottery and Gaming Surplus Account and the State and Local Projects Account and replaced them with references to the Build Indiana Fund.

Through P.L. 186-2002 and P.L. 192-2002(ss), the General Assembly made certain changes to the appropriations, transfers, and distributions of lottery and gaming revenues. P.L. 192-2002(ss) provided that after sufficient funds are distributed to the Indiana Gaming Commission for administrative costs, \$33.0 million of riverboat wagering taxes collected in a state fiscal year is set aside for revenue sharing among cities, towns, and counties where riverboats are not located. The funds are distributed based on population. After the set aside for revenue sharing, 25% of the remaining riverboat wagering tax revenue up to the amounts received in FY 2002 is distributed as required by IC 4-33-13-5 to the local units in which a riverboat is operating. The remainder of the wagering tax revenue is deposited in the State General Fund.

After \$60.0 million of Hoosier Lottery profits is transferred from the Lottery Administrative Trust Fund to the Pension Relief Fund and the Teachers' Retirement Fund, the remaining Hoosier Lottery profits are transferred to the Build Indiana Fund. In addition, the Build Indiana Fund receives interest income, horse racing pari-mutuel wagering tax revenue (except for the first \$150,000 which is transferred to the Veterinary School Research Account), and charity gaming excise tax and license fee revenue. Finally, the fund receives a statutory transfer from the riverboat wagering tax revenue remitted to the State General Fund. The transfer amount is such that the total lottery and gaming revenue deposited in the Build Indiana Fund equals \$250.0 million in a fiscal year. Interest revenue deposited in the fund does not count against the \$250.0 million guarantee. P.L. 186-2002 changed the definition of eligible recipients and required recipients to follow certain guidelines in order to receive state and local project grants.

L&G REVENUES AVAILABLE FOR D	ISTRIBUTION TO) STATE &	LOCAL F	UNDS:		
in \$ Million	<u>Up to</u>					
Fiscal Year	<u>2010</u>	<u>2011</u>	<u>2012</u>	<u>2013</u>	TOTAL	
<u>Source</u>						
Riverboat Wagering Tax	\$7,309.9	\$663.6	\$630.3	\$579.9	\$9,183.7	
Lottery Profits	\$3,673.4	\$230.2	\$207.6	\$224.5	\$4,335.7	
Riverboat Admissions Tax	\$1,248.8	\$79.0	\$75.1	\$69.5	\$1,472.4	
Slot Machine Gambling on Racetracks	\$317.0	\$187.6	\$170.2	\$152.4	\$827.2	
Interest Revenues	\$115.2	\$0.0	\$0.0	\$0.0	\$115.2	
Charity Gaming Tax	\$91.7	\$5.7	\$5.7	\$4.7	\$107.9	
Parimutuel Wagering Tax	\$59.6	\$2.9	\$2.9	\$2.0	\$67.4	
Parimutuel Satellite Facility Tax	\$8.6	\$0.5	\$0.5	\$0.4	\$10.0	
Parimutuel Admissions Tax	\$0.3	\$0.0	\$0.0	\$0.0	\$0.3	
TOTAL	\$12,824.5	\$1,169.6	\$1,092.4	\$1,033.4	\$16,119.8	
Note: This table does not include license fee revenue						

Note: This table does not include license fee revenue.



DISTRIBUTIONS OF LOTTERY & GAMING REVENUES:						
in \$ Million		Up to				
Fiscal year		2010	2011	2012	2013	TOTAL
Source	<u>Receiving Fund</u>					
Lottery Profits	Build Indiana Fund	\$2,632.7	\$160.2	\$147.6	\$164.5	\$3,105.0
Riverboat Wagering Tax	Build Indiana Fund	\$2,148.1	\$85.8	\$98.5	\$83.3	\$2,415.8
Build Indiana Fund Interest	Build Indiana Fund	\$115.2	\$0.0	\$0.0	\$0.0	\$115.2
Charity Gaming Tax	Build Indiana Fund	\$67.2	\$3.0	\$3.0	\$2.0	\$75.2
Parimutuel Wagering Tax	Build Indiana Fund	\$31.3	\$1.0	\$0.9	\$0.0	\$33.2
BUILD INDIANA FUND	1					\$5,744.4
Riverboat Wagering Tax	Property Tax Replacement Fund	\$2,764.6	\$0.0	\$0.0	\$0.0	\$2,764.6
Riverboat Wagering Tax	General Fund	\$593.6	\$404.0	\$357.4	\$322.3	\$1,677.3
Racetrack Slots Wagering Tax	General Fund	\$183.6	\$131.3	\$117.6	\$105.9	\$538.4
Racetrack Share of 15% of		+	+	+	+	
AGR	General Fund	\$3.0	\$13.5	\$10.7	\$8.3	\$35.4
PTRF/GF	·					\$5,015.7
Lottery Profits	Teacher's Retirement Fund	\$612.6	\$35.0	\$30.0	\$30.0	\$707.6
Riverboat Admissions Tax	State Units	\$374.0	\$29.5	\$23.7	\$20.9	\$448.1
Riverboat Wagering Tax	Admissions Tax Hold Harmless	\$83.2	\$4.2	\$4.4	\$4.6	\$96.3
Racetrack Share of 15% of						
AGR	Breed Funds	\$48.6	\$24.6	\$23.3	\$24.0	\$120.4
Racetrack Slots Wagering Tax	Property Tax Trust Fund	\$49.3	\$0.0	\$0.0	\$0.0	\$49.3
Riverboat Wagering Tax	Gaming Commission Admin.	\$40.2	\$1.1	\$1.4	\$0.9	\$43.5
Parimutuel Wagering Tax	Horse Racing Commission Admin.	\$25.9	\$1.8	\$1.8	\$1.8	\$31.4
Charity Gaming Tax	DOR/IGC Admin.	\$24.5	\$2.7	\$2.7	\$2.7	\$32.7
Parimutuel Satellite Facility						
Tax	Livestock Industry Promotion Fund	\$4.3	\$0.3	\$0.2	\$0.2	\$5.0
Parimutuel Satellite Facility		¢4.2	00	0 0	¢0.0	ф <u>г</u> о
Tax	State Fair Commission	\$4.3	\$0.3	\$0.2	\$0.2	\$5.0
Parimutuel Wagering Tax	Purdue Veterinary School	\$2.4	\$0.2	\$0.2	\$0.2	\$2.9
Lottery Profits	Help America Vote Fund	\$1.8	\$0.0	\$0.0	\$0.0	\$1.8
Parimutuel Admissions Tax	General Fund	\$0.2	\$0.0	\$0.0	\$0.0	\$0.2
Riverboat Wagering Tax	Indiana Economic Development Corp.	\$0.0	\$0.1	\$0.1	\$0.1	\$0.3
OTHER STATE FUNDS	corp.	ψ0.0	φ0.1	ψ0.1	ψ0.1	\$1,544.3
OTHER STATE FUNDS	Local Distribution (Co. with					\$1,544.3
Riverboat Wagering Tax	Casinos)	\$1,229.8	\$100.4	\$99.3	\$97.3	\$1,526.8
Riverboat Admissions Tax	Local Units	\$874.7	\$49.5	\$51.4	\$48.6	\$1,024.3
Lottery Profits	Local Police/Fire Pension	\$426.3	\$35.0	\$30.0	\$30.0	\$521.3
Riverboat Wagering Tax	Local Sharing (Non Casino Co.)	\$231.0	\$33.0	\$33.0	\$33.0	\$330.0
Riverboat Wagering Tax	Adm Tax Hold Harmless To Locals	\$219.6	\$35.0	\$36.3	\$38.4	\$329.4
County Slots Wagering Tax	Local Units with Horse Tracks	\$24.4	\$13.7	\$14.0	\$13.9	\$66.0
Supplemental Slots 1% Tax	Orange County Casino Owner	\$8.1	\$4.6	\$4.7	\$0.4	\$17.7
Parimutuel Admissions Tax	Local Units with Horse Tracks	\$0.2	\$ 1 .0	\$0.0	\$0.4 \$0.0	\$0.2
LOCAL DISTRIBUTION	Local Onits with HOISE Hacks	φ0.2	ψυ.υ	φ0.0	φ0.0	\$3,815.6
LOCAL DISTRIBUTION						φ3,013.0

TOTAL LOTTERY AND GAMING REVENUES TO STATE & LOCAL UNITS

\$16,119.8

Local units also receive money deposited in the Build Indiana Fund through motor vehicle excise tax replacement and other local capital projects. The Build Indiana Fund also received a transfer of \$135.1 million from the Property Tax Replacement Fund in FY 2003 to meet motor vehicle excise tax replacement obligations. From 1989 through June 2013 the Build Indiana Fund has received \$5.880 billion in lottery and gaming revenues and transfers.

DETAIL DISTRIBUTIONS FROM BUILD INDIANA FUND:						
Distributions from Build Indiana Fund for FY 2013 and cumulative since FY 1989						
in \$ Million	Up to					
Build Indiana Fund Distributions	<u>2010</u>	<u>2011</u>	<u>2012</u>	<u>2013</u>	TOTAL	
<u>Fund</u>						
Excise Tax Replacement Distribution	\$3,233.3	\$236.2	\$236.2	\$236.2	\$3,941.9	
Supplemental Tuition Support	\$293.2				\$293.2	
Build Indiana Fund State & Local Projects	\$861.7	\$14.0	\$14.2	\$13.7	\$903.6	
Board of Finance Transfer to the General Fund	\$247.3				\$247.3	
Property Tax Replacement Fund Transfer	\$375.0				\$375.0	
Transfer to General Fund & Highway Fund During 90-91 Recession	\$72.5				\$72.5	
Transfer to General Fund in FY 2009	\$44.0				\$44.0	
TOTAL BUILD INDIANA FUND DISTRIBUTION	\$5,127.0	\$250.2	\$250.4	\$249.9	\$5,877.5	

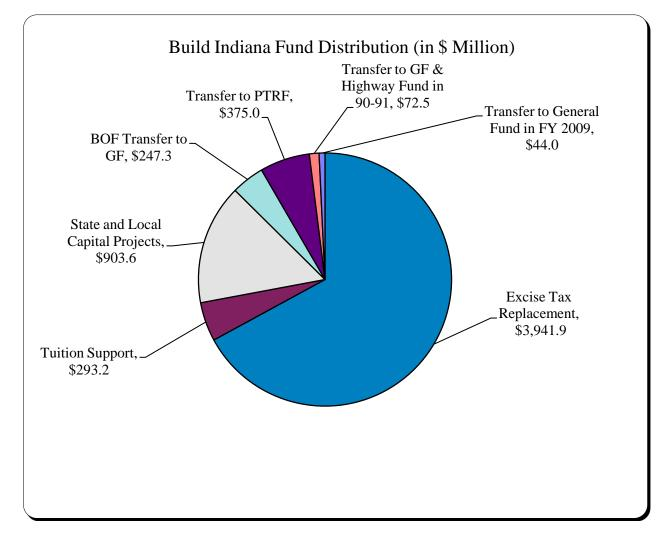


Figure 1 (page 15) illustrates the sources of revenue and the hierarchy of distributions within the Build Indiana Fund. The highest priority for Build Indiana Fund distributions is for motor vehicle excise tax replacement. IC 4-30-17-3.5, as amended by P.L. 186-2002, requires annual transfers from the Build Indiana Fund to the Motor Vehicle Excise Tax Replacement Account in the amount of \$236.2 Million for allocation to the counties based on each county's share of motor vehicle registrations. P.L. 186-2002 guarantees that if funds in the Build Indiana Fund are insufficient to make the transfers to the Motor Vehicle Excise Tax Replacement Account, the General Fund will make up the shortfall. Any surplus remaining in the fund after the transfers to the Motor Vehicle Excise Tax Replacement Account may be distributed for state and local capital projects and other appropriations specified by the General Assembly.

For FY 2013, the funds remaining after the transfers for motor vehicle excise tax replacement were appropriated to the Indiana Technology Fund, Indiana Finance Authority, and other local and state programs or projects. Of the total \$5,877.5 billion in lottery and gaming revenues and transfers received by the Build Indiana Fund since 1989, \$5,744.4 billion has been distributed as described in this report. The other lottery and gaming revenues received by the state were deposited in state funds as illustrated above.

Figures 2a & 2b (pages 16 through 18) illustrate the disposition of lottery and gaming revenues in FY 2013 and cumulative since 1989. *Figures 3, 4, & 5* (pages 19 through 21) illustrate the riverboat admissions and wagering tax distribution plan. *Figures 6 & 7* (pages 22 & 23) illustrate the distribution of revenues from gambling games at racetracks. *Figure 8* (page 24) presents a chart showing the total lottery and gaming revenues by source for each year since the inception of gaming activities in Indiana. *Figure 9a* (page 25) shows the distribution of total gaming revenues by fund type. *Figures 9b-9e* (page 26 through 29) separately show the distribution of lottery, riverboat, and racino revenues. *Figure 10* (page 30) illustrates historical distributions from the Build Indiana Fund.

Table 1 (page 31) summarizes the distribution of funds from the Build Indiana Fund for all purposes for FY 2013 and shows cumulative distributions since FY 1989. *Table 2* (pages 32 through 51) details certain FY 2013 distributions on a county-by-county basis and shows cumulative distributions since FY 1989. *Tables 3, 4, 5, & 6* (pages 52 through 55) provide the detail of state and local distributions of the riverboat admissions and wagering taxes.

Historical Expenditure Detail

1. Excise Tax Relief: The 1990 Lottery Act amendments reduced automobile excise taxes effective January 1, 1991. The 1991 Budget Act, however, suspended the excise tax cut program effective December 31, 1991, after being in effect for one year. The replacement mechanism was instead used to calculate the amount that would be used for tuition support (see following note on Tuition Support). Four years later, P.L. 25-1995 reduced automobile excise tax rates by a maximum of 50% over six years. Funding to replace most, but not all, of the lost revenue was appropriated from the Lottery and Gaming Surplus Account.

P.L. 26-1996 accelerated the automobile excise tax rate reduction, thereby implementing the entire rate cut (50% maximum) in CY 1996. The revenue required to fund this acceleration was appropriated from the State General Fund. P.L. 260-1997 increased the amount of funding from the Lottery and Gaming Surplus Account to replace most, but not all, of the revenue lost due to the rate reduction implemented in CY 1996. The total amount of funding from this account equals: \$139.5 million for CY 1996, \$155 million for CY 1997, \$180 million for CY 1998, \$206 million for CY 1999, \$233 million for CY 2000, and \$236.2 million for CY 2001 and each year thereafter. P.L. 186-2002 eliminated the Lottery and Gaming Surplus Account within the Build Indiana Fund and required the \$236.2 million distribution for each calendar year to continue from the Build Indiana Fund.

2. Tuition Support: The 1991 Budget Act suspended the motor vehicle excise tax relief program enacted in 1990 and instead dedicated the same amount of Hoosier Lottery profits that would have been utilized for excise tax relief to provide financial support for local schools. The 1991 Budget Act provided that these funds would be used to provide supplemental grants to each school corporation in the State in CY 1992 and CY 1993. The 1993 Budget Act provided that these supplemental grants to schools created by the 1991 budget act, would be distributed as a part of the regular tuition support distribution in CY 1994 and CY 1995. The use of lottery revenue for tuition support was discontinued on June 30, 1995. For purposes of the county-by-county detail in *Table 2*, if a school corporation serves residents in more than one county, the amount of tuition support is shown only for the county of budget review.

3. Teachers' Retirement Fund: The 1989 Lottery Act provided for annual appropriations of Hoosier Lottery profits to help reduce the unfunded liability in the Indiana Teachers' Retirement Fund. The 1991 and 1993 Budget Acts redirected these appropriations to pay current teacher pensions in fiscal years 1992 through 1995. Beginning in FY 1996, the state deposits a portion of lottery revenue into the Pension Stabilization Fund. The Pension Stabilization Fund is designed to address unfunded liabilities in the Teachers' Retirement Fund pre-1996 account. Because teacher pension payments are an obligation of the state and not local school corporations, it is not possible to allocate these lottery revenues by county. However, residents of each county benefit from this distribution. Current law requires a transfer from lottery profits to the Pension Stabilization Fund of \$30.0 million each fiscal year. The Hoosier Lottery transfer schedule changed from quarterly to monthly in FY 2011, resulting in the Pension Stabilization Fund receiving \$35M for FY 2011. The transfer occurs before surplus lottery profits are transferred to the Build Indiana Fund. P.L 224-2003 required the FY 2004 and FY 2005 appropriations to be used to reduce the employer contribution rate that school corporations would otherwise pay to the Teachers' Retirement Fund for teachers covered by the 1996 account. The Teachers' Retirement Pension Stabilization Fund pre-1996 account continued to receive the appropriation in FY 2006 and thereafter.

4. Police and Fire Pensions: The 1989 Lottery Act provided that \$10.0 million of Hoosier Lottery profits would be used annually to offset the police and fire pension liabilities of cities and towns in Indiana. P.L. 273-1999 increased the transfer to police and fire pensions to \$30.0 million annually. The funds are distributed to individual communities each year in accordance with actuarial principles. Until December 31, 2008, police and fire pension payments were the responsibility of cities and towns. Beginning on January 1, 2009, the State of Indiana assumed responsibility for payments from the Old Plans and repealed the formula used to calculate the amount of relief distributed to municipalities from the Pension Relief Fund. Payments to municipalities continue from the Pension Relief Fund which also receives \$30.0 million of lottery revenues. The Hoosier Lottery transfer schedule changed from quarterly to monthly in FY 2011, resulting in the Pension Relief Fund receiving \$35M for FY 2011. The amount of police and fire pension relief, if any, shown in *Table 2* is the amount distributed from the Pension Relief Fund to the police and fire retirement accounts of communities in each county listed through June 30, 2013. As with the transfer to the Teachers' Retirement Fund, the transfer occurs before surplus lottery profits are transferred to the Build Indiana Fund.

5. Economic Development Grants: The 1990 Lottery Act amendments established the Job Creation and Economic Development (JCED) Account within the Build Indiana Fund for the purpose of supporting certain major economic development projects. A total of \$30.0 million of Hoosier Lottery profits was transferred to the JCED Account for this purpose, all of which has been distributed or obligated. The amount of economic development grants, if any, shown in *Table 2* is the amount of Hoosier Lottery profits committed by the state with respect to a specific project from the JCED Account and reviewed by the State Budget Committee.

6. Other State & Local Projects: The 1989 Lottery Act established the Build Indiana Fund, and the 1989 Budget Act appropriated \$86.2 million from the Build Indiana Fund for specific capital and construction projects. In 1990, the State and Local Projects Account was established within the Build Indiana Fund and an additional \$5.7 million was appropriated from this account for additional capital and construction projects. Further capital and construction project appropriations were made in 1991 (\$99.5 million), 1995 (\$46.3 million), 1997 (\$57.7 million), 1999 (\$99 million), and 2001 (\$87.6 million). In addition to being appropriated, funding of state and local capital projects must be approved by the State Budget Committee. On March 20, 2002, the Governor officially froze all state and local projects, which had previously not been approved. \$63.8 million of Build Indiana Fund local project appropriated monies was transferred to the State General Fund.

The amount of Build Indiana Fund local projects shown on *Table 2* represents amounts that have been previously approved and were disbursed in FY 2013. P.L. 186-2002 eliminated the State and Local Projects Account within the Build Indiana Fund and required the distribution for the approved project to be made from the Build Indiana Fund. P.L. 182-2009(ss) appropriated a total of \$22.0 million from the Build Indiana Fund for the FY 2010-11 biennium for several state projects. P.L 229-2011 appropriated a total of \$14.2 million in FY 2013.

7. Indiana Technology Fund: P.L. 340-1995 created the Indiana Technology Fund and appropriated \$20.0 million in FY 1996 and \$20.0 million in FY 1997 from the Lottery and Gaming Surplus Account to the Indiana Technology Fund. These funds helped schools and local libraries connect to the Internet and expand their technology capabilities. P.L. 260-1997(ss) appropriated \$44.0 million for the FY 1998-1999 biennium, P.L. 273-1999 appropriated \$76.0 million for the FY 2000-2001 biennium, and P.L. 291-2001 appropriated \$52.5 million for the FY 2002-2003 biennium. The FY 2002-2003 appropriation provided for the following:

- \$6.0 million to the State Library and historical board for library technology projects including the INSPIRE project;
- \$4.0 million to the Intelenet Commission to provide school corporations with Internet connections and related equipment;
- \$40.0 million for technology plan grants for school corporations;
- \$2.5 million to teach school children about technical scientific instruments.

In April 2002, the State Board of Finance transferred \$47.5 million of the \$52.5 million appropriation to the General Fund as part of the Governor's Deficit Management Plan. For the FY 2004-2005 biennium, P.L. 224-2003 appropriated \$7.0 million for School and Library Internet Connection and \$2.5 million for the INSPIRE project. P.L. 246-2005 appropriated \$4.75 million for FY 2006 and \$4.75 million for FY 2007 for these projects. P.L. 234-2007 appropriated \$5.0 million for FY 2008 and \$5.0 million for FY 2009 for these projects. P.L. 182-2009(ss) appropriated \$4.3 million for FY 2010, \$4.3 million for FY 2011 towards the technology fund project. P.L.229-2011 appropriated \$4.5 million for FY 2013 towards the technology fund. Actual distributions to the local entities in FY 2013 are reflected in *Table 1* and *Table 2*. Disbursements to schools and school corporations are shown based on the county in which the school or school corporation's central office is located.

21st Century Research and Technology Fund: P.L. 273-1999 and P.L. 190-1999 8. established the Indiana 21st Century Research and Technology Fund, which provides grants and loans to support economic development. These projects include increasing the capacity of Indiana institutions of higher education, Indiana businesses, and Indiana nonprofit corporations to compete successfully for federal and private research funding. They are also intended to stimulate the transfer of research and technology into marketable products and to assist in diversifying Indiana's economy by focusing investment in biomedical research and biotechnology, information technology, and other high technology industry. The General Assembly appropriated \$50.0 million for the FY 2000-2001 biennium and \$50.0 million for the FY 2002-2003 biennium. During FY 2002, the Budget Committee completed the approval for the \$50.0 million appropriated for the FY 2000-2001 biennium. In FY 2002, administrative costs up to \$700,000 were approved and distributed from the FY 2002 appropriation. In total, the 21st Century Research and Technology Fund received disbursements amounting to \$50.7 million during FY1999-2004. In April 2002, the remaining \$49.3 million of the FY 2002-2003 appropriation was transferred by the State Board of Finance to the General Fund as part of the Governor's Deficit Management Plan. Subsequently, P.L. 192-2002 cancelled the FY 2002-2003 appropriation and instead appropriated \$15.0 million for FY 2003 and FY 2004 from the General Fund. The \$15.0 million appropriated for FY 2004 was cancelled and P.L. 246-2005 appropriated \$75.0 million for the FY 2005-2006 biennium from the "Tobacco Master Settlement Agreement." A further \$75.0 million was transferred from the Tobacco Master Settlement Fund to the 21st Century Research and Technology Fund during the FY 2006-2007 biennium. There have been no further appropriations since the FY2006-2007 biennium.

9. Digital Television Conversion for Indiana Public Television Stations: P.L. 272-1999 established a \$20.0 million appropriation for the FY 2000-2001 biennium to provide digital conversion grants to public television stations. \$4.0 million of the appropriation was transferred to the General Fund under the Governor's Deficit Management Plan. \$16.0 million was distributed between FY 2000 and FY 2003. Subsequently, the Budget Committee approved \$1.8 million in FY 2004 which was distributed in FY 2004 and FY 2005.

10. Indiana University-Proton Therapy: P.L. 273-1999 appropriated \$10.0 million for the FY 2001-2002 biennium for Indiana University's Proton Therapy Center, which provides precise radiation treatment for certain cancers.

11. Local Road and Street Account Distribution: P.L. 340-1996 appropriated \$30.0 million in FY 1996 and FY 1997 from the Lottery and Gaming Surplus Account for local roads and streets. It provided for the distribution of the appropriation in the same manner as the regular Motor Vehicle Highway Fund distribution to the Local Road and Street Account.

12. Purdue University - Nanotechnology: P.L. 291-2001 appropriated \$5.0 million for the FY 2002-2003 biennium for construction of the Purdue University Nanotechnology building. In April of 2002, the \$5.0 million appropriated was transferred by the State Board of Finance to the General Fund as part of the Governor's Deficit Management Plan. In FY 2005, the Budget Committee approved the appropriated amount for the program. The program received \$5.0 million in April2005 from the Build Indiana Fund.

13. Higher Education Technology: P.L. 291-2001 appropriated \$58.0 million for the FY 2002-2003 biennium for higher education technology projects. In April 2002, \$29.0 million of this appropriation was transferred by the State Board of Finance to the General Fund as part of the Governor's Deficit Management Plan. P.L. 178-2002 specified that the remaining \$29.0 million be used in FY 2003 to offset a \$29.0 million reduction in university operating appropriations.

14. Property Tax Replacement Fund & General Fund Transfers: P.L. 291-2001 specified that \$200.0 million be transferred from the Lottery and Gaming Surplus Account to the Property Tax Replacement Fund during FY 2002. In FY 2003, another \$175.0 million was transferred from the Lottery and Gaming Surplus Account to the Property Tax Replacement Fund. The Fund also received revenue from riverboat wagering taxes until December 2008. Starting in January 2009, the wagering tax revenue is deposited in the State General Fund. The PTRF/GF received a total of \$4,441.9 million in riverboat wagering taxes between FY 2003 and FY 2013. The General Fund also received \$573.8 million in slot machine wagering tax from the two Indiana racetracks. Under P.L. 224-2003, the FY 2003 amount of \$33.0 million was not distributed as local revenue sharing, but was transferred to the State General Fund on June 30, 2003.

15. Unallocated Portions of Approved Funds: Certain category funds are approved by the Budget Committee prior to their allocation to specific projects or are not attributed to certain counties. These unallocated amounts are shown among the "amounts not yet allocated" at the end of *Table 2*.

Riverboat Admissions and Wagering Tax Distributions

Table 3 summarizes the total riverboat and racino tax distributions for FY 2013 and the cumulative amount since FY 1996. *Tables 4* and 5 present the riverboat admissions and wagering tax distributions as received by specific state and local units.

Table 4 shows the distribution of riverboat admissions tax to local units in FY 2013 and cumulative since FY 1996. The tax is imposed on the patrons of the riverboats. The riverboat license holder collects and remits the tax to the Department of Revenue. The admission tax monies are deposited in the State General Fund and distributed quarterly as follows:

- 1. For riverboats in Dearborn, Harrison, LaPorte, Ohio, Switzerland and Vanderburgh Counties:
 - \$1.00 to the "home dock" city or county in which boat is docked
 - \$1.00 to the county in which boat is docked
 - \$0.10 to the county convention and visitor bureau or promotion fund
 - \$0.15 to the State Fair Commission
 - \$0.10 to the Division of Mental Health and Addiction
 - \$0.65 to the Indiana Horse Racing Commission
- 2. For riverboats in Lake County:
 - \$1.00 to the "home dock" city or county in which boat is docked
 - \$1.00 to the county in which boat is docked
 - \$0.09 to the county convention and visitor bureau or promotion fund (capped at 90% of FY 2002 level)
 - \$0.10 to the Northwest Indiana Law Enforcement Training Academy (capped at 10% of the FY 2002 level provided to the Convention Bureau)
 - \$0.15 to the State Fair Commission
 - \$0.10 to the Division of Mental Health and Addiction
 - \$0.65 to the Indiana Horse Racing Commission

P.L. 192-2002(ss) capped the above distributions at the amounts received during FY 2002. Any shortfall in distributions has to be met through distributions from riverboat wagering tax revenues deposited in the General Fund. Any distributions made from the General Fund are to be made by September 15 of the succeeding fiscal year. P.L. 233-2007 specifies that beginning with the first year in which slot machine wagering is allowed at horse racing facilities, the Riverboat Admissions Tax revenue otherwise distributed to the Indiana Horse Racing Commission (IHRC) is reduced each state fiscal year by the money that is dedicated to purses, breed development, and horsemen's associations. Beginning in FY 2013, the slot machines adjusted gross revenue deposited towards the purses, breed development, and horsemen's associations has exceeded the guaranteed admissions tax distribution to the IHRC. The IHRC portion of admissions tax was deposited in the State General Fund.

P.L. 92-2003 eliminated the Patoka Lake riverboat license and provisions relating to that license and authorized a riverboat in Orange County. The admissions tax distribution cap and guarantee that apply to the other riverboats do not apply to the Orange County casino.

Distributions of admissions tax collected at the Orange County Casino after June 30, 2010, were changed by P.L. 96-2010. *Figure 5* provides the old and the new distribution plans. Admissions tax revenues from the Orange County casino were distributed as follows in FY 2013:

29.33% to Orange County
26.67% divided equally between French Lick and West Baden Springs
6.67% to the Town of Orleans
6.67% to the Town of Paoli
30.66% to the Indiana Economic Development Corporation

Table 5 displays the riverboat wagering tax distributions to local units in FY 2013 and on a cumulative basis since FY 1996. The tax is paid by an organization that holds an owner's license for riverboat gambling operations. Beginning July 1, 2002, the tax is paid on: (1) 22.5% of adjusted gross receipts if the riverboat does not implement flexible scheduling; or (2) the riverboat is subject to graduated tax rates presented in the table below if the riverboat implements flexible scheduling. Effective July 1, 2007, P.L 233-2007 increased the wagering tax rate on AGR above \$600.0 million from 35% to 40% of the incremental AGR.

Taxable AGR Increment	Tax Rate on AGR
Earned July 1 to June 30	Increment
\$25M and under	15%
Over \$25M up to \$50M	20%
Over \$50M up to \$75M	25%
Over \$75M up to \$150M	30%
Over \$150M up to \$600M	35%
Over \$600M	40%

The Department of Revenue deposits the riverboat wagering tax revenue into the state Gaming Fund. The funds are first appropriated to the Indiana Gaming Commission for administrative expenses. The first \$33.0 million of the remaining tax revenue is set aside for local revenue sharing. Revenue sharing money is distributed on a per capita basis to local units in counties that do not contain a riverboat casino.

After the set aside for revenue sharing, 25% of the tax remitted by a riverboat is distributed as follows:

In counties contiguous to Lake Michigan and counties along the Ohio River in which the riverboat is docked in the largest city in the county, funds are distributed to the city designated as the home dock.

In counties along the Ohio River in which the riverboat is not docked in the largest city in the county, the funds are distributed to the county in which the boat is docked.

P.L. 192-2002(ss) amended the existing riverboat admission and wagering tax structure's and established a new system of revenue distribution that requires the amount that exceeds a city or county's FY 2002 distribution to be deposited in the State General Fund.

Wagering tax revenues from the Orange County casino were distributed as follows in FY 2013:

- 9% to Orange County
- 16% divided equally between French Lick and West Baden Springs
- 19% to the West Baden Historic Hotel Preservation and Maintenance Fund
- 8% to the Orange County Development Commission
- 5% to the town of Orleans
- 5% to the town of Paoli
- 0.5% to the Indiana Economic Development Corporation
- 37.5% to the General Fund

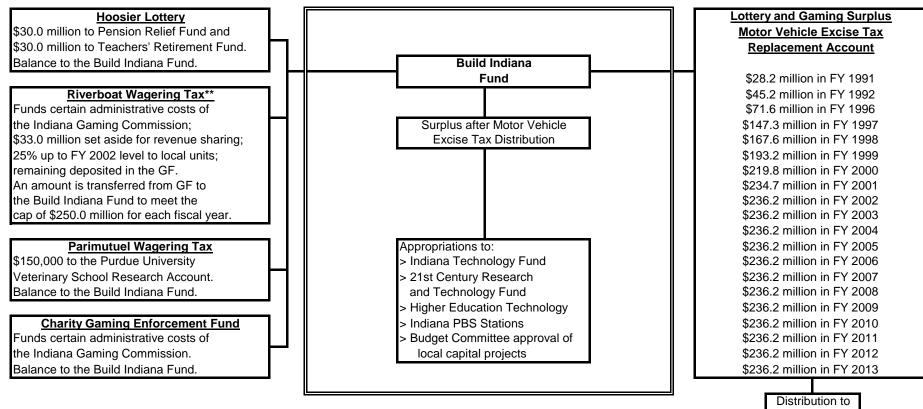
If the balance in the West Baden Historic Hotel Preservation and Maintenance Fund exceeds \$20.0 million, the remaining revenue must be distributed to the General Fund. Distributions of wagering tax collected after June 30, 2010, were changed by P.L. 96-2010. *Figure 5* provides the old and the new distribution plan.

P.L. 233-2007 authorized Indiana horse track owners to install up to 2,000 slot machines on their premises. Hoosier Park in Anderson and Indiana Downs in Shelbyville started operating gambling games facilities in June 2008. *Figures 6* and 7 illustrate the distribution of revenues received by state and local units from these facilities. P.L. 233-2007 required each licensee to pay an initial licensing fee of \$250.0 million payable in two annual installments. It also required the Indiana Gaming Commission to deposit the initial licensing fees into the Property Tax Replacement Trust Fund (PTRTF). The fund also received Slot Machine Wagering Taxes. In FY 2008, \$305.0 million was deposited in the fund. The money in the fund was used for property tax rebates to Indiana residents. Effective January 1, 2009, P.L. 146-2008 changed all references to the Property Tax Replacement Trust Fund in Indiana law to the State General Fund.

P.L. 95-2008 allowed pull tab, punchboard, tip board, winner takes all, and raffles in a tavern. It provided the Indiana Alcohol & Tobacco Commission (ATC) the authority to issue endorsements or licenses for retailing, distributing, and manufacturing Type II gambling games in Indiana. It sets an annual endorsement fee for a retailer at \$250 in the first year and an annual renewal fee based on the preceding year's adjusted gross revenue. The Act provided for a graduated fee for annual renewals of the retailer's endorsement. It specified 11 brackets based on the adjusted gross revenue received by the retailer. The fee ranges from \$50 for the lowest tier to \$26,000 for the highest tier. Any retailer with adjusted gross revenue of at least \$3 million is required to pay a renewal fee of \$26,000. The annual license fee is \$1,000 for a distributor and \$1,500 for a manufacturer. This law was effective starting in FY 2009.

Statutory References: The 1989 Lottery Act is P.L. 341-1989(ss), signed May 9, 1989. The 1989 Budget Act is P.L. 357-1989(ss), signed May 9, 1989. The 1990 Lottery Amendments are P.L. 33-1990, signed March 20, 1990. The 1990 Budget Amendments are P.L. 185-1990, signed March 20, 1990. The 1991 Budget Act is P.L. 240-1991(ss2), signed June 14, 1991. The 1993 Budget Act is P.L. 277-1993(ss), passed over veto June 30, 1993, and is supplemented by P.L. 278-1993(ss), signed June 30, 1993. P.L. 25-1995, signed May 1, 1995. P.L. 26-1996, signed February 22, 1996. The 1999 Budget Act is P.L. 273-1999, signed May 13, 1999. The 2001 Budget Act is P.L. 291-2001, which passed into law without the Governor's signature. The 2002 special session deficit management and tax-restructuring act is P.L. 192-2002(ss), which was signed July 1, 2002. The 2003 Budget Act is P.L. 224-2003, signed May 8, 2003. The 2005 Budget Act is P.L. 246-2005, signed May 13, 2005. P.L. 91-2006 signed March 20, 2006. P.L. 233 & 234-2007 signed May 11, 2007. P.L. 146 & P.L. 95-2008 signed March 19, 2008, P.L. 142-2009(ss) signed May 12, 2009, P.L. 182-2009(ss) signed June 30, 2009, and P.L. 229-2011 signed May 10, 2011.

Figure 1 BUILD INDIANA FUND Sources and Uses *

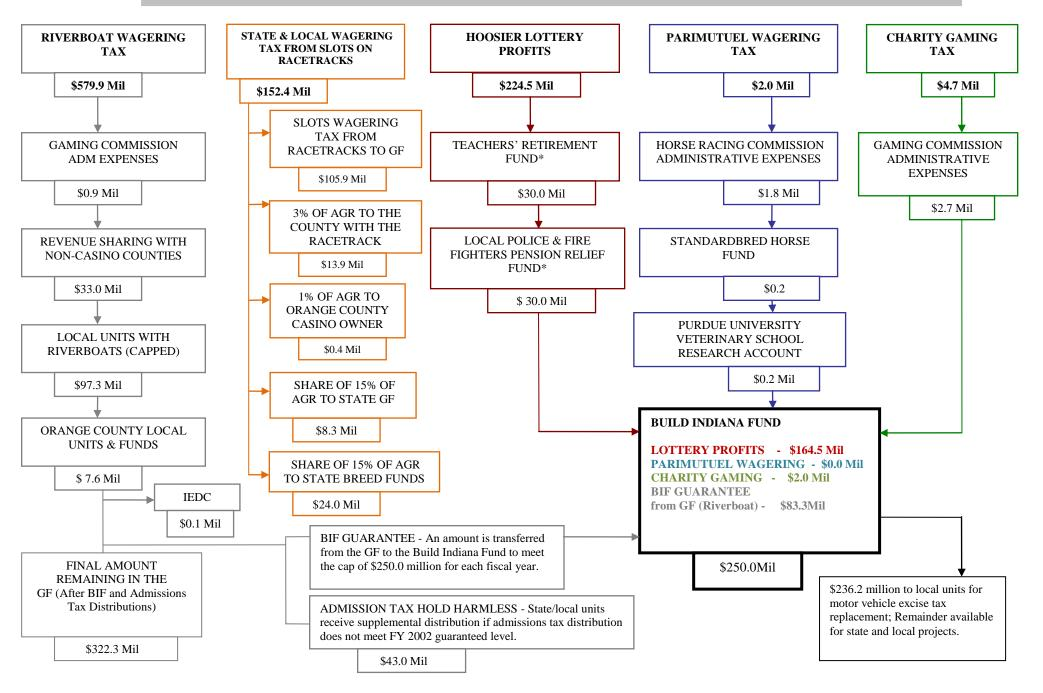


* Please refer to Figures 2a & 2b for disposition of lottery and gaming revenues.

** Please refer to Figures 3, 4 & 5 for Riverboat Admissions Tax and Riverboat Wagering Tax distribution details.

Distribution to Counties for Motor Vehicle Excise Tax Replacement

Figure 2a: FY 2013 DISPOSITION OF LOTTERY AND GAMING REVENUES



¹Figure 2b: DISPOSITION OF LOTTERY AND GAMING REVENUES FY 1989-FY 2013

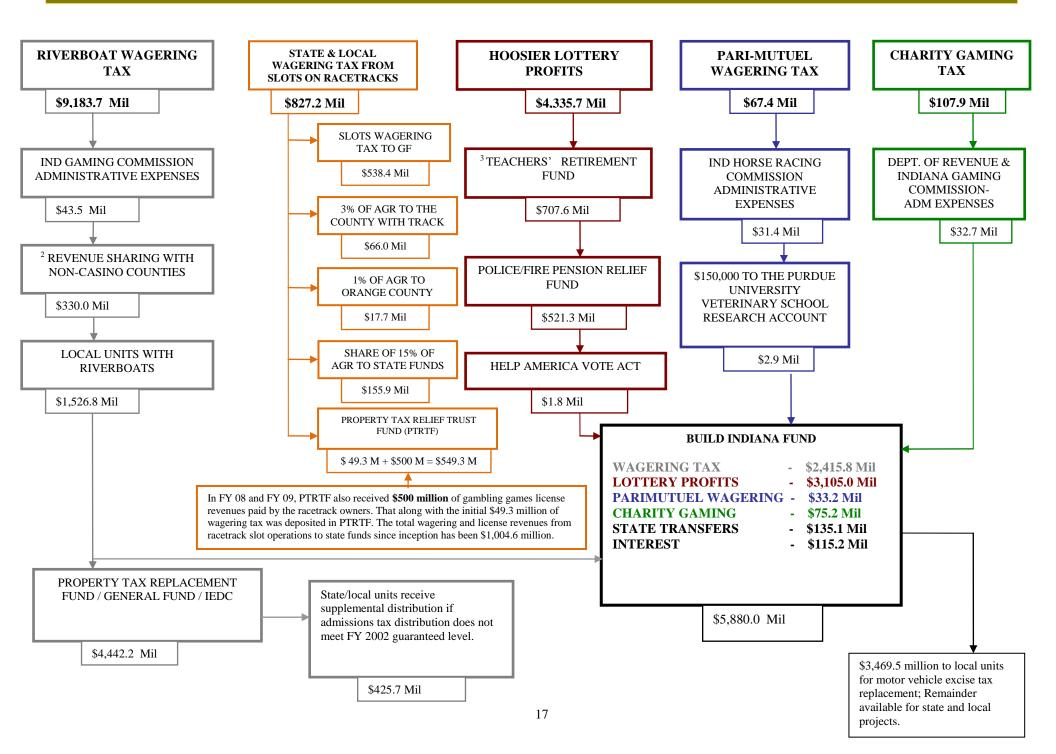


Figure 2b continued from page 17

¹ The chart above illustrates the historical total distribution of lottery and gaming revenues since the inception of each activity. The top most box of each type of activity represents the total revenue distributed through FY 2013. The corresponding flowchart presents the amount of revenue distributed to various accounts. The Build Indiana Fund, which receives most of the residual lottery and gaming revenues, also receives state transfers and interest revenues.

² Under P.L. 224-2003, the FY 2003 amount of \$33.0 million was not distributed as local revenue sharing but was transferred to the State General Fund on June 30, 2003.

³ P.L. 224-2003 required the FY 2004 and FY 2005 distribution of \$30.0 million to TRF to be used to reduce the employer contribution of school corporations to TRF.

Listed below are other gaming taxes.

TAX TYPE	DISTRIBUTION	TOTAL DIST. SINCE START OF OPERATIONS
RIVERBOAT ADMISSIONS TAX	\$3 per patron collected and remitted by the licensee. The revenue is distributed to local and state units.	\$1,472.4 Mil*
PARIMUTUEL ADMISSIONS TAX	\$0.20 per person on paid admission to a horse track or satellite facility. 50% to General Fund and 50% in equal share to city and county in which the facility is located.	\$0.3 Mil
PARIMUTUEL SATELLITE FACILITY TAX	0.5% of total wager made in a satellite facility. 50% to livestock industry promotion and development fund, and 50% to state fair commission.	\$10.0 Mil

* Riverboat Admissions Tax figure does not include the supplemental distribution made from wagering tax deposited in State General Fund. This amount is included in the wagering tax revenue distribution in the chart.

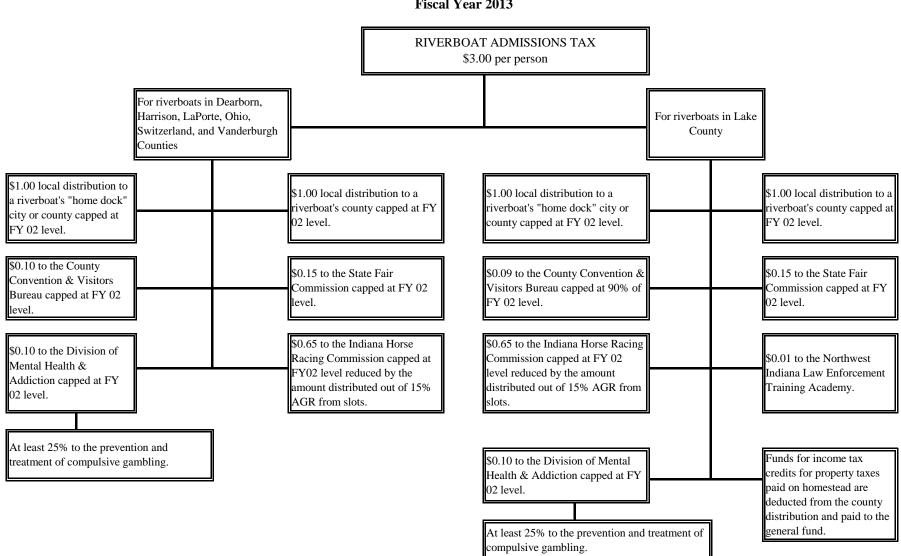


Figure 3 RIVERBOAT ADMISSIONS TAX DISTRIBUTIONS Fiscal Year 2013

Notes:

(1) Distribution amounts in excess of an entity's FY 02 base level of funding are paid to the State General Fund.

(2) This chart does not show the distributions established for the Orange County riverboat. Please see Figure 5.

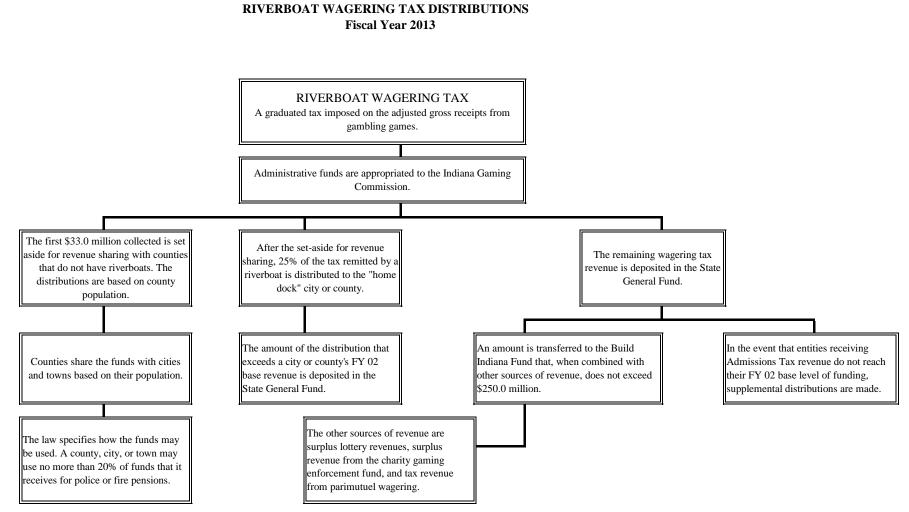
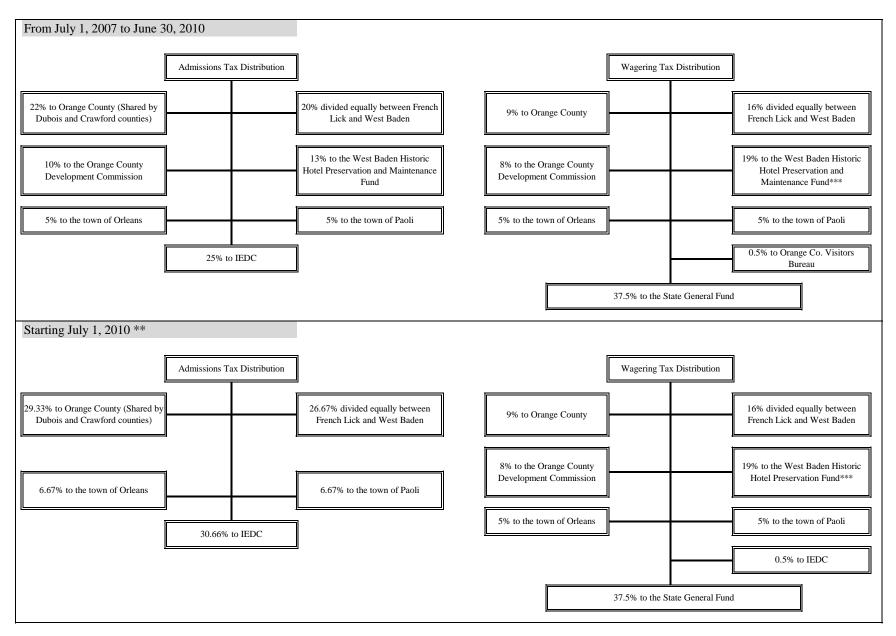


Figure 4

Notes: This chart does not show the distributions established for the Orange County riverboat. Please see Figure 5.

Figure 5 ORANGE COUNTY CASINO TAX DISTRIBUTIONS*



* French Lick Resort Casino started operations in Orange County in November 2006.

** Distributions of Admissions Tax collected after June 30, 2010 were changed by P.L. 96-2010.

*** Once the balance in the fund exceeds \$20.0 million, this revenue must be distributed to the State General Fund.

FIGURE 7

DISTRIBUTION OF 15% ADJUSTED GROSS RECEIPT FROM SLOT MACHINE WAGERING TO HORSE RACING INDUSTRY

FISCAL YEAR 2013

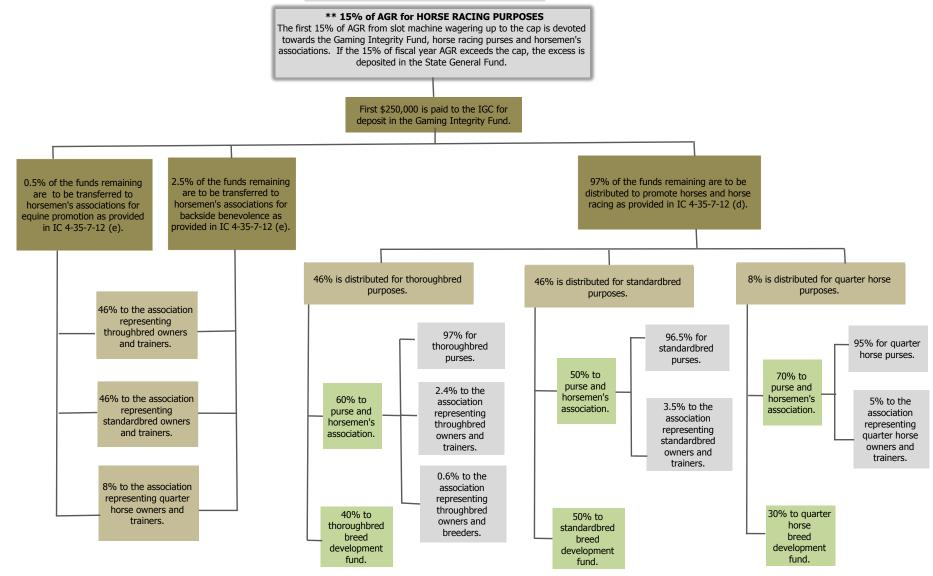
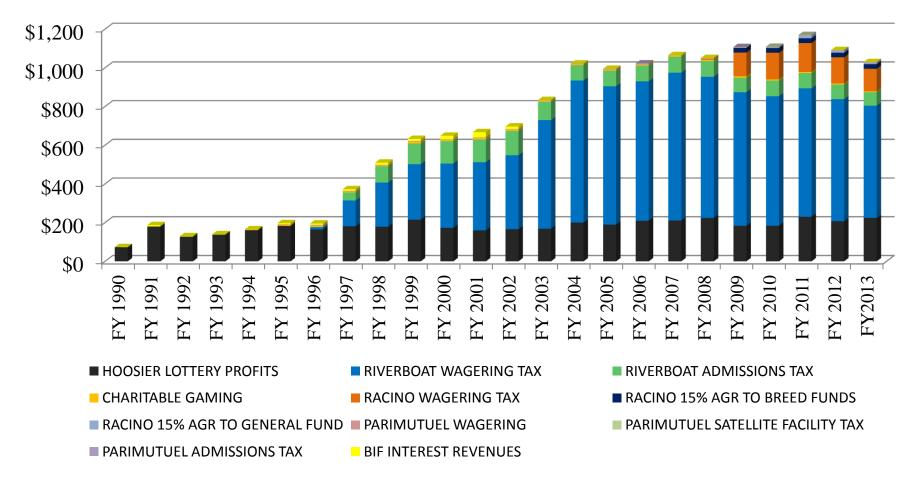


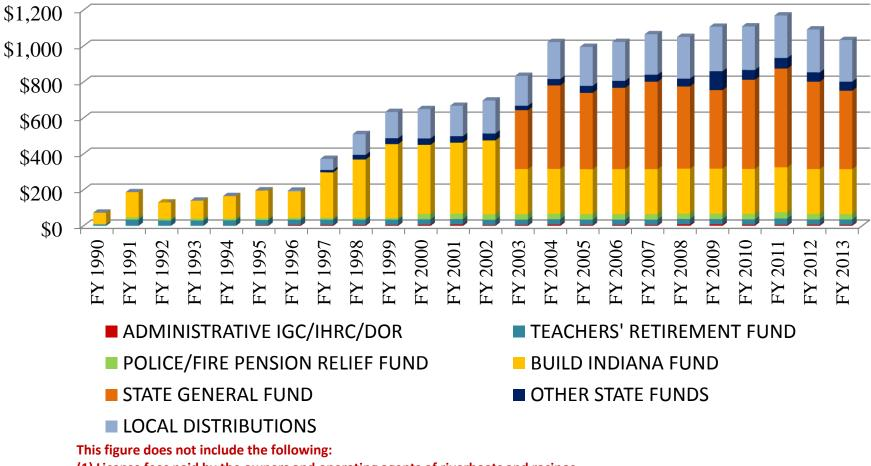
FIGURE 8 GAMING REVENUES BY TYPE (in \$ Million)



This figure does not include the following:

- (1) License fees paid by the owners and operating agents of riverboats and racinos.
- (2) License fees paid by the suppliers of gaming equipment.
- (3) Payments made under local development agreements by the riverboats & racinos to the local units.
- (4) Administrative expenses of the Hoosier Lottery before the profits are transferred to the state.

FIGURE 9(a) DISTRIBUTION OF GAMING REVENUES AND BIF INTEREST BY TYPE OF DISTRIBUTION (in \$ Million)



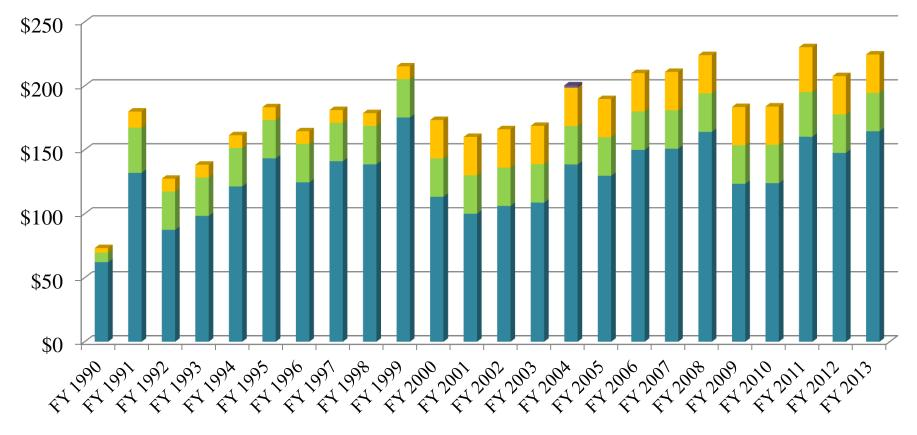
(1) License fees paid by the owners and operating agents of riverboats and racinos.

(2) License fees paid by the suppliers of gaming equipment.

(3) Payments made under local development agreements by the riverboats & racinos to the local units.

(4) Administrative expenses of the Hoosier Lottery before the profits are transferred to the state.

FIGURE 9(b) DISTRIBUTION OF HOOSIER LOTTERY PROFITS (in \$ Million)



BIF Build Indiana Fund

TRF
Teachers'
Retirement
Fund

PRF Police/Fire Pension Relief Fund HAVA Help America Vote Act

FIGURE 9(c) DISTRIBUTION OF RIVERBOAT WAGERING TAX REVENUES (in \$ Million)

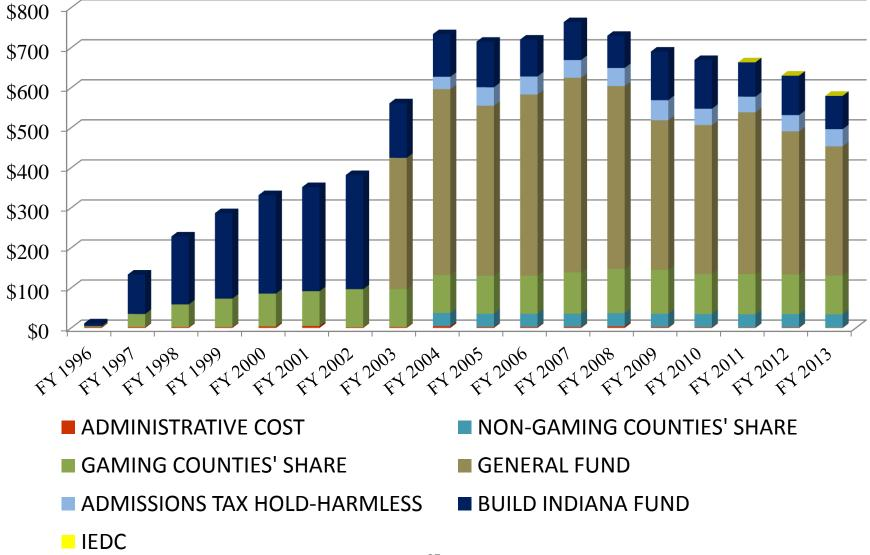
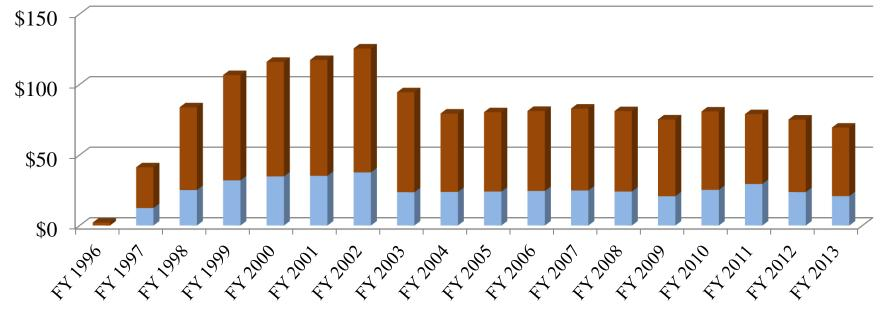


FIGURE 9(d) DISTRIBUTION OF RIVERBOAT ADMISSIONS TAX REVENUES (in \$ Million)



STATE AGENCIES AND FUNDS

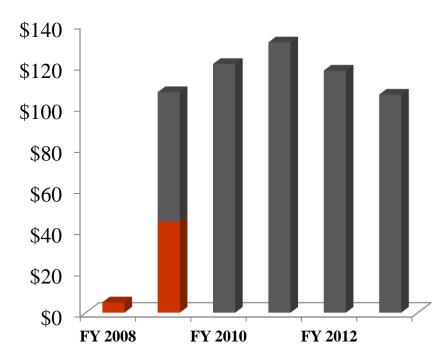
Indiana Horse Racing Commission, Indiana General Fund, Mental Health Fund, Indiana State Fair Commission. LOCAL UNITS

Counties, cities, towns, and local funds receive this distribution.

Effective July 1, 2002, Indiana riverboats were allowed to request flexible scheduling. Each Indiana riverboat made such a request and the Indiana Gaming Commission granted those requests. The admissions tax of \$3.00 per person/per excursion also changed for those riverboats implementing flexible scheduling to a rate of \$3.00 per person. This resulted in a reduced collection of admissions tax as seen in the chart above.

FIGURE 9(e) DISTRIBUTION OF RACINO WAGERING TAX REVENUES (in \$ Million)

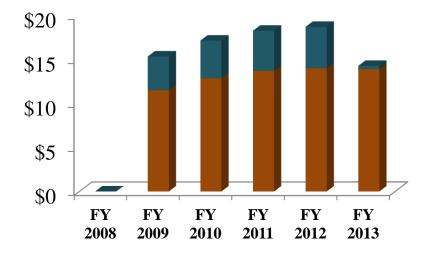
RACINO WAGERING TAX TO STATE



PROPERTY TAX REPLACEMENT TRUST FUND

GENERAL FUND

RACINO WAGERING TAX TO OTHER ENTITIES



3% OF AGR TO RACINO COUNTIES 1% OF AGR TO ORANGE COUNTY CASINO

FIGURE 10 HISTORICAL BUILD INDIANA FUND DISTRIBUTIONS FY 1990 - FY 2013 (in \$ Million)

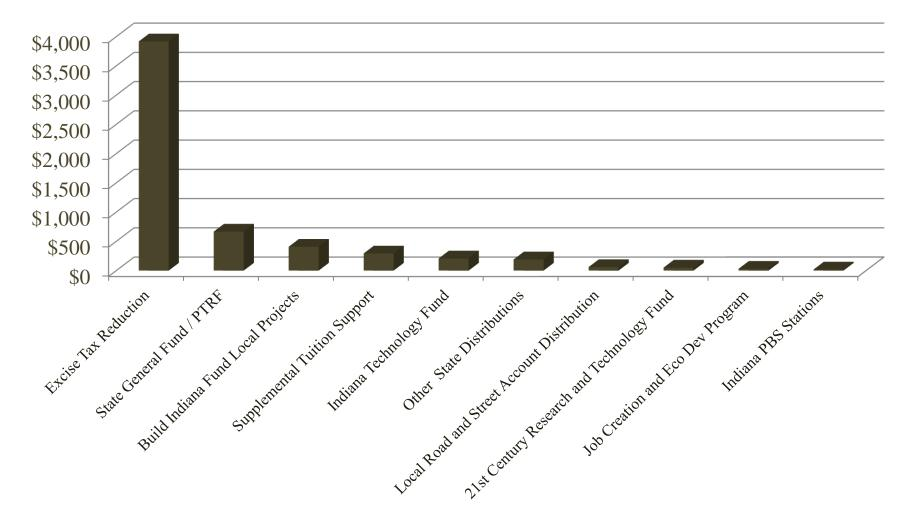


Table 1Distribution of Build Indiana Fund andDistribution of Lottery Share to TRF & PERFFiscal Year 2013and Cumulative: FY 1989 Through FY 2013by Expenditure/Distribution Category(in Dollars)

	Fiscal Year 2013	Cumulative Total Fiscal Years 1989 - 2013
State Totals by Expenditure/Distribution Category		
Excise Tax Reduction	\$236,212,440	\$3,941,929,776
Supplemental Tuition Support		\$293,208,199
Job Creation and Economic Development		\$30,000,000
Build Indiana Fund Local Projects		\$408,023,074
Local Road and Street Account Distribution		\$60,000,000
Indiana Technology Fund	\$4,500,000	\$209,799,289
21st Century Research and Technology Fund		\$50,699,998
Digital Television Conversion for Indiana PBS Stations		\$17,879,380
Little Calumet River Basin Commission		\$3,000,000
Indiana University Proton Therapy		\$10,000,000
Purdue University-NAnotechnology		\$5,000,000
Higher Education Technology		\$29,000,000
Department of Natural Resources State Projects		\$2,750,000
Indiana Department of Transportation Projects		\$6,156,833
Stream Pollution Control Grants		\$22,800,000
Other State & Local Distributions	\$9,283,992	\$48,600,660
Transfer to the General Fund		\$291,304,622
Property Tax Replacement Fund Transfer		\$375,000,000
1992-93 Biennium Appropriations to the Highway Construction Account		\$72,500,000
Total - Build Indiana Fund Distributions	\$249,996,432	\$5,877,651,831
City and Town Police and Fire Pensions	\$30,000,000	\$521,332,833
Teachers' Retirement Fund Pre-1996 Account	\$30,000,000	\$707,600,000
Teachers' Retirement Fund 1996 Account	+++++++++++++++++++++++++++++++++++++++	\$60,000,000
Total - Retirement Fund Distributions	\$60,000,000	\$1,288,932,833
GRAND TOTAL	\$309,996,432	\$7,166,584,664

NOTE:

This table illustrates the distributions from the Build Indiana Fund for FY 2013 and cumulative since FY 1989. As stated earlier in this report, \$5,877.5 million was distributed from the Build Indiana Fund between FY 1989 and FY 2013. The table above also includes the distributions of lottery profits deposited in the Teachers' Retirement Fund (TRF) and Police / Fire Pension Relief Fund (PRF). \$707.6 million of lottery profits have been distributed to TRF. \$521.3 million in lottery profits have been distributed to PRF.

Table 2 Distribution of Build Indiana Fund and Distribution of Lottery Share to TRF & PERF Fiscal Year 2013 and Cumulative: FY 1989 Through FY 2013 by County (in Dollars)

(III Donars)		
County Name	Fiscal Year 2013	Cumulative Total Fiscal Years 1989 - 2013
<u>1</u> <u>Adams</u>		
Excise Tax Reduction	\$791,111	\$15,364,515
Supplemental Tuition Support		\$1,544,370
City and Town Police and Fire Pensions	\$64,333	\$951,723
Build Indiana Fund Local Projects		\$2,012,831
Local Road and Street Account Distribution		\$299,509
Indiana Technology Fund	\$33,611	\$1,342,269
Total	\$889,054	\$21,515,216
<u>2</u> <u>Allen</u>		
Excise Tax Reduction	\$12,242,010	\$211,459,918
Supplemental Tuition Support		\$13,905,752
City and Town Police and Fire Pensions	\$2,083,221	\$32,844,842
Build Indiana Fund Local Projects		\$17,722,238
Local Road and Street Account Distribution		\$3,484,576
Indiana Technology Fund	\$38,365	\$5,501,804
Total	\$14,363,596	\$284,919,130
<u>3 Bartholomew</u>		
Excise Tax Reduction	\$2,960,648	\$50,324,456
Supplemental Tuition Support		\$3,277,832
City and Town Police and Fire Pensions	\$382,657	\$5,666,058
Job Creation and Economic Development		\$2,266,667
Build Indiana Fund Local Projects		\$7,324,741
Local Road and Street Account Distribution		\$755,581
Indiana Technology Fund	\$14,798	\$1,710,526
Total	\$3,358,103	\$71,325,861
4 Benton		
Excise Tax Reduction	\$319,155	\$5,539,950
Supplemental Tuition Support	<i>4017,100</i>	\$606,985
City and Town Police and Fire Pensions		\$000,509 \$0
Build Indiana Fund Local Projects		\$924,850
Local Road and Street Account Distribution		\$96,453
Indiana Technology Fund	\$5,852	\$571,475
Total	\$325,008	\$7,739,712
A V 1004	ψ525,000	ψ1,137,112

County Name	Fiscal Year 2013	Cumulative Total Fiscal Years 1989 - 2013
5 Blackford		
Excise Tax Reduction	\$393,339	\$7,300,672
Supplemental Tuition Support	<i><i><i><i><i>ϕ</i>ϕϕϕϕϕϕϕϕϕϕϕ</i></i></i></i>	\$812,813
City and Town Police and Fire Pensions	\$18,311	\$424,647
Build Indiana Fund Local Projects		\$1,998,850
Local Road and Street Account Distribution		\$148,169
Indiana Technology Fund	\$4,250	\$423,965
Total	\$415,901	\$11,109,116
<u>6</u> Boone		
Excise Tax Reduction	\$3,105,373	\$43,505,655
Supplemental Tuition Support		\$2,161,371
City and Town Police and Fire Pensions	\$74,661	\$960,595
Build Indiana Fund Local Projects		\$2,778,109
Local Road and Street Account Distribution		\$459,104
Indiana Technology Fund	\$28,105	\$1,647,577
Total	\$3,208,139	\$51,512,410
7 Brown		
Excise Tax Reduction	\$543,411	\$9,882,689
Supplemental Tuition Support		\$740,722
City and Town Police and Fire Pensions		\$0
Build Indiana Fund Local Projects		\$1,169,221
Local Road and Street Account Distribution		\$156,800
Indiana Technology Fund	\$6,922	\$525,277
Total	\$550,333	\$12,474,709
<u>8</u> <u>Carroll</u>		
Excise Tax Reduction	\$763,663	\$13,274,751
Supplemental Tuition Support		\$868,712
City and Town Police and Fire Pensions	\$266	\$74,573
Build Indiana Fund Local Projects		\$702,161
Local Road and Street Account Distribution	¢10.717	\$197,670
Indiana Technology Fund	\$12,717	\$660,261
Total	\$776,645	\$15,778,128
<u>9</u> <u>Cass</u>		* ~~ /
Excise Tax Reduction	\$1,184,418	\$22,435,739
Supplemental Tuition Support		\$2,260,380
City and Town Police and Fire Pensions	\$197,362	\$3,102,247
Build Indiana Fund Local Projects		\$3,288,510
Local Road and Street Account Distribution	****	\$396,142
Indiana Technology Fund	\$26,043	\$1,161,735
Wabash River Heritage	¢1 407 000	\$269,920
Total	\$1,407,822	\$32,914,673

County Name	Fiscal Year 2013	Cumulative Total Fiscal Years 1989 - 2013
<u>10</u> <u>Clark</u>		
Excise Tax Reduction	\$3,579,190	\$60,051,421
Supplemental Tuition Support	\$5,575,190	\$4,914,248
City and Town Police and Fire Pensions	\$422,943	\$5,819,808
Build Indiana Fund Local Projects	ψτ22,7τ3	\$9,374,127
Local Road and Street Account Distribution		\$949,229
Indiana Technology Fund	\$35,799	\$2,419,128
Total	\$4,037,932	\$83,527,961
<u>11 Clay</u>		
Excise Tax Reduction	\$859,121	\$15,131,731
Supplemental Tuition Support		\$1,515,188
City and Town Police and Fire Pensions	\$37,519	\$670,530
Build Indiana Fund Local Projects		\$1,697,778
Local Road and Street Account Distribution		\$256,535
Indiana Technology Fund	\$7,882	\$819,888
Total	\$904,522	\$20,091,649
12 Clinton		
Excise Tax Reduction	\$1,076,710	\$19,363,325
Supplemental Tuition Support		\$1,993,146
City and Town Police and Fire Pensions	\$171,105	\$2,997,817
Build Indiana Fund Local Projects		\$1,730,231
Local Road and Street Account Distribution		\$325,726
Indiana Technology Fund Total	\$22,150 \$1,269,966	\$1,324,697 \$27,734,942
13 Crawford		
Excise Tax Reduction	\$231,225	\$4,561,763
Supplemental Tuition Support		\$617,386
City and Town Police and Fire Pensions		\$0
Build Indiana Fund Local Projects		\$1,415,324
Local Road and Street Account Distribution		\$100,059
Indiana Technology Fund	\$6,563	\$634,630
Total	\$237,787	\$7,329,161
14 Daviess		
Excise Tax Reduction	\$994,108	\$15,599,753
Supplemental Tuition Support		\$1,350,582
City and Town Police and Fire Pensions	\$36,340	\$796,632
Build Indiana Fund Local Projects		\$1,939,070
Local Road and Street Account Distribution		\$244,935
Indiana Technology Fund	\$22,928	\$900,841
Total	\$1,053,376	\$20,831,813

County Name	Fiscal Year 2013	Cumulative Total Fiscal Years 1989 - 2013
15 Dearborn		
Excise Tax Reduction	\$1,830,409	\$30,730,763
Supplemental Tuition Support		\$2,562,385
City and Town Police and Fire Pensions	\$42,592	\$519,135
Build Indiana Fund Local Projects		\$1,422,109
Local Road and Street Account Distribution		\$451,055
Indiana Technology Fund	\$43,539	\$1,908,372
Total	\$1,916,540	\$37,593,819
16 Decatur		
Excise Tax Reduction	\$914,246	\$15,248,186
Supplemental Tuition Support		\$1,414,236
City and Town Police and Fire Pensions	\$35,439	\$794,236
Build Indiana Fund Local Projects		\$2,326,311
Local Road and Street Account Distribution		\$236,036
Indiana Technology Fund	\$6,442	\$848,889
Total	\$956,126	\$20,867,893
17 DeKalb		
Excise Tax Reduction	\$1,355,183	\$24,119,074
Supplemental Tuition Support		\$2,151,930
City and Town Police and Fire Pensions	\$21,650	\$342,822
Build Indiana Fund Local Projects		\$1,744,815
Local Road and Street Account Distribution		\$411,037
Indiana Technology Fund	\$18,278	\$1,714,050
Total	\$1,395,111	\$30,483,728
18 Delaware		
Excise Tax Reduction	\$3,499,386	\$64,115,412
Supplemental Tuition Support		\$6,006,536
City and Town Police and Fire Pensions	\$650,804	\$11,052,499
Build Indiana Fund Local Projects		\$6,054,088
Local Road and Street Account Distribution		\$1,188,054
Indiana Technology Fund	\$43,938	\$2,956,332
Total	\$4,194,128	\$91,372,921
19 Dubois		
Excise Tax Reduction	\$1,724,372	\$28,477,881
Supplemental Tuition Support		\$1,955,731
City and Town Police and Fire Pensions	\$32,778	\$463,676
Build Indiana Fund Local Projects		\$6,293,236
Local Road and Street Account Distribution		\$368,240
Indiana Technology Fund	\$51,014	\$1,491,406
Total	\$1,808,163	\$39,050,170

Total\$837,2 22 Flovd Excise Tax ReductionSupplemental Tuition SupportCity and Town Police and Fire Pensions\$2,669,2Build Indiana Fund Local Projects\$509,5Local Road and Street Account Distribution\$24,5Indiana Technology Fund\$24,5Total\$3,204,0	\$7,963,125 216 \$12,171,045 \$8,694,986 \$1,747,760 \$4,839,082
Excise Tax Reduction \$5,362,5 Supplemental Tuition Support \$723,2 Build Indiana Fund Local Projects \$723,2 Local Road and Street Account Distribution Indiana Technology Fund Indiana Technology Fund \$66,4 Total \$66,152,0 21 Favette \$66,152,0 Excise Tax Reduction \$66,6,0 Supplemental Tuition Support \$66,6,0 City and Town Police and Fire Pensions \$220,4 Build Indiana Fund Local Projects \$220,4 Local Road and Street Account Distribution \$837,2 Indiana Technology Fund \$9,9 Total \$837,2 22 Flovd \$2,669,2 Excise Tax Reduction \$2,669,2 Supplemental Tuition Support \$2,669,2 City and Town Police and Fire Pensions \$509,5 Build Indiana Fund Local Projects \$509,5 Local Road and Street Account Distribution \$24,4 Total \$24,5	\$7,963,125 216 \$12,171,045 \$8,694,986 \$1,747,760 \$4,839,082
Supplemental Tuition Support Stripper ensions City and Town Police and Fire Pensions \$723,2 Build Indiana Fund Local Projects Local Road and Street Account Distribution Indiana Technology Fund \$66,4 Total \$6152,0 21 Favette \$60,152,0 Excise Tax Reduction \$606,3 Supplemental Tuition Support \$606,4 City and Town Police and Fire Pensions \$220,4 Build Indiana Fund Local Projects \$20,4 Local Road and Street Account Distribution \$9,9 Indiana Technology Fund \$9,9 Total \$837,7 22 Floyd \$26,69,7 Supplemental Tuition Support \$2,669,2 City and Town Police and Fire Pensions \$20,9 Build Indiana Fund Local Projects \$2,669,3 Local Road and Street Account Distribution \$2,669,5 Supplemental Tuition Support \$509,5 Build Indiana Fund Local Projects \$509,5 Local Road and Street Account Distribution \$24,5 Total \$3,204,0	\$7,963,125 216 \$12,171,045 \$8,694,986 \$1,747,760 \$4,839,082
City and Town Police and Fire Pensions \$723,2 Build Indiana Fund Local Projects \$66,4 Local Road and Street Account Distribution \$66,4 Indiana Technology Fund \$66,4 Total \$6152,0 21 Favette \$606,8 Excise Tax Reduction \$606,9 Supplemental Tuition Support \$20,4 City and Town Police and Fire Pensions \$220,4 Build Indiana Fund Local Projects \$20,4 Local Road and Street Account Distribution \$9,9 Indiana Technology Fund \$9,9 Total \$837,1 22 Flovd \$20,669,1 Excise Tax Reduction \$2,669,2 Supplemental Tuition Support \$20,9 City and Town Police and Fire Pensions \$509,5 Build Indiana Fund Local Projects \$509,5 Local Road and Street Account Distribution \$24,5 Indiana Technology Fund \$24,5 Total \$3,204,0	216 \$12,171,045 \$8,694,986 \$1,747,760 \$4,839,082
Build Indiana Fund Local Projects Local Road and Street Account Distribution Indiana Technology Fund \$66,4 Total \$6,152,0 21 Favette \$606,1 Excise Tax Reduction \$606,5 Supplemental Tuition Support \$220,4 City and Town Police and Fire Pensions \$220,4 Build Indiana Fund Local Projects \$20,4 Local Road and Street Account Distribution \$837,7 7 Total \$837,7 22 Flovd \$\$2269,4 Excise Tax Reduction \$\$2,669,4 Supplemental Tuition Support \$\$2,669,4 City and Town Police and Fire Pensions \$\$20,669,4 Supplemental Tuition Support \$\$2,669,4 City and Town Police and Fire Pensions \$\$509,5 Build Indiana Fund Local Projects \$\$509,5 Local Road and Street Account Distribution \$\$2,669,4 Indiana Technology Fund \$\$2,669,4 Total \$\$3,204,0	\$8,694,986 \$1,747,760 \$4,839,082
Local Road and Street Account Distribution \$66,4 Indiana Technology Fund \$66,5 Total \$6,152,0 21 Favette \$606,1 Excise Tax Reduction \$606,5 Supplemental Tuition Support \$220,4 City and Town Police and Fire Pensions \$220,4 Build Indiana Fund Local Projects \$20,4 Local Road and Street Account Distribution \$9,9 Indiana Technology Fund \$9,9 Total \$837,7 22 Flovd \$220,6 Excise Tax Reduction \$2,669,7 Supplemental Tuition Support \$20,669,7 City and Town Police and Fire Pensions \$509,9 Build Indiana Fund Local Projects \$509,9 Local Road and Street Account Distribution \$2,669,4 Supplemental Tuition Support \$509,9 City and Town Police and Fire Pensions \$509,9 Build Indiana Fund Local Projects \$3,204,0 Local Road and Street Account Distribution \$3,204,0 Indiana Technology Fund \$3,204,0	\$1,747,760 \$4,839,082
Indiana Technology Fund \$66,4 Total \$66,152,0 21 Fayette \$66,152,0 Excise Tax Reduction \$606,8 Supplemental Tuition Support \$20,6 City and Town Police and Fire Pensions \$220,6 Build Indiana Fund Local Projects \$20,6 Local Road and Street Account Distribution \$9,9 Indiana Technology Fund \$9,9 Total \$837,7 22 Floyd \$22,669,7 Excise Tax Reduction \$2,669,7 Supplemental Tuition Support \$509,5 City and Town Police and Fire Pensions \$509,5 Build Indiana Fund Local Projects \$509,5 Local Road and Street Account Distribution \$24,5 Indiana Technology Fund \$24,5 Total \$3,204,0	\$4,839,082
Total \$6,152,0 21 Fayette \$606,8 Excise Tax Reduction \$606,8 Supplemental Tuition Support \$20,4 City and Town Police and Fire Pensions \$220,4 Build Indiana Fund Local Projects \$20,4 Local Road and Street Account Distribution 1 Indiana Technology Fund \$9,5 Total \$837,2 22 Floyd \$2,669,2 Excise Tax Reduction \$2,669,2 Supplemental Tuition Support \$2,669,2 City and Town Police and Fire Pensions \$509,5 Build Indiana Fund Local Projects \$509,5 Local Road and Street Account Distribution 1 Indiana Technology Fund \$24,5 Total \$3,204,0	
21 Favette \$606,5 Supplemental Tuition Support \$220,4 City and Town Police and Fire Pensions \$220,4 Build Indiana Fund Local Projects \$220,4 Local Road and Street Account Distribution Indiana Technology Fund Indiana Technology Fund \$9,9 Total \$837,5 22 Flovd \$22,669,7 Excise Tax Reduction \$2,669,7 Supplemental Tuition Support \$509,5 Gity and Town Police and Fire Pensions \$509,5 Build Indiana Fund Local Projects \$24,5 Local Road and Street Account Distribution \$24,5 Total \$3,204,6	
Excise Tax Reduction\$606,3Supplemental Tuition SupportCity and Town Police and Fire Pensions\$220,4Build Indiana Fund Local ProjectsLocal Road and Street Account Distribution1Indiana Technology Fund\$9,9\$9,9Total\$837,722 FloydExcise Tax Reduction\$2,669,7Supplemental Tuition Support\$20,69,7City and Town Police and Fire Pensions\$509,5Build Indiana Fund Local Projects\$509,5Local Road and Street Account Distribution\$24,5Total\$3,204,0	φ130,891,083
Supplemental Tuition Support Supplemental Tuition Support City and Town Police and Fire Pensions \$220,4 Build Indiana Fund Local Projects Local Road and Street Account Distribution Indiana Technology Fund \$9,9 Total \$837,2 22 Floyd \$837,2 Excise Tax Reduction \$22,669,2 Supplemental Tuition Support \$22,669,2 City and Town Police and Fire Pensions \$509,5 Build Indiana Fund Local Projects \$509,5 Local Road and Street Account Distribution \$3,204,0	
City and Town Police and Fire Pensions\$220,4Build Indiana Fund Local ProjectsLocal Road and Street Account DistributionIndiana Technology Fund\$9,9Total\$837,322 Flovd\$837,3Excise Tax Reduction\$2,669,3Supplemental Tuition Support\$509,5Build Indiana Fund Local Projects\$509,5Build Indiana Fund Local Projects\$24,5Local Road and Street Account Distribution\$24,5Indiana Technology Fund\$24,5Total\$3,204,6	,884 \$13,315,715
Build Indiana Fund Local Projects Local Road and Street Account Distribution Indiana Technology Fund Total 22 Floyd Excise Tax Reduction Supplemental Tuition Support City and Town Police and Fire Pensions Build Indiana Fund Local Projects Local Road and Street Account Distribution Indiana Technology Fund Supplemental Tuition Support City and Town Police and Fire Pensions Suid Indiana Fund Local Projects Local Road and Street Account Distribution Indiana Technology Fund \$3,204,0	\$1,546,130
Local Road and Street Account DistributionIndiana Technology Fund\$9,9Total\$837,222 Flovd\$837,2Excise Tax Reduction\$2,669,2Supplemental Tuition Support\$2,669,2City and Town Police and Fire Pensions\$509,5Build Indiana Fund Local Projects\$509,5Local Road and Street Account Distribution\$24,5Total\$3,204,0	,427 \$3,926,529
Indiana Technology Fund\$9,5Total\$837,222 FlovdExcise Tax Reduction\$2,669,2Supplemental Tuition Support\$2,669,2City and Town Police and Fire Pensions\$509,5Build Indiana Fund Local Projects\$509,5Local Road and Street Account Distribution\$24,5Indiana Technology Fund\$24,5Total\$3,204,0	\$2,435,628
Total\$837,222 FlovdExcise Tax Reduction\$2,669,2Excise Tax Reduction Support\$2,669,2Supplemental Tuition Support\$509,5City and Town Police and Fire Pensions\$509,5Build Indiana Fund Local ProjectsLocal Road and Street Account DistributionIndiana Technology Fund\$24,5Total\$3,204,0	\$270,661
22 FlovdExcise Tax Reduction\$2,669,2Supplemental Tuition SupportCity and Town Police and Fire Pensions\$509,5Build Indiana Fund Local ProjectsLocal Road and Street Account DistributionIndiana Technology Fund\$24,5Total\$3,204,0	,965 \$668,507
Excise Tax Reduction\$2,669,2Supplemental Tuition Support*City and Town Police and Fire Pensions\$509,5Build Indiana Fund Local Projects*Local Road and Street Account Distribution*Indiana Technology Fund\$24,5Total\$3,204,0	276 \$22,163,170
Supplemental Tuition SupportCity and Town Police and Fire Pensions\$509,9Build Indiana Fund Local ProjectsLocal Road and Street Account DistributionIndiana Technology Fund\$24,9Total\$3,204,0	
City and Town Police and Fire Pensions\$509,5Build Indiana Fund Local ProjectsLocal Road and Street Account DistributionIndiana Technology Fund\$24,5Total\$3,204,0	,208 \$46,339,405
City and Town Police and Fire Pensions\$509,5Build Indiana Fund Local ProjectsLocal Road and Street Account DistributionIndiana Technology Fund\$24,5Total\$3,204,0	\$3,413,799
Build Indiana Fund Local ProjectsLocal Road and Street Account DistributionIndiana Technology FundTotal\$3,204,0	
Indiana Technology Fund\$24,9Total\$3,204,0	\$4,141,661
Total \$3,204,0	\$704,153
	,916 \$1,493,037
23 Fountain	\$64,965,494
23 Fountain	
Excise Tax Reduction \$603,5	\$10,266,345
Supplemental Tuition Support	\$1,035,238
City and Town Police and Fire Pensions \$15,1	,164 \$174,235
Build Indiana Fund Local Projects	\$1,145,353
Local Road and Street Account Distribution	\$174,038
Indiana Technology Fund \$14,4	,442 \$614,019
Total \$633,2	\$13,409,228
24 Franklin	
Excise Tax Reduction \$753,9	,900 \$13,066,520
Supplemental Tuition Support	\$988,045
City and Town Police and Fire Pensions	\$0
Build Indiana Fund Local Projects	\$1,330,000
Local Road and Street Account Distribution	\$205,143
Indiana Technology Fund \$10,0	
Total \$763,5	

County Name	Fiscal Year 2013	Cumulative Total Fiscal Years 1989 - 2013
25 Fulton		
Excise Tax Reduction	\$775,141	\$12,586,299
Supplemental Tuition Support		\$857,778
City and Town Police and Fire Pensions	\$19,488	\$238,279
Build Indiana Fund Local Projects		\$1,377,539
Local Road and Street Account Distribution		\$201,599
Indiana Technology Fund	\$19,999	\$849,835
Total	\$814,627	\$16,111,329
26 Gibson		
Excise Tax Reduction	\$1,390,454	\$21,578,371
Supplemental Tuition Support		\$1,588,280
City and Town Police and Fire Pensions	\$65,034	\$944,344
Build Indiana Fund Local Projects		\$2,437,421
Local Road and Street Account Distribution		\$314,453
Indiana Technology Fund	\$30,452	\$1,205,893
Total	\$1,485,939	\$28,068,762
<u>27 Grant</u>		
Excise Tax Reduction	\$2,025,857	\$39,916,850
Supplemental Tuition Support		\$4,577,783
City and Town Police and Fire Pensions	\$417,528	\$6,236,325
Build Indiana Fund Local Projects		\$6,509,831
Local Road and Street Account Distribution		\$775,967
Indiana Technology Fund	\$27,261	\$2,111,351
Total	\$2,470,646	\$60,128,107
28 Greene		
Excise Tax Reduction	\$1,104,612	\$18,098,468
Supplemental Tuition Support		\$1,961,863
City and Town Police and Fire Pensions	\$24,302	\$540,927
Build Indiana Fund Local Projects		\$1,563,302
Local Road and Street Account Distribution		\$306,033
Indiana Technology Fund	\$23,999	\$1,821,206
Total	\$1,152,913	\$24,291,798
29 Hamilton		
Excise Tax Reduction	\$21,224,354	\$243,842,457
Supplemental Tuition Support		\$6,261,205
City and Town Police and Fire Pensions	\$239,119	\$3,138,026
-		\$2,565,285
Build Indiana Fund Local Projects		
Build Indiana Fund Local Projects Local Road and Street Account Distribution		\$1,625,835
-	\$76,010	\$1,625,835 \$4,418,160

County Name	Fiscal Year 2013	Cumulative Total Fiscal Years 1989 - 2013
<u>30 Hancock</u>		
Excise Tax Reduction	\$3,237,106	\$51,535,432
Supplemental Tuition Support		\$2,809,927
City and Town Police and Fire Pensions	\$46,508	\$662,284
Build Indiana Fund Local Projects		\$2,910,064
Local Road and Street Account Distribution		\$575,438
Indiana Technology Fund	\$15,918	\$1,603,320
Total	\$3,299,532	\$60,096,465
<u>31 Harrison</u>		
Excise Tax Reduction	\$1,281,887	\$22,284,366
Supplemental Tuition Support		\$1,934,236
Build Indiana Fund Local Projects		\$1,381,596
Local Road and Street Account Distribution		\$345,851
Indiana Technology Fund	\$36,006	\$1,523,318
Total	\$1,317,894	\$27,469,367
32 Hendricks		
Excise Tax Reduction	\$7,119,026	\$99,568,523
Supplemental Tuition Support		\$4,619,002
City and Town Police and Fire Pensions	\$81,310	\$897,252
Job Creation and Economic Development		\$3,930,485
Build Indiana Fund Local Projects		\$3,667,655
Local Road and Street Account Distribution		\$952,947
Indiana Technology Fund	\$69,556	\$3,151,157
Total	\$7,269,892	\$116,787,022
33 Henry		
Excise Tax Reduction	\$1,615,361	\$31,593,688
Supplemental Tuition Support		\$2,919,814
City and Town Police and Fire Pensions	\$164,979	\$3,416,725
Build Indiana Fund Local Projects		\$5,336,639
Local Road and Street Account Distribution		\$540,849
Indiana Technology Fund	\$32,131	\$1,735,876
Total	\$1,812,471	\$45,543,591
34 Howard		
Excise Tax Reduction	\$3,426,032	\$66,255,923
Supplemental Tuition Support	. , ,	\$4,270,066
City and Town Police and Fire Pensions	\$792,227	\$14,165,638
Job Creation and Economic Development		\$1,800,000
Build Indiana Fund Local Projects		\$4,338,583
Local Road and Street Account Distribution		\$915,100
Indiana Technology Fund	\$33,930	\$2,236,003
Total	\$4,252,189	\$93,981,314

County Name	Fiscal Year 2013	Cumulative Total Fiscal Years 1989 - 2013
35 Huntington	2013	1707 - 2013
Excise Tax Reduction	\$1,237,888	\$22,125,478
	\$1,237,888	\$2,100,520
Supplemental Tuition Support	¢051.000	
City and Town Police and Fire Pensions	\$251,288	\$3,552,837
Build Indiana Fund Local Projects		\$2,166,236
Local Road and Street Account Distribution	¢17 701	\$373,281
Indiana Technology Fund	\$17,701	\$1,105,706
Total	\$1,506,877	\$31,424,057
36 Jackson		
Excise Tax Reduction	\$1,390,664	\$24,229,935
Supplemental Tuition Support		\$2,021,485
City and Town Police and Fire Pensions	\$117,929	\$1,811,105
Build Indiana Fund Local Projects		\$2,381,097
Local Road and Street Account Distribution		\$397,801
Indiana Technology Fund	\$26,672	\$1,434,082
Total	\$1,535,265	\$32,275,505
37 Jasper		
Excise Tax Reduction	\$1,340,913	\$21,427,918
Supplemental Tuition Support	· · · · · ·	\$1,166,268
City and Town Police and Fire Pensions		\$2,830
Build Indiana Fund Local Projects		\$2,584,771
Local Road and Street Account Distribution		\$287,833
Indiana Technology Fund	\$23,573	\$998,065
Total	\$1,364,486	\$26,467,685
38 Jay		
Excise Tax Reduction	\$568,723	\$10,149,009
Supplemental Tuition Support	\$500,725	\$1,310,482
City and Town Police and Fire Pensions	\$28,529	\$505,796
Build Indiana Fund Local Projects	\$20, <i>327</i>	\$3,337,620
Local Road and Street Account Distribution		\$221,516
Indiana Technology Fund	\$7,634	\$693,259
Total	\$604,887	\$16,217,683
<u>39 Jefferson</u>		
Excise Tax Reduction	\$954,024	\$17,234,306
Supplemental Tuition Support		\$1,548,854
City and Town Police and Fire Pensions	\$60,082	\$776,600
Build Indiana Fund Local Projects		\$1,426,048
Local Road and Street Account Distribution		\$290,948
Indiana Technology Fund	\$13,376	\$958,756
Total	\$1,027,482	\$22,235,511

County Name	Fiscal Year 2013	Cumulative Total Fiscal Years 1989 - 2013
40 Jennings		
Excise Tax Reduction	\$721,052	\$13,238,461
Supplemental Tuition Support		\$1,448,874
City and Town Police and Fire Pensions	\$11,074	\$225,522
Build Indiana Fund Local Projects		\$1,668,570
Local Road and Street Account Distribution		\$237,856
Indiana Technology Fund	\$8,467	\$1,175,326
Total	\$740,593	\$17,994,609
41 Johnson		
Excise Tax Reduction	\$6,090,456	\$94,629,903
Supplemental Tuition Support		\$5,282,940
City and Town Police and Fire Pensions	\$165,451	\$1,993,309
Build Indiana Fund Local Projects		\$5,658,191
Local Road and Street Account Distribution		\$1,075,057
Indiana Technology Fund	\$77,995	\$3,377,305
Total	\$6,333,902	\$112,016,705
42 Knox		
Excise Tax Reduction	\$1,408,823	\$21,931,416
Supplemental Tuition Support		\$2,024,017
City and Town Police and Fire Pensions	\$114,464	\$2,062,728
Build Indiana Fund Local Projects		\$2,018,755
Local Road and Street Account Distribution		\$371,615
Indiana Technology Fund	\$27,526	\$1,374,776
Wabash River Heritage		\$322,917
Total	\$1,550,812	\$30,106,224
43 Kosciusko		
Excise Tax Reduction	\$2,661,873	\$45,692,032
Supplemental Tuition Support		\$3,491,066
City and Town Police and Fire Pensions	\$79,284	\$1,162,529
Build Indiana Fund Local Projects		\$9,791,504
Local Road and Street Account Distribution		\$742,974
Indiana Technology Fund	\$25,726	\$2,455,316
Total	\$2,766,883	\$63,335,421
44 LaGrange		
Excise Tax Reduction	\$754,659	\$14,475,260
Supplemental Tuition Support	¢.e.,007	\$1,256,041
City and Town Police and Fire Pensions		\$1,136,250
Build Indiana Fund Local Projects		\$7,352,372
Local Road and Street Account Distribution		\$240,204
Indiana Technology Fund	\$18,698	\$882,422
Total	\$773,356	\$25,342,549
A V 1114	φ <i>ττ</i> 5,550	Ψ23,372,37

45 Lake Excise Tax Reduction \$17,858,544 \$290,083 Supplemental Tuition Support \$17,858,544 \$290,083 City and Town Police and Fire Pensions \$4,346,320 \$72,393 Build Indiana Final Local Projects \$36,655 \$4,699 Indiana Technology Fund \$100,218 \$16,418 Total \$22,305,082 \$449,922 46 LaPorte \$22,305,082 \$449,922 47 Total \$22,305,082 \$449,922 46 LaPorte \$3,878,766 \$69,383 Supplemental Tuition Support \$3,878,766 \$69,383 City and Town Police and Fire Pensions \$813,577 \$11,66 Indiana Technology Fund \$41,623 \$2,444 Total \$11,66 \$11,66 1 Supplemental Tuition Support \$11,66 1 Supplemental Tuition Support \$1,464,954 \$27,317 Supplemental Tuition Support \$1,453,719 \$102,16 \$12 12 Lawrence \$1,454,954 \$27,317 Supplemental Tuition Support \$1,458,460 \$37,822	County Name	Fiscal Year 2013	Cumulative Total Fiscal Years 1989 - 2013
Excise Tax Reduction \$17,858,544 \$290,08 City and Town Police and Fire Pensions \$4,346,320 \$72,39 Build Indiana Town Police and Fire Pensions \$4,346,320 \$36,651 Local Road and Street Account Distribution \$4,694 \$4,694 Indiana Technology Fund \$100,218 \$16,411 Total \$22,305,082 \$449,922 46 LaPorte \$53,573 Excise Tax Reduction \$3,878,766 \$69,383 Supplemental Tuition Support \$53,373 \$94,355 Build Indiana Fund Local Projects \$11,357 Local Road and Street Account Distribution \$11,613 Indiana Technology Fund \$14,623 \$22,434 \$24,435,719 \$102,167 7 Lawrence \$17,819 \$34,445,3719 \$102,167 \$11,464,954 \$27,317 Supplemental Tuition Support \$1,464,954 \$27,337 \$19,992 \$102,167 7 Lawrence \$11,658,460 \$37,827 \$11,983,448 \$11,819 \$34,848 Build Indiana Fund Local Projects \$11,518,580 \$83,992 \$31,8580 \$31,8580 Supplemental Tuition Support \$1,53,877			
Supplemental Tuition Support\$29,08City and Town Police and Fire Pensions\$4,346,320\$72,39Build Indiana Fund Local Projects\$4,640\$36,653Local Road and Street Account Distribution\$4,69\$4,649Indiana Technology Fund\$100,218\$16,411Total\$22,305,062\$449,922(6 LaPorteExcise Tax Reduction\$3,878,766\$60,383Supplemental Tuition Support\$53,878,766\$60,383Supplemental Tuition Support\$623,330\$9,454Local Road and Street Account Distribution\$1,165\$1,464Indiana Technology Fund\$44,623\$2,244Total\$41,623\$2,244City and Town Police and Fire Pensions\$1,464,954\$27,317Supplemental Tuition Support\$1,464,954\$27,317Supplemental Tuition Support\$1,464,954\$27,317Supplemental Tuition Support\$1,464,954\$27,317Supplemental Tuition Support\$1,537\$1,99Total\$1,5387\$1,99Total\$1,5387\$1,99Total\$1,5387\$1,99Total\$1,658,460\$37,827 49 Matison \$4,318,580\$85,589Supplemental Tuition Support\$4,318,580\$85,589Supplemental Tuition Support\$1,404\$15,387City and Town Police and Fire Pensions\$2929,646\$15,641Build Indiana Fund Local Projects\$6,957\$1,404Indiana Technology Fund\$57,530\$3,382		\$17,858,544	\$290,685,109
City and Town Police and Fire Pensions\$4,346,320\$72,39Build Indiana Pund Local Projects\$3,665Local Road and Street Account Distribution\$4,699Indiana Technology Fund\$100,218Total\$22,305,08246 LaPortc\$3,878,766Excise Tax Reduction\$3,878,766Supplemental Tuition Support\$3,878,766City and Town Police and Fire Pensions\$623,330Build Indiana Technology Fund\$1,165Indiana Technology Fund\$1,162Total\$41,62347 Lawrence\$1,464,954Excise Tax Reduction\$1,464,954Supplemental Tuition Support\$1,464,954Supplemental Tuition Support\$1,464,954Supplemental Tuition Support\$1,464,954Supplemental Tuition Support\$1,8,479Supplemental Tuition Support\$1,8,479Supplemental Tuition Support\$1,8,479Supplemental Tuition Support\$1,8,479Supplemental Tuition Support\$1,8,480Supplemental Tuition Support\$1,8,480Supplemental Tuition Support\$1,5,387Supplemental Tuition Support\$1,658,460Supplemental Tuition Support\$1,658,460Supplemental Tuition Support\$1,658,460Supplemental Tuition Support\$1,658,460Supplemental Tuition Support\$1,658,460Supplemental Tuition Support\$1,23,44City and Town Police and Fire Pensions\$2,92,646Supplemental Tuition Support\$1,028,393Supplemental Tuition Support <td></td> <td><i>+ - · , , · ·</i></td> <td>\$29,080,529</td>		<i>+ - · , , · ·</i>	\$29,080,529
Build Indiana Fund Local Projects \$36,655 Local Road and Street Account Distribution \$34,695 Indiana Technology Fund \$100,218 Total \$22,305,082 Supplemental Tuition Support \$3,878,766 Excise Tax Reduction \$3,878,766 Supplemental Tuition Support \$5,373 City and Town Police and Fire Pensions \$623,330 Build Indiana Fund Local Projects \$1,1623 Local Road and Street Account Distribution \$1,1623 Indiana Technology Fund \$1,464,954 Stapplemental Tuition Support \$1,464,954 City and Town Police and Fire Pensions \$1,8171 Supplemental Tuition Support \$1,464,954 City and Town Police and Fire Pensions \$1,8171 Build Indiana Technology Fund \$1,387 Total \$15,387 Supplemental Tuition Support \$1,454,954 City and Town Police and Fire Pensions \$178,119 Supplemental Tuition Support \$1,458,450 City and Town Police and Fire Pensions \$17,185 Supplemental Tuition Support \$1,658,460 Sustistic Tax Reduction \$1,537 <tr< td=""><td></td><td>\$4,346,320</td><td>\$72,394,659</td></tr<>		\$4,346,320	\$72,394,659
Local Road and Street Account Distribution \$4,694 Indiana Technology Fund \$100,218 \$16,419 Total \$22,305,082 \$44,992 46 LaPorte \$3,878,766 \$69,387 Supplemental Tuition Support \$5,373 \$57,570 \$59,330 Supplemental Tuition Support \$51,623 \$51,357 Local Road and Street Account Distribution \$11,66 \$11,66 Indiana Technology Fund \$41,623 \$2,2,443 Total \$11,66 \$11,66 10 \$11,66 \$11,66 11 \$41,623 \$2,443 City and Town Police and Fire Pensions \$11,66 11 \$11,66 \$11,66 12 Lawrence \$12,444 City and Town Police and Fire Pensions \$13,878 Build Indiana Fund Local Projects \$12,444 City and Town Police and Fire Pensions \$13,878 11 \$15,387 \$1,99 12 Local Road and Street Account Distribution \$43,18,580 \$85,891 13 Ratison \$15,387 \$1,99 14 Matison </td <td>-</td> <td></td> <td>\$36,653,316</td>	-		\$36,653,316
Indiana Technology Fund $\$100,218$ $\$16,413$ Total $\$22,305,082$ $\$449,924$ 46LaPorte $\$23,305,082$ $\$449,924$ 47Laporte $\$3,878,766$ $\$69,385$ Supplemental Tuition Support $\$3,878,766$ $\$69,385$ Suidi Indiana Fund Local Projects $\$162,330$ $\$9,450$ 101Lacal Road and Street Account Distribution $\$1,165$ 102Indiana Technology Fund $\$1,464,954$ $\$27,317$ 102Lavisre Tax Reduction $\$1,464,954$ $\$27,317$ 103Supplemental Tuition Support $\$1,464,954$ $\$27,317$ 104Supplemental Tuition Support $\$2,444$ City and Town Police and Fire Pensions $\$178,119$ $\$3,483$ Build Indiana Fund Local Projects $\$2,141$ $$162,169$ 105Indiana Technology Fund $\$4,318,580$ $\$85,891$ 105Supplemental Tuition Support $\$4,318,580$ $\$85,891$ 106Supplemental Tuition Support $\$31,658,460$ $\$337,821$ 106Madison $\$22,300$ $\$32,3060,041$ $\$54,330,821$ 107Supplemental Tuition Support $\$31,400$ $\$57,530$ $\$3,821$ 108Madison $\$53,305,756$ $\$120,881$ 109Supplemental Tuition Support $\$33,821$ $\$53,305,756$ $\$120,881$ 108Madison $\$53,305,756$ $\$120,881$ $\$53,305,756$ $\$120,881$ 109Supplemental Tuition Support $\$33,921$ $\$33,921$ $\$33,921$ 1018Sup	-		\$4,694,735
Total $$22,305,082$ $$$449,92t$ 46LaPorteExcise Tax Reduction\$3,878,766\$69,387Supplemental Tuition Support\$3,878,766\$69,387City and Town Police and Fire Pensions\$623,330\$9,450Build Indiana Fund Local Projects\$13,570\$11,570Local Road and Street Account Distribution\$11,610\$11,610Indiana Technology Fund\$14,64,954\$27,317Supplemental Tuition Support\$1,464,954\$27,317Supplemental Tuition Support\$1,464,954\$27,317Supplemental Tuition Support\$1,464,954\$27,317Supplemental Tuition Support\$1,464,954\$27,317Supplemental Tuition Support\$1,464,954\$27,317Supplemental Tuition Support\$1,464,954\$27,317Supplemental Tuition Support\$1,5387\$1,994Total\$15,387\$1,994Total\$15,387\$1,994Supplemental Tuition Support\$1,5386\$37,82248Madison\$4,318,580\$85,891Excise Tax Reduction\$4,318,580\$85,891Supplemental Tuition Support\$1,638,460\$37,822City and Town Police and Fire Pensions\$929,646\$15,645Build Indiana Fund Local Projects\$6,950\$6,950Local Road and Street Account Distribution\$5,305,756\$120,884MatianExcise Tax Reduction\$33,060,041\$549,391Supplemental Tuition Support\$33,060,041\$549,391Supplemental Tuition Support <td></td> <td>\$100.218</td> <td>\$16,418,469</td>		\$100.218	\$16,418,469
Excise Tax Reduction\$3,878,766\$69,38Supplemental Tuition Support\$5,733City and Town Police and Fire Pensions\$623,330Build Indiana Fund Local Projects\$11,577Local Road and Street Account Distribution\$11,653Indiana Technology Fund\$41,623Total\$41,62321LawrenceExcise Tax Reduction\$178,119Supplemental Tuition Support\$1,464,954City and Town Police and Fire PensionsBuild Indiana Fund Local ProjectsLocal Road and Street Account DistributionSupplemental Tuition SupportSupplemental Tuitio			\$449,926,817
Excise Tax Reduction\$3,878,766\$69,383Supplemental Tuition Support\$5,733City and Town Police and Fire Pensions\$623,330Build Indiana Fund Local Projects\$13,577Local Road and Street Account Distribution\$11,623Indiana Technology Fund\$41,623Total\$41,62321LawrenceExcise Tax Reduction\$17,8119Supplemental Tuition Support\$1,464,954City and Town Police and Fire PensionsBuild Indiana Fund Local ProjectsLocal Road and Street Account Distributionfndiana Technology FundTaken Total2124LawrenceExcise Tax ReductionSupplemental Tuition SupportSupplemental Tuition Support	46 LaPorte		
Supplemental Tuition Support \$5,73 City and Town Police and Fire Pensions \$623,330 \$9,450 Build Indiana Fund Local Arcount Distribution \$11,65 \$11,65 Indiana Technology Fund \$41,623 \$2,849 Total \$41,623 \$2,849 City and Town Police and Fire Pensions \$1,464,954 \$27,317 Supplemental Tuition Support \$1,464,954 \$27,317 Supplemental Tuition Support \$1,464 \$2,448 City and Town Police and Fire Pensions \$178,119 \$3,488 Build Indiana Fund Local Projects \$1,5387 \$1,999 Total \$1,5387 \$1,999 Total \$1,5387 \$1,999 Total \$1,658,460 \$37,820 48 Madison \$4,318,580 \$88,589 Supplemental Tuition Support \$1,464 \$4,318,580 \$88,591		\$3,878,766	\$69,387,184
City and Town Police and Fire Pensions\$623,330\$9,450Build Indiana Fund Local Projects\$13,577Local Road and Street Account Distribution\$11,62Indiana Technology Fund\$41,623Total\$1,464,95427LawrenceExcise Tax Reduction\$1,464,954City and Town Police and Fire Pensions\$178,119Build Indiana Fund Local Projects\$2,444City and Town Police and Fire Pensions\$178,119Build Indiana Fund Local Projects\$2,141Local Road and Street Account Distribution\$433Indiana Technology Fund\$15,387Total\$1,658,46028\$29,646\$1,658,460\$37,82129MationSupplemental Tuition Support\$1,464,954City and Town Police and Fire Pensions\$929,646\$1,5,387\$1,999Total\$15,38729Stoal ProjectsLocal Road and Street Account Distribution\$1,400Indiana Technology Fund\$1,400Stoal Cocal Road and Street Account Distribution\$1,400Indiana Technology Fund\$1,200Stoal Cocal Road and Street Account Distribution\$1,400Indiana Technology Fund\$33,821Total\$30,060,041Stoal Cocal Road and Street Account Distribution\$30,060,041Stoal Cocal Road and Street Account Distribution\$30,060,041Stoal Cocal Road and Street Account Distribution\$30,060,041Stoal City and Town Police and Fire Pensions\$30,060,041		\$2,070,700	\$5,737,825
Build Indiana Fund Local Projects \$13,570 Local Road and Street Account Distribution \$1,160 Indiana Technology Fund \$41,623 \$22,849 Total \$41,623 \$22,849 Image: Statistic Control Street Account Distribution \$10,216 \$10,216 Image: Statistic Control Street Account Distribution \$1,464,954 \$27,317 Supplemental Tuition Support \$2,144 \$2,444 City and Town Police and Fire Pensions \$1,5387 \$1,999 Total \$1,658,460 \$37,820 Image: Supplemental Tuition Support \$4,318,580 \$85,891 Supplemental Tuition Support \$1,82 \$1,82 City and Town Police and Fire Pensions \$929,646 \$15,641 Build Indiana Fund Local Projects \$6,955 \$10,884 Local Road and Street Account Distribution \$1,400 \$1,400 Indiana Technology Fund <td></td> <td>\$623 330</td> <td>\$9,450,458</td>		\$623 330	\$9,450,458
Local Road and Street Account Distribution\$1,163Indiana Technology Fund\$41,623\$2,844Total\$102,16347 Lawrence\$1,464,954\$27,313Excise Tax Reduction\$1,464,954\$27,313Supplemental Tuition Support\$1,464,954\$27,313City and Town Police and Fire Pensions\$178,119\$3,485Build Indiana Fund Local Projects\$2,444Local Road and Street Account Distribution\$4,318,580Indiana Technology Fund\$15,387\$1,994Total\$15,387\$1,994Supplemental Tuition Support\$4,318,580\$85,891Supplemental Tuition Support\$4,318,580\$85,891City and Town Police and Fire Pensions\$929,646\$15,644Build Indiana Fund Local Projects\$6,950\$6,950Local Road and Street Account Distribution\$1,400Indiana Technology Fund\$1,400Indiana Technology Fund\$57,530Total\$53,05,756929,646\$120,88249MarionExcise Tax Reduction\$30,060,041Stypplemental Tuition Support\$30,060,041Stypplemental Tuition Support\$33,047,45Stypplemental Tuition Support	-	¢0 2 3,330	\$13,576,449
Indiana Technology Fund\$41,623\$2,849Total\$4,543,719\$102,163 47 LawrenceExcise Tax Reduction\$1,464,954\$27,317Excise Tax Reduction\$1,464,954\$27,317Supplemental Tuition Support\$2,444City and Town Police and Fire Pensions\$178,119\$3,488Build Indiana Fund Local Projects\$2,141Local Road and Street Account Distribution\$433Indiana Technology Fund\$15,387\$1,994Total\$1,658,460\$37,826 48 Madison\$4,318,580\$85,891Supplemental Tuition Support\$4,318,580\$85,895City and Town Police and Fire Pensions\$929,646\$15,641Build Indiana Fund Local Projects\$57,530\$3,821Local Road and Street Account Distribution\$14,00\$11,400Indiana Technology Fund\$57,530\$3,821Total\$53,05,756\$120,881 49 Marion\$30,060,041\$549,391Excise Tax Reduction\$30,060,041\$549,391Supplemental Tuition Support\$33,004,145\$123,884 49 Marion\$30,060,041\$549,391Supplemental Tuition Support\$33,04,745\$123,884 49 Marion\$30,060,041\$549,391Supplemental Tuition Support\$34,007\$36,077City and Town Police and Fire Pensions\$43,302,300Supplemental Tuition Support\$33,004,745\$123,844Local Road and Street Account Distribution\$30,060,041\$549,391Su	-		\$1,165,245
Total\$4,543,719\$102,16347Lawrence\$1,464,954\$27,317Supplemental Tuition Support\$2,444\$27,317City and Town Police and Fire Pensions\$178,119\$3,483Build Indiana Fund Local Projects\$2,144Local Road and Street Account Distribution\$4315,387\$1,994Total\$15,387\$1,994Total\$1,658,460\$37,82648Madison\$4,318,580\$85,891Supplemental Tuition Support\$4,318,580\$85,891City and Town Police and Fire Pensions\$929,646\$15,641Build Indiana Fund Local Projects\$57,530\$3,821Local Road and Street Account Distribution\$11,400\$11,400Indiana Technology Fund\$57,530\$3,821Total\$57,530\$3,821Total\$57,530\$3,821Total\$57,530\$3,821Total\$53,0060,041\$549,391Supplemental Tuition Support\$36,075Local Road and Street Account Distribution\$31,400Indiana Technology Fund\$32,0060,041Stage Tax Reduction\$33,0060,041Supplemental Tuition Support\$36,075City and Town Police and Fire Pensions\$8,304,745Supplemental Tuition Support\$36,075City and Town Police and Fire Pensions\$8,304,745Supplemental Tuition Support\$36,075City and Town Police and Fire Pensions\$8,304,745Job Creation and Economic Development\$20,200Build Indiana		\$41.623	\$2,849,848
Excise Tax Reduction\$1,464,954\$27,317Supplemental Tuition Support\$2,444City and Town Police and Fire Pensions\$178,119Build Indiana Fund Local Projects\$2,141Local Road and Street Account Distribution\$437Indiana Technology Fund\$15,387Total\$15,3878\$1,658,460\$37,82048MadisonExcise Tax Reduction\$4,318,580Supplemental Tuition Support\$4,318,580City and Town Police and Fire Pensions\$929,646Build Indiana Fund Local Projects\$6,950Local Road and Street Account Distribution\$1,400Indiana Technology Fund\$57,530Supplemental Tuition Support\$14,000Indiana Technology Fund\$57,530Supplemental Tuition Support\$11,400Indiana Technology Fund\$53,005,756Supplemental Tuition Support\$30,060,041State Tax Reduction\$30,060,041Supplemental Tuition Support\$30,060,041City and Town Police and Fire Pensions\$30,060,041Supplemental Tuition Support\$30,060,041City and Town Police and Fire Pensions\$30,060,041Supplemental Tuition Support\$30,060,041Supplemental Tuition Support\$30,020,001Supplemental Tuition Support\$30,020,041Supplemental Tuition Support\$30,020,041Supplemental Tuition Support\$30,020,041Supplemental Tuition Support\$30,020,041Supplemental Tuition Support\$32,344 </td <td></td> <td></td> <td>\$102,167,008</td>			\$102,167,008
Excise Tax Reduction\$1,464,954\$27,317Supplemental Tuition Support\$2,444City and Town Police and Fire Pensions\$178,119\$3,485Build Indiana Fund Local Projects\$2,141Local Road and Street Account Distribution\$437Indiana Technology Fund\$15,387\$1,994Total\$15,387\$1,994Ide Madison\$4,318,580\$85,891Excise Tax Reduction\$4,318,580\$85,891Supplemental Tuition Support\$1,658,460\$37,822City and Town Police and Fire Pensions\$929,646\$15,641Build Indiana Fund Local Projects\$6,950\$6,950Local Road and Street Account Distribution\$1,400\$14,400Indiana Technology Fund\$57,530\$33,821Total\$57,530\$33,82149Marion\$30,060,041\$549,391Supplemental Tuition Support\$30,060,041\$549,391Supplemental Tuition Support\$30,060,041\$549,391Juplemental Tuition Support\$30,060,041\$549,391Supplemental Tuition Support <t< td=""><td>47 Lawrence</td><td></td><td></td></t<>	47 Lawrence		
Supplemental Tuition Support \$2,443 City and Town Police and Fire Pensions \$178,119 \$3,485 Build Indiana Fund Local Projects \$2,141 Local Road and Street Account Distribution \$437 Indiana Technology Fund \$15,387 \$1,994 Total \$1,658,460 \$37,826 48 Madison \$4,318,580 \$85,891 Excise Tax Reduction \$4,318,580 \$85,891 Supplemental Tuition Support \$7,182 City and Town Police and Fire Pensions \$929,646 \$15,641 Build Indiana Fund Local Projects \$6,950 Local Road and Street Account Distribution \$1,400 Indiana Technology Fund \$57,530 \$33,821 Total \$57,530 \$3,821 Total \$53,05,756 \$120,888 49 Marion \$30,060,041 \$549,391 Supplemental Tuition Support \$30,060,041 \$549,391		\$1 464 954	\$27,317,858
City and Town Police and Fire Pensions\$178,119\$3,485Build Indiana Fund Local Projects\$2,141Local Road and Street Account Distribution\$433Indiana Technology Fund\$15,387\$1,994Total\$16,58460\$37,82648 Madison\$4,318,580\$85,891Supplemental Tuition Support\$4,318,580\$85,891City and Town Police and Fire Pensions\$929,646\$15,641Build Indiana Fund Local Projects\$6,950\$6,950Local Road and Street Account Distribution\$11,400\$11,400Indiana Technology Fund\$57,530\$3,821Total\$57,530\$3,821Supplemental Tuition Support\$57,530\$3,821Local Road and Street Account Distribution\$11,400Indiana Technology Fund\$57,530\$3,821Total\$57,530\$3,82149 Marion\$30,060,041\$549,391Excise Tax Reduction\$30,060,041\$549,391Supplemental Tuition Support\$30,060,041\$549,392City and Town Police and Fire Pensions\$8,304,745\$123,844Job Creation and Economic Development\$20,200\$43,925Build Indiana Fund Local Projects\$43,925\$43,925Local Road and Street Account Distribution\$9,015		φ1,101,251	\$2,448,566
Build Indiana Fund Local Projects \$2,141 Local Road and Street Account Distribution \$433 Indiana Technology Fund \$15,387 \$1,994 Total \$1,658,460 \$37,826 48 Madison \$1,658,460 \$37,826 Excise Tax Reduction \$4,318,580 \$85,891 Supplemental Tuition Support \$1,658 \$7,182 City and Town Police and Fire Pensions \$929,646 \$15,641 Build Indiana Fund Local Projects \$6,950 \$6,950 Local Road and Street Account Distribution \$11,400 \$14,400 Indiana Technology Fund \$57,530 \$3,821 Total \$57,530 \$3,821 Yotal \$57,530 \$3,821 Yotal \$5,305,756 \$120,888 49 Marion \$30,060,041 \$549,391 Supplemental Tuition Support \$30,060,041 \$549,391 Supplemental Tuition Support \$36,075 \$123,849 Job Creation and Economic Development \$20,200 \$36,075 Build Indiana Fund Local Projects \$43,925 \$20,200 Build Indiana Fund Local Project		\$178 119	\$3,485,942
Local Road and Street Account Distribution\$433Indiana Technology Fund\$15,387\$1,994Total\$1,658,460\$37,82648Madison\$4,318,580\$85,891Excise Tax Reduction\$4,318,580\$85,891Supplemental Tuition Support\$7,182City and Town Police and Fire Pensions\$929,646\$15,641Build Indiana Fund Local Projects\$6,950Local Road and Street Account Distribution\$1,400Indiana Technology Fund\$57,530\$3,821Total\$57,530\$3,82149Marion\$30,060,041\$549,391Supplemental Tuition Support\$30,060,041\$549,391City and Town Police and Fire Pensions\$330,060,041\$549,391Job Creation and Economic Development\$20,200Build Indiana Fund Local Projects\$43,925Local Road and Street Account Distribution\$43,925Local Road and Street Account Distribution\$9,015	-	\$170,117	\$2,141,709
Indiana Technology Fund\$15,387\$1,994Total\$1,658,460\$37,82048Madison\$4,318,580\$85,891Supplemental Tuition Support\$4,318,580\$85,891City and Town Police and Fire Pensions\$929,646\$15,641Build Indiana Fund Local Projects\$6,950Local Road and Street Account Distribution\$1,400Indiana Technology Fund\$57,530\$3,821Total\$55,305,756\$120,88849Marion\$30,060,041\$549,391Supplemental Tuition Support\$330,060,041\$549,391City and Town Police and Fire Pensions\$8,304,745\$123,849Job Creation and Economic Development\$20,200Build Indiana Fund Local Projects\$43,925Local Road and Street Account Distribution\$90,015	-		\$437,640
Total\$1,658,460\$37,82048Madison\$4,318,580\$85,891Supplemental Tuition Support\$4,318,580\$85,891City and Town Police and Fire Pensions\$929,646\$15,641Build Indiana Fund Local Projects\$929,646\$15,641Local Road and Street Account Distribution\$1,400Indiana Technology Fund\$57,530\$3,821Total\$57,530\$3,82149Marion\$30,060,041\$549,391Excise Tax Reduction\$30,060,041\$549,391Supplemental Tuition Support\$30,060,041\$549,391City and Town Police and Fire Pensions\$8,304,745\$123,849Job Creation and Economic Development\$20,200Build Indiana Fund Local Projects\$43,925Local Road and Street Account Distribution\$90,015		\$15 387	\$1,994,312
Excise Tax Reduction\$4,318,580\$85,891Supplemental Tuition Support\$7,182City and Town Police and Fire Pensions\$929,646\$15,641Build Indiana Fund Local Projects\$6,950Local Road and Street Account Distribution\$1,400Indiana Technology Fund\$57,530\$3,821Total\$5,305,756\$120,88849 MarionExcise Tax Reduction\$30,060,041\$549,391Supplemental Tuition Support\$30,060,041\$549,391City and Town Police and Fire Pensions\$8,304,745\$123,849Job Creation and Economic Development\$20,200\$43,925Build Indiana Fund Local Projects\$43,925\$43,925Local Road and Street Account Distribution\$90,015			\$37,826,027
Excise Tax Reduction\$4,318,580\$85,891Supplemental Tuition Support\$7,182City and Town Police and Fire Pensions\$929,646\$15,641Build Indiana Fund Local Projects\$6,950Local Road and Street Account Distribution\$1,400Indiana Technology Fund\$57,530\$3,821Total\$5,305,756\$120,88849 MarionExcise Tax Reduction\$30,060,041\$549,391Supplemental Tuition Support\$30,060,041\$549,391City and Town Police and Fire Pensions\$8,304,745\$123,849Job Creation and Economic Development\$20,200\$43,925Build Indiana Fund Local Projects\$43,925\$43,925Local Road and Street Account Distribution\$9,015	48 Madison		
Supplemental Tuition Support\$7,182City and Town Police and Fire Pensions\$929,646Build Indiana Fund Local Projects\$6,950Local Road and Street Account Distribution\$1,400Indiana Technology Fund\$57,530Total\$5,305,756 49 Marion\$30,060,041Excise Tax Reduction\$30,060,041Supplemental Tuition Support\$36,075City and Town Police and Fire Pensions\$8,304,745Job Creation and Economic Development\$20,200Build Indiana Fund Local Projects\$43,925Local Road and Street Account Distribution\$9,015		\$4 318 580	\$85,891,660
City and Town Police and Fire Pensions\$929,646\$15,641Build Indiana Fund Local Projects\$6,950Local Road and Street Account Distribution\$1,400Indiana Technology Fund\$57,530\$3,821Total\$57,530\$3,821 49 Marion\$30,060,041\$549,391Supplemental Tuition Support\$36,075City and Town Police and Fire Pensions\$8,304,745\$123,845Job Creation and Economic Development\$20,200Build Indiana Fund Local Projects\$43,925Local Road and Street Account Distribution\$9,015		φ+,510,500	\$7,182,410
Build Indiana Fund Local Projects\$6,950Local Road and Street Account Distribution\$1,400Indiana Technology Fund\$57,530Total\$57,530\$5,305,756\$120,88849MarionExcise Tax Reduction\$30,060,041Supplemental Tuition Support\$36,075City and Town Police and Fire Pensions\$8,304,745Job Creation and Economic Development\$20,200Build Indiana Fund Local Projects\$43,925Local Road and Street Account Distribution\$9,015	•• ••	\$929.646	\$15,641,786
Local Road and Street Account Distribution\$1,400Indiana Technology Fund\$57,530\$3,821Total\$5,305,756\$120,888 49 Marion\$30,060,041\$549,391Excise Tax Reduction\$30,060,041\$549,391Supplemental Tuition Support\$36,075City and Town Police and Fire Pensions\$8,304,745\$123,849Job Creation and Economic Development\$20,200Build Indiana Fund Local Projects\$43,925Local Road and Street Account Distribution\$9,015	-	¢ <i>727</i> ,010	\$6,950,539
Indiana Technology Fund\$57,530\$3,821Total\$5,305,756\$120,88849Marion\$30,060,041\$549,391Excise Tax Reduction\$30,060,041\$549,391Supplemental Tuition Support\$36,075City and Town Police and Fire Pensions\$8,304,745\$123,849Job Creation and Economic Development\$20,200Build Indiana Fund Local Projects\$43,925Local Road and Street Account Distribution\$9,015	-		\$1,400,432
Total\$5,305,756\$120,88849Marion\$30,060,041\$549,391Excise Tax Reduction\$30,060,041\$549,391Supplemental Tuition Support\$36,075City and Town Police and Fire Pensions\$8,304,745Job Creation and Economic Development\$20,200Build Indiana Fund Local Projects\$43,925Local Road and Street Account Distribution\$9,015		\$57 530	\$3,821,613
Excise Tax Reduction\$30,060,041\$549,391Supplemental Tuition Support\$36,075City and Town Police and Fire Pensions\$8,304,745Job Creation and Economic Development\$20,200Build Indiana Fund Local Projects\$43,925Local Road and Street Account Distribution\$9,015			\$120,888,440
Excise Tax Reduction\$30,060,041\$549,391Supplemental Tuition Support\$36,075City and Town Police and Fire Pensions\$8,304,745\$123,849Job Creation and Economic Development\$20,200Build Indiana Fund Local Projects\$43,925Local Road and Street Account Distribution\$9,015	49 Marion		
Supplemental Tuition Support\$36,075City and Town Police and Fire Pensions\$8,304,745Job Creation and Economic Development\$20,200Build Indiana Fund Local Projects\$43,925Local Road and Street Account Distribution\$9,015		\$30.060.041	\$549,391,494
City and Town Police and Fire Pensions\$8,304,745\$123,849Job Creation and Economic Development\$20,200Build Indiana Fund Local Projects\$43,929Local Road and Street Account Distribution\$9,015		<i>400,000,011</i>	\$36,075,483
Job Creation and Economic Development\$20,200Build Indiana Fund Local Projects\$43,925Local Road and Street Account Distribution\$9,015		\$8.304.745	\$123,849,898
Build Indiana Fund Local Projects\$43,929Local Road and Street Account Distribution\$9,015	-	\$0,001,710	\$20,200,000
Local Road and Street Account Distribution \$9,015	-		\$43,929,486
	-		\$9,015,621
Indiana Technology Fund \$74.737 \$16.242	Indiana Technology Fund	\$74,737	\$16,242,994
			\$798,704,976

County Name	Fiscal Year 2013	Cumulative Total Fiscal Years 1989 - 2013
	2013	1989 - 2015
50 Marshall	¢1 504 924	\$26 700 590
Excise Tax Reduction	\$1,504,834	\$26,799,589
Supplemental Tuition Support	\$42,068	\$2,728,044 \$673,980
City and Town Police and Fire Pensions	\$42,008	\$3,605,357
Build Indiana Fund Local Projects Local Road and Street Account Distribution		\$437,700
	¢20 505	
Indiana Technology Fund Total	\$28,585	\$1,497,097
10(4)	\$1,575,487	\$35,741,767
51 Martin		
Excise Tax Reduction	\$330,089	\$5,576,551
Supplemental Tuition Support		\$667,838
City and Town Police and Fire Pensions	\$3,479	\$99,715
Build Indiana Fund Local Projects		\$1,457,910
Local Road and Street Account Distribution		\$99,810
Indiana Technology Fund	\$12,654	\$678,915
Total	\$346,222	\$8,580,738
<u>52 Miami</u>		
Excise Tax Reduction	\$1,108,517	\$20,849,018
Supplemental Tuition Support	\$1,100,517	\$2,341,833
City and Town Police and Fire Pensions	\$135,786	\$2,627,003
Build Indiana Fund Local Projects	\$155,780	\$1,171,780
Local Road and Street Account Distribution		\$352,708
Indiana Technology Fund	\$20,521	\$1,681,487
Total	\$1,264,823	\$1,081,487
53 Monroe		
Excise Tax Reduction	\$3,997,296	\$62,805,663
Supplemental Tuition Support	* • • * • • • •	\$3,711,526
City and Town Police and Fire Pensions	\$417,081	\$6,416,979
Build Indiana Fund Local Projects		\$5,421,195
Local Road and Street Account Distribution		\$1,006,252
Indiana Technology Fund	\$16,748	\$1,638,288
Total	\$4,431,124	\$80,999,902
54 Montgomery		
Excise Tax Reduction	\$1,252,368	\$21,740,845
Supplemental Tuition Support		\$1,765,798
City and Town Police and Fire Pensions	\$121,218	\$2,012,968
Build Indiana Fund Local Projects		\$2,499,023
Local Road and Street Account Distribution		\$359,012
Indiana Technology Fund	\$25,466	\$1,180,603
Total	\$1,399,053	\$29,558,249

County Name	Fiscal Year 2013	Cumulative Total Fiscal Years 1989 - 2013
55 Morgan		
Excise Tax Reduction	\$2,623,942	\$45,967,934
Supplemental Tuition Support		\$3,493,479
City and Town Police and Fire Pensions	\$61,090	\$876,920
Build Indiana Fund Local Projects		\$2,618,383
Local Road and Street Account Distribution		\$630,692
Indiana Technology Fund	\$37,531	\$1,878,539
Total	\$2,722,564	\$55,465,947
<u>6 Newton</u>		
Excise Tax Reduction	\$586,589	\$9,604,761
Supplemental Tuition Support		\$878,432
City and Town Police and Fire Pensions		\$0
Build Indiana Fund Local Projects		\$2,492,988
Local Road and Street Account Distribution		\$150,822
Indiana Technology Fund	\$13,298	\$735,204
Total	\$599,886	\$13,862,207
37 <u>Noble</u>		
Excise Tax Reduction	\$1,302,894	\$24,342,156
Supplemental Tuition Support		\$2,324,521
City and Town Police and Fire Pensions	\$23,147	\$382,192
Build Indiana Fund Local Projects		\$3,366,326
Local Road and Street Account Distribution		\$410,072
Indiana Technology Fund	\$35,756	\$1,461,726
Total	\$1,361,797	\$32,286,993
58 Ohio		
Excise Tax Reduction	\$204,462	\$3,512,400
Supplemental Tuition Support		\$345,335
City and Town Police and Fire Pensions		\$0
Build Indiana Fund Local Projects		\$325,067
Local Road and Street Account Distribution		\$54,612
Indiana Technology Fund	\$10,940	\$404,036
Total	\$215,402	\$4,641,450
59 Orange		
Excise Tax Reduction	\$596,372	\$10,417,656
Supplemental Tuition Support	<i>4070,012</i>	\$1,105,941
City and Town Police and Fire Pensions		\$0
Build Indiana Fund Local Projects		\$1,075,568
Local Road and Street Account Distribution		\$173,183
		<i>4173,103</i>
Indiana Technology Fund	\$17,246	\$1,000,322

County Name	Fiscal Year 2013	Cumulative Total Fiscal Years 1989 - 2013
<u>60</u> <u>Owen</u>	\$506 706	¢10 700 007
Excise Tax Reduction	\$596,786	\$10,799,807
Supplemental Tuition Support		\$1,012,737
City and Town Police and Fire Pensions		\$0
Build Indiana Fund Local Projects		\$1,138,709
Local Road and Street Account Distribution		\$186,703
Indiana Technology Fund	\$6,830	\$858,189
Total	\$603,616	\$13,996,145
<u>61 Parke</u>		
Excise Tax Reduction	\$501,801	\$9,207,121
Supplemental Tuition Support		\$823,801
City and Town Police and Fire Pensions		\$0 \$0
Build Indiana Fund Local Projects		\$895,100
Local Road and Street Account Distribution		\$147,344
Indiana Technology Fund	\$11,310	\$789,320
Total	\$513,111	\$11,862,686
10(4)	\$515,111	\$11,802,080
62 Perry		
Excise Tax Reduction	\$538,583	\$9,949,269
Supplemental Tuition Support		\$1,181,805
City and Town Police and Fire Pensions	\$15,182	\$218,192
Build Indiana Fund Local Projects		\$3,009,321
Local Road and Street Account Distribution		\$172,988
Indiana Technology Fund	\$17,910	\$996,045
Total	\$571,675	\$15,527,620
63 Pike		
Excise Tax Reduction	\$435,537	\$7,322,461
Supplemental Tuition Support	\$ 100,00T	\$505,836
City and Town Police and Fire Pensions	\$1,248	\$29,592
Build Indiana Fund Local Projects	ψ1,246	\$1,446,943
Local Road and Street Account Distribution		
	\$14,250	\$122,469
Indiana Technology Fund Totol		\$398,501
Total	\$451,035	\$9,825,802
<u>64 Porter</u>		
Excise Tax Reduction	\$7,731,783	\$117,348,608
Supplemental Tuition Support		\$7,357,227
City and Town Police and Fire Pensions	\$363,253	\$4,773,881
Build Indiana Fund Local Projects		\$14,525,888
Local Road and Street Account Distribution		\$1,461,558
Indiana Technology Fund	\$91,024	\$4,002,448
Total	\$8,186,060	\$149,469,611
	\$2,223,000	+,,511

County Name	Fiscal Year 2013	Cumulative Total Fiscal Years 1989 - 2013
65 Posey		
Excise Tax Reduction	\$1,201,308	\$18,889,740
Supplemental Tuition Support		\$1,078,029
City and Town Police and Fire Pensions	\$29,549	\$469,308
Build Indiana Fund Local Projects		\$3,836,183
Local Road and Street Account Distribution		\$255,932
Indiana Technology Fund	\$28,080	\$1,076,027
Total	\$1,258,937	\$25,605,219
<u>66 Pulaski</u>		
Excise Tax Reduction	\$482,376	\$8,267,488
Supplemental Tuition Support		\$728,182
City and Town Police and Fire Pensions		\$0
Build Indiana Fund Local Projects		\$765,154
Local Road and Street Account Distribution		\$131,620
Indiana Technology Fund	\$8,866	\$645,209
Total	\$491,241	\$10,537,653
67 Putnam		
Excise Tax Reduction	\$1,154,100	\$20,543,441
Supplemental Tuition Support		\$1,906,393
City and Town Police and Fire Pensions	\$32,386	\$526,148
Build Indiana Fund Local Projects		\$1,008,802
Local Road and Street Account Distribution		\$301,888
Indiana Technology Fund	\$34,069	\$1,365,916
Total	\$1,220,555	\$25,652,588
68 Randolph		
Excise Tax Reduction	\$756,358	\$13,810,434
Supplemental Tuition Support		\$1,668,326
City and Town Police and Fire Pensions	\$16,349	\$1,810,726
Build Indiana Fund Local Projects		\$2,661,659
Local Road and Street Account Distribution		\$284,140
Indiana Technology Fund	\$21,781	\$1,145,255
Total	\$794,488	\$21,380,539
69 <u>Ripley</u>		
Excise Tax Reduction	\$948,852	\$16,437,272
Excise Tax Reduction Supplemental Tuition Support	\$ 7 40,0 <i>32</i>	\$1,578,663
City and Town Police and Fire Pensions	\$9,069	\$1,378,003
Build Indiana Fund Local Projects	\$2,009	\$119,537 \$1,844,623
Local Road and Street Account Distribution		
	¢10.000	\$271,557 \$1,320,882
Indiana Technology Fund Totol	\$18,928 \$976,849	\$1,339,882
Total	\$970,849	\$21,591,534

County Name	Fiscal Year 2013	Cumulative Total Fiscal Years 1989 - 2013
<u>70</u> <u>Rush</u>		
Excise Tax Reduction	\$580,610	\$10,394,607
Supplemental Tuition Support		\$875,492
City and Town Police and Fire Pensions	\$37,451	\$725,845
Build Indiana Fund Local Projects		\$2,178,572
Local Road and Street Account Distribution		\$176,896
Indiana Technology Fund	\$7,428	\$439,395
Total	\$625,489	\$14,790,807
71 St Joseph		
Excise Tax Reduction	\$8,192,472	\$152,466,403
Supplemental Tuition Support		\$11,357,557
City and Town Police and Fire Pensions	\$1,992,787	\$30,334,410
Job Creation and Economic Development		\$1,802,848
Build Indiana Fund Local Projects		\$17,129,849
Local Road and Street Account Distribution		\$2,752,812
Indiana Technology Fund	\$59,196	\$3,674,552
Total	\$10,244,456	\$219,518,431
72 <u>Scott</u>		
Excise Tax Reduction	\$592,616	\$11,332,966
Supplemental Tuition Support	4372,010	\$1,391,995
City and Town Police and Fire Pensions	\$15,058	\$537,679
Build Indiana Fund Local Projects	\$15,050	\$1,609,145
Local Road and Street Account Distribution		\$224,154
Indiana Technology Fund	\$10,504	\$1,177,775
Total	\$618,177	\$16,273,715
73 Shelby		
Excise Tax Reduction	\$1,504,256	\$27,273,389
Supplemental Tuition Support	\$1,504,250	\$2,330,442
City and Town Police and Fire Pensions	\$98,628	\$2,131,017
	\$98,028	
Build Indiana Fund Local Projects		\$2,393,104
Local Road and Street Account Distribution	¢20,222	\$437,052
Indiana Technology Fund	\$29,232	\$1,454,435
Total	\$1,632,116	\$36,019,439
74 Spencer		
Excise Tax Reduction	\$803,285	\$13,291,346
Supplemental Tuition Support		\$976,669
City and Town Police and Fire Pensions		\$0
Build Indiana Fund Local Projects		\$1,101,606
Local Road and Street Account Distribution		\$191,145
Indiana Technology Fund	\$22,412	\$2,741,622
Total	\$825,696	\$18,302,388

County Name	Fiscal Year 2013	Cumulative Total Fiscal Years 1989 - 2013
75 Starke		
Excise Tax Reduction	\$725,426	\$12,761,136
Supplemental Tuition Support	, .	\$1,470,095
City and Town Police and Fire Pensions	\$7,714	\$107,925
Build Indiana Fund Local Projects		\$906,622
Local Road and Street Account Distribution		\$229,963
Indiana Technology Fund	\$17,841	\$1,274,617
Total	\$750,981	\$16,750,358
76 Steuben		
Excise Tax Reduction	\$1,143,029	\$20,436,938
Supplemental Tuition Support		\$1,783,827
City and Town Police and Fire Pensions	\$32,114	\$399,956
Build Indiana Fund Local Projects		\$2,130,945
Local Road and Street Account Distribution		\$324,721
Indiana Technology Fund	\$22,855	\$1,009,547
Total	\$1,197,998	\$26,085,934
77 Sullivan		
Excise Tax Reduction	\$773,398	\$12,037,751
Supplemental Tuition Support		\$1,007,727
City and Town Police and Fire Pensions	\$18,871	\$549,544
Build Indiana Fund Local Projects		\$4,511,937
Local Road and Street Account Distribution		\$188,783
Indiana Technology Fund	\$8,178	\$648,936
Total	\$800,447	\$18,944,679
78 Switzerland		
Excise Tax Reduction	\$265,362	\$4,734,510
Supplemental Tuition Support		\$507,129
City and Town Police and Fire Pensions		\$0
Build Indiana Fund Local Projects		\$657,500
Local Road and Street Account Distribution		\$71,077
Indiana Technology Fund	\$5,791	\$564,903
Total	\$271,153	\$6,535,118
79 Tippecanoe		
Excise Tax Reduction	\$6,346,134	\$91,905,236
Supplemental Tuition Support		\$4,744,209
City and Town Police and Fire Pensions	\$720,711	\$10,976,871
Build Indiana Fund Local Projects		\$6,730,858
Local Road and Street Account Distribution		\$1,259,151
Indiana Technology Fund	\$5,916	\$2,131,147
Wabash River Heritage		\$393,732
Total	\$7,072,761	\$118,141,204

County Name	Fiscal Year 2013	Cumulative Total Fiscal Years 1989 - 2013
80 Tipton		
Excise Tax Reduction	\$739,407	\$13,456,984
Supplemental Tuition Support	<i><i><i></i></i></i>	\$942,435
City and Town Police and Fire Pensions	\$28,871	\$540,411
Build Indiana Fund Local Projects		\$826,990
Local Road and Street Account Distribution		\$178,910
Indiana Technology Fund	\$15,073	\$734,198
Total	\$783,350	\$16,679,929
81 <u>Union</u>		
Excise Tax Reduction	\$212,622	\$4,006,442
Supplemental Tuition Support		\$476,805
City and Town Police and Fire Pensions		\$0
Build Indiana Fund Local Projects		\$634,969
Local Road and Street Account Distribution		\$71,595
Indiana Technology Fund	\$7,832	\$424,063
Total	\$220,454	\$5,613,874
82 Vanderburgh		
Excise Tax Reduction	\$6,591,419	\$111,089,892
Supplemental Tuition Support		\$6,736,476
City and Town Police and Fire Pensions	\$1,604,944	\$24,889,335
Build Indiana Fund Local Projects		\$14,149,632
Local Road and Street Account Distribution		\$1,753,660
Indiana Technology Fund	\$44,210	\$2,880,862
Total	\$8,240,573	\$161,499,857
83 Vermillion		
Excise Tax Reduction	\$578,012	\$10,059,056
Supplemental Tuition Support		\$821,648
City and Town Police and Fire Pensions	\$12,617	\$286,391
Build Indiana Fund Local Projects		\$2,358,659
Local Road and Street Account Distribution	¢10,400	\$172,774
Indiana Technology Fund	\$18,488	\$790,615
Total	\$609,117	\$14,489,143
<u>84</u> <u>Vigo</u>		
Excise Tax Reduction	\$3,243,187	\$56,834,869
Supplemental Tuition Support		\$5,189,654
City and Town Police and Fire Pensions	\$616,213	\$9,963,675
Build Indiana Fund Local Projects		\$6,502,648
Local Road and Street Account Distribution		\$1,037,591
Indiana Technology Fund	\$12,010	\$1,985,841
Wabash River Heritage	\$2 071 /10	\$326,999
Total	\$3,871,410	\$81,841,277

County Name	Fiscal Year 2013	Cumulative Total Fiscal Years 1989 - 2013
85 Wabash		1,0, 2010
Excise Tax Reduction	\$1,061,642	\$19,628,474
Supplemental Tuition Support	+ - , - , - ,	\$2,093,298
City and Town Police and Fire Pensions	\$155,049	\$2,511,429
Build Indiana Fund Local Projects	+,	\$1,062,538
Local Road and Street Account Distribution		\$352,648
Indiana Technology Fund	\$18,517	\$1,206,972
Wabash River Heritage	<i>410,011</i>	\$209,485
Total	\$1,235,209	\$27,064,844
86 Warren		
Excise Tax Reduction	\$375,107	\$5,783,610
Supplemental Tuition Support	\$575,107	\$393,816
City and Town Police and Fire Pensions		\$0/5,810 \$0
Build Indiana Fund Local Projects		\$0 \$1,094,839
Local Road and Street Account Distribution		\$1,094,839
	\$6.264	\$334,857
Indiana Technology Fund Wahash Biyar Haritaga	\$6,264	\$334,837 \$250,006
Wabash River Heritage	\$291.271	
Total	\$381,371	\$7,941,875
87 Warrick		
Excise Tax Reduction	\$2,760,613	\$40,874,829
Supplemental Tuition Support		\$2,332,781
City and Town Police and Fire Pensions	\$32,900	\$540,312
Build Indiana Fund Local Projects		\$2,456,742
Local Road and Street Account Distribution		\$506,942
Indiana Technology Fund	\$26,752	\$1,463,821
Total	\$2,820,265	\$48,175,427
88 Washington		
Excise Tax Reduction	\$782,489	\$14,036,860
Supplemental Tuition Support		\$1,495,951
City and Town Police and Fire Pensions	\$24,447.94	\$389,604
Build Indiana Fund Local Projects		\$1,442,079
Local Road and Street Account Distribution		\$244,659
Indiana Technology Fund	\$14,183	\$1,105,315
Total	\$821,120	\$18,714,467
89 Wayne		
Excise Tax Reduction	\$1,815,101	\$34,749,682
Supplemental Tuition Support	\$1,010,101	\$4,069,959
City and Town Police and Fire Pensions	\$451,795	\$8,674,980
Build Indiana Fund Local Projects	ψτ51,775	\$9,665,453
Local Road and Street Account Distribution		\$749,923
Indiana Technology Fund	\$27,908	\$2,346,514
Total	\$2,294,804	\$60,256,511
1 (141	\$2,234,804	φ00,230,311

County Name	Fiscal Year 2013	Cumulative Total Fiscal Years 1989 - 2013
90 Wells		
Excise Tax Reduction	\$880,231	\$15,959,771
Supplemental Tuition Support		\$1,605,390
City and Town Police and Fire Pensions	\$33,419	\$450,828
Build Indiana Fund Local Projects		\$2,716,190
Local Road and Street Account Distribution		\$279,153
Indiana Technology Fund	\$34,743	\$922,196
Wabash River Heritage		\$97,719
Total	\$948,393	\$22,031,246
91 White		
Excise Tax Reduction	\$940,187	\$15,999,337
Supplemental Tuition Support		\$1,520,307
City and Town Police and Fire Pensions	\$18,900	\$489,121
Build Indiana Fund Local Projects		\$1,509,660
Local Road and Street Account Distribution		\$262,157
Indiana Technology Fund	\$24,865	\$1,247,488
Total	\$983,953	\$21,028,070
92 Whitley		
Excise Tax Reduction	\$1,177,554	\$20,287,576
Supplemental Tuition Support		\$2,298,835
City and Town Police and Fire Pensions	\$25,093	\$468,935
Build Indiana Fund Local Projects		\$4,062,612
Local Road and Street Account Distribution		\$304,925
Indiana Technology Fund	\$26,094	\$1,263,781
Total	\$1,228,740	\$28,686,663
State Subtotal - Distributions to Counties	\$268,607,681	\$5,377,853,656

	Fiscal Year 2013	Cumulative Total Fiscal Years 1989 - 2013
Distributions not allocated to specific counties		
Teachers' Retirement Fund Pre-1996 Account	\$30,000,000	\$647,600,963
Teachers' Retirement Fund 1996 Account		\$60,000,000
Build Indiana Fund Local Projects		\$2,435,100
Local Police and Fire not Specifically Allocated		\$43,606,413
Indiana Technology Fund	\$2,104,760	\$39,667,109
Higher Education Technology		\$29,000,000
21st Century Research and Technology Fund		\$50,699,998
Digital Television Conversion for Indiana PBS Stations		\$17,879,380
Little Calumet River Basin Commission		\$3,000,000
Indiana University Proton Therapy		\$10,000,000
Purdue University-Nanotechnology		\$5,000,000
Department of Natural Resources State Projects		\$1,163,781
Indiana Department of Transportation Projects		\$6,156,833
Stream Pollution Control Grants		\$22,800,000
Board of Finance Transfer to the General Fund		\$291,304,622
Property Tax Replacement Fund Transfer		\$375,000,000
1992-93 Biennium Appropriations to the Highway Construction Account		\$72,500,000
Excise Cut Replacement Account		\$2,317,171
Other State & Local Distributions		\$8,160,253
I-Light	\$1,471,833	\$6,415,499
IHETS	\$491,438	\$2,084,627
Gigapop	\$656,158	\$2,740,425
Education Alliance	\$1,090,452	\$2,971,300
Education Services	¢1,000,10 -	\$1,390,449
Degree Link	\$460,245	\$1,922,200
Workforce Centers	\$732,794	\$3,060,492
Midwest Higher Education	\$95,000	\$380,000
David Ford Fund	\$3,086,072	\$14,134,971
Airport Development	\$1,200,000	\$5,300,000
Lake Shafer	\$1,200,000	\$40,386
Total	41,388,752	1,728,731,971
Grand Total - Distributions	309,996,432	7,106,585,627

Table 3Distribution of Admissions Tax and Wagering TaxFiscal Year 2013and Cumulative: FY 1996 through FY 2013(in Dollars)

	Fiscal Year 2013	Cumulative Total Fiscal Years 1996-2013
Riverboat Admissions Tax		
Distribution to State/Local Units*	\$82,972,284	\$1,485,849,979
Riverboat Wagering Tax		
Distribution to Property Tax Replacement Fund	\$0	\$2,767,882,879
Distribution to Meet Admissions Tax Hold Harmless Guarantee	\$42,987,800	\$425,645,418
Distribution to State General Fund	\$365,326,033	\$1,683,967,103
Local Revenue Sharing **	\$33,000,000	\$363,000,000
Distribution to Lottery and Gaming Surplus Account	\$83,326,794	\$2,415,820,849
Distribution to Local Units	\$96,964,243	\$1,526,520,972
Indiana Economic Development Commission	\$87,967	\$266,872
Indiana Gaming Commission Administrative	\$865,571	\$43,540,279
Gambling at Racetracks		
Slot Machine Wagering Tax to State Property Tax Reduction Trust Fund	\$0	\$49,279,708
Slot Machine Wagering Tax to State General Fund	\$105,901,454	\$538,371,481
15% of AGR Share to General Fund	\$8,277,468	\$35,439,216
15% of AGR Share to Breed Funds***	\$23,991,309	\$120,427,910
County Wagering Fees	\$13,884,614	\$65,954,928
Supplemental Wagering Fees	\$2,218,233	\$19,575,004
Grand Total	859,803,770	11,541,542,600

* In FY 2013, \$365.3 million in wagering tax revenues were deposited in the State General Fund. In September 2011, \$40.7 million was transferred from the State General Fund to state and local units to address the admissions tax distribution shortfall for the previous fiscal year. In June 2013, \$83.3 million was transferred from the State General Fund to the Build Indiana Fund (BIF) to meet the statutory requirement.

** P.L. 224-2003 required the \$33.0 million set aside for local revenue sharing for FY 2003 to be deposited in the State General Fund. In FY 2004, and years thereafter, \$33.0 million was distributed to the local units in counties which do not have a riverboat casino.

*** Starting in FY 2011, this table also reports the current year and cumulative distribution to Breed Development Funds from slots operations at racetracks.

Table 4Distribution of Riverboat Admissions Tax to State and Local Units
Fiscal Year 2013
and Cumulative: FY 1996 through FY 2013

	Fiscal Year 2013*	Cumulative Total Fiscal Years 1996-2013*
Dearborn County	\$6,808,383	\$111,672,875
Dearborn County Convention and Visitors Bureau	\$680,832	\$11,167,187
East Chicago**	\$5,947,855	\$89,130,228
Evansville	\$2,045,385	\$35,818,109
Gary**	\$6,109,436	\$103,892,088
Hammond**	\$5,220,276	\$89,767,908
Harrison County	\$11,492,298	\$151,755,432
Harrison County Convention and Visitors Bureau	\$574,610	\$7,587,704
Indiana Horse Racing Commission***		\$291,683,628
Lake County**	\$17,277,567	\$282,790,231
Lake County Convention and Visitors Bureau	\$1,554,972	\$26,413,269
LaPorte County	\$3,833,953	\$58,570,488
LaPorte County Convention and Visitors Bureau	\$383,392	\$5,856,997
Lawrenceburg	\$6,808,383	\$111,672,875
Division of Mental Health and Addiction	\$4,047,486	\$63,834,433
Michigan City	\$3,833,953	\$58,570,488
North West Indiana Law Enforcement Training Center	\$172,770	\$1,865,498
Ohio County	\$2,468,239	\$44,740,257
Ohio County Convention and Visitors Bureau	\$246,822	\$4,473,985
Rising Sun	\$2,468,239	\$44,740,257
State Fair Commission	\$6,071,290	\$95,752,606
Switzerland County	\$4,591,100	\$57,760,810
Switzerland County Convention and Visitors Bureau	\$229,553	\$2,888,014
Vanderburgh County	\$2,045,385	\$35,818,109
Vanderburgh County Convention and Visitors Bureau	\$204,537	\$3,581,779
Orange County	\$855,210	\$5,964,233
Paoli	\$194,485	\$1,355,844
Orleans	\$194,485	\$1,355,844
French Lick	\$388,825	\$2,915,024
West Baden Springs	\$388,825	\$2,915,024
Orange County Development Commission		\$2,251,188
West Baden Hotel Preservation & Maintenance Fund		\$2,735,531
Indiana Economic Development Corporation	\$893,990	\$7,194,680
Historic Hotel Preservation Commission		\$229,216
State General Fund***	\$14,418,750	\$79,264,775
Grand Total	112,451,287	1,897,986,614

* The distributions include supplemental distributions from GF/PTRF to meet the fiscal year guaranteed level. The FY 2013 supplemental distribution of \$40.0 million made from the State General Fund in September 2012 is not included in this total.

** \$8.8 million shown to Lake county units for FY 2013 were reimbursed to the State General Fund for property tax

credits provided during tax years 2007 and 2008. In total, \$87.9 million has been reimbursed to the state between 2005 and 2013.

*** As required by HEA 1835-2007, in FY 2013 the Indiana Horse Racing Commission's share of \$16.8 million of admissions tax revenue was deposited in the State General Fund.

Table 5*Distribution of Riverboat Wagering Tax to Local UnitsFiscal Year 2013and Cumulative: FY 1996 through FY 2013

	Fiscal Year 2013	Cumulative Total Fiscal Years 1996-2013
East Chicago	\$13,549,653.62	\$204,948,676.42
Evansville	\$4,760,339.79	\$84,973,661.48
Gary	\$9,535,023.12	\$199,649,099.52
Hammond	\$13,749,023.33	\$219,635,938.95
Harrison County	\$11,767,667.21	\$163,167,984.52
Lawrenceburg	\$17,686,963.10	\$271,481,572.20
Michigan City	\$9,556,783.22	\$144,138,052.64
Rising Sun	\$3,682,323.51	\$105,817,235.91
Switzerland County	\$5,111,269.13	\$63,967,768.56
Orange County	\$1,583,413.23	\$10,881,942.91
Orange County Convention & Visitors Bureau	\$1,407,478.44	\$3,167,466.19
Orleans	\$879,674.02	\$5,687,528.39
Paoli	\$879,674.02	\$5,687,528.39
French Lick	\$1,407,478.44	\$9,744,437.22
West Baden Springs	\$1,407,478.44	\$9,744,437.22
Historic Hotel Preservation Commission		\$1,288,783.96
Orange County Development Commission	\$1,407,478.44	\$7,641,937.79
West Baden Hotel Preservation & Maintenance Fund	\$318,201.59	\$16,622,599.13
Grand Total	98,689,923	1,528,246,651

* This table represents the distribution of riverboat wagering tax revenues to local units. For casinos other than the Orange County casino, the first \$33.0 million is set aside for revenue sharing among counties that do not have a casino and the remaining funds are deposited in the State General Fund. An amount is transferred from the State General Fund to the Build Indiana Fund to meet the cap of \$250.0 million for each fiscal year. The Orange County casino distribution is illustrated in Figure 5.